




APPENDIX C - SETUP PHOTOS

Figure C.1 Setup, Right Side

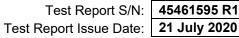
| Figure: 1 | | | | | | |
|---------------------------------------|--------------|---------------|---------|-----|---------------------|--|
| Setup Photo - Extremity Configuration | | | | | Separation Distance | |
| | | | | | to Phantom (mm) | |
| Plot | DUT Position | Accessory P/N | Phantom | DUT | Antenna | |
| В3 | Right | N/A | ELI | 0 | 0 | |



Normal View



Close-Up View




45461595 R1.0



Figure C.2 Setup, Tip

| Figure: 2 | | | | | | |
|----------------------------------|---------|------|-------|---------|---------------------|--|
| Setup Photo - BODY Configuration | | | | | Separation Distance | |
| Accessories Shown | | | | | to Phantom (mm) | |
| Antenna | Battery | Body | Audio | Antenna | DUT | |
| 0 | 0 | 0 | 0 | 0 | 0 | |
| DUT | | | _ | _ | | |

| 0 | | |
|---------|--|--|
| DUT | | |
| 0 | | |
| Phantom | | |
| SAM | | |
| | | |



Normal View



Close-Up

View