EXHIBIT D - TEST SETUP PHOTOGRAPHS


For Adapter

Project No.: RSZ201123002-EM


Conducted Emissions - Front View




Conducted Emissions - Side View




Radiated Emissions – Front View (Below 1 GHz)



Radiated Emissions – Rear View (Below 1 GHz)



Radiated Emissions – Front View (Above 1 GHz)



Radiated Emissions – Rear View (Above 1 GHz)



For POE

Conducted Emissions - Front View




Conducted Emissions - Side View



Radiated Emissions – Front View (Below 1 GHz)



Radiated Emissions – Rear View (Below 1 GHz)



Radiated Emissions – Front View (Above 1 GHz)



Radiated Emissions – Rear View (Above 1 GHz)

