# **EXHIBIT C - EUT INTERNAL PHOTOGRAPHS**

### For Model GXW4232:


## EUT – Cover off View



**EUT – Main Board Top View 1** 




EUT – Main Board Top View 2




EUT – Main Board Bottom View




EUT – RJ11 Port Board Top View



**EUT – RJ11 Port Board Bottom View** 



#### **EUT – LED Board Top View**







**EUT – LCD Screen View** 



#### EUT – Fan View




#### For Model GXW4224:







EUT – Main Board Top View 1




EUT – Main Board Top View 2




EUT – Main Board Bottom View



EUT – RJ11 Port Board Top View




**EUT – RJ11 Port Board Bottom View** 
















**EUT – LCD Screen Bottom View** 





