




Photograph No.1 Setup for spurious emission field strength measurements in the anechoic chamber below 30 MHz




Photograph No.2 Setup for carrier and spurious emission field strength measurements in the anechoic chamber in 30 – 1000 MHz range




Photograph No.3 Setup for spurious emission field strength measurements in the anechoic chamber in 1-18 GHz



Photograph No.4 Setup for spurious emission field strength measurements in the anechoic chamber in 18 – 25 GHz





Photograph No.5 Setup for occupied bandwidth measurements