

SETUP PHOTOGRAPHS
This document contains 4 photographs


Photograph No.1
Setup for spurious emission field strength measurements in the anechoic chamber below 30 MHz



Photograph No.2
Setup for carrier and spurious emission field strength measurements in the anechoic chamber in 30 – 1000 MHz range



Photograph No.3
Setup for spurious emission field strength measurements in the anechoic chamber above 1000 MHz range



Photograph No.4 Setup for OBW measurements

