

SETUP PHOTOGRAPHS	
This document contains 11 photogra	aphs

Photograph No.1
Setup for spurious emission field strength measurements in the anechoic chamber below 30 MHz




Photograph No.2
Setup for carrier and spurious emission field strength measurements in the anechoic chamber in 30 – 1000 MHz range



Photograph No.3
Setup for spurious emission field strength measurements in the anechoic chamber, EUT close view



Photograph No.4
Setup for spurious emission field strength measurements in the anechoic chamber above 1000 MHz



Photograph No.5
Setup for carrier field strength measurements at the OATS in 30-1000 MHz




Photograph No.6
Setup for carrier field strength measurements at the OATS above 1000 MHz



Photograph No.7
Setup for periodic requirements and occupied bandwidth measurements



Photograph No.8 Setup for occupied bandwidth measurements



Photograph No.9 Setup for frequency stability measurements



Photograph No.10 Setup for frequency stability measurements



Photograph No.11 Setup for frequency stability measurements

