
#### Infinea Tab M Lite Internal Photos




1. With removed top cover. Battery position. Contactless reader IC. Main PCB.




## 2. Contactless Reader antenna position.



### 3. Bottom view of main PCB



### 4. Bottom view of PCB2



# 5. Top view of PCB2

