Please read the instructions along with the selfie stick carefully before use, so that you can operate them correctly.

Congratulations on your purchase of the Selfie Stick! To get the most out of your Selfie Stick please read this manual as it will help you explain to proper usage.

### **SAFETY TIPS:**

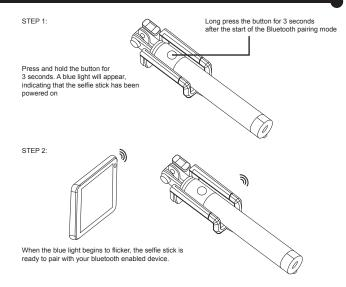
- · Use this only as intended.
- · To prevent fire or shock hazard, do not expose this unit to rain or moisture.
- · Do not submerge the unit in any liquid
- · Do not disassemble

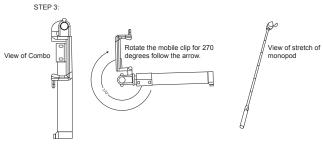
# **Battery Information:**

### Warning:

- · Batteries are to be replaced by an adult.
- · Non-rechargeable batteries are not to be recharged.
- Rechargeable batteries are to be removed from the toy before being charged
- Rechargeable batteries are only to be charged under adult supervision.
- For best performance only the recommended batteries or their equivalent are to be used.
- · Batteries must be inserted with correct polarity.
- · Do not mix new and used batteries.
- Do not mix different types of batteries.
- · Exhausted batteries are to be removed from the toy.
- The supply terminals are not to be short-circuited.
- · Do not immerse in water. Sponge clean only

### **Using Your Selfie Stick:**





Rotate the mobile clip for 270 degrees and then hold the two sides of the monopod to stretch slowly

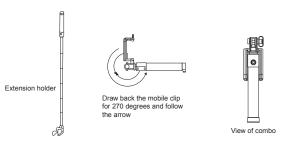
# **Using Your Selfie Stick (cont.):**

Put the mobile to the clip and open the camera function on mobile to take picture by pressing the camera hutton on monopod Mobile clip (The size of mobile from 55MM-90MM) Extension holder Remote holder

1. If you do not use the monopod to take a picture while the bluetooth of the devices connect successfully for 5-10 minutes, the monopod will turn to sleep mode and the light of camera button will also turn off. Just shortly press the camera button to restart the function.

If the distance between the mobile and monopod is over 10 m, the monopod will also change to sleep mode. Please keep the 2 devices within 10 m.

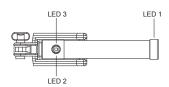




Rotate the mobile back and hold the bottom of the extension holder

press it with your thumb.

Make the other side of the holder up to the hard part then draw it back slowly



LED 1 Charge Indicator Whe unit is charging, LED 1 will be red color. It will be white wheen charge is complete

LED 2 Bluetooth Matching When the light is white and blinking, the unit is in bluetooth matching mode.

LED 3 Photograph Indication Light The light will be blue while taking photos.

NOTE:

Maximum bearing capacity at the joint between the intergrated camera assistant phone stand and the hardware rod is 5kg



# Go to TubeHeroesUniversity.com/products for a complete tutorial.

Also Visit www.tubeheroes.com

Need More Help?

Do Not Return Item to Store.

Call 1-800-370-1827 and speak to a customer service representative.

ITEM # 10109 - Selfie Stick





### **NOTES:**

#### FCC Warning:

Warning! Changes or modifications to this unit not expressly approved by the party responsible for compliance could void the user's authority to operate the equipment.

#### NOTE:

This equipment has been tested and found to comply with the limits for a Class B digital device, pursuant to Part 15 of the FCC rules.

These limits are designed to provide reasonable protection against harmful interference in a residential installation. This equipment generates, uses and can radiate radio frequency energy and, if not installed and used in accordance with the instructions, may cause harmful interference to radio communications.

However, there is no guarantee that interference will not occur in a particular installation. If this equipment does cause harmful interference to radio or television reception, which can be determined by turning the equipment off and on, the user is encouraged to try to correct the interference by one or more of the following measures:

- Reorient or relocate the receiving antenna.
- Increase the separation between the equipment and receiver.
- Connect the equipment into an outlet on a circuit different from that to which the receiver is connected.
- · Consult the dealer or an experience radio/TV technician for help.

#### IMPORTANT:

Please save this instruction sheet. It contains valuable product information.

#### FCC ID: YNIJAZWARES10109

This device complies with Part 15 of the FCC Rules. Operation is subject to the following two conditions: (1) this device may not cause harmful interference, and (2) this device must accept any interference received, including interference that may cause undesired operation.

The Bluetooth® word mark and logos are registered trademarks owned by Bluetooth SIG, Inc., and any use of such marks by Shenzhen Jinruihaitao Technology Co., Ltd. is under license. Other trademarks and trade names are those of their respective owners.

### **Limited Ninety (90) Day Warranty:**

#### WARRANTY COVERAGE

Jazwares, LLC.'s warranty obligation is limited to the terms set forth below.

#### WHO IS COVERED

Jazwares, LLC. warrants the product to the original purchaser or the person receiving the product as a gift against defects in material & workmanship as based on the date of the original purchase from an authorized dealer or retailer. The original sales receipt showing the product name & the purchase date from an authorized retailer is considered such proof.

### WHO IS COVERED

Jazwares, LLC. warranty covers new products if a mechanical defect arises & a valid claim is received within the Ninety (90) Day Warranty Period. At its option, Jazwares, LLC. will either (1) repair the product at no charge, using new or refurbished replacement parts, or (2) exchange the product with a product that is new or which has been manufactured from new, or serviceable used parts & is at least functionally equivalent or most comparable to the original product in Jazwares, LLC.'s inventory.

Jazwares, LLC. warrants replacement products or parts provided under this warranty against defects in materials & workmanship from the date of the replacement or repair for ninety (90) days or for the remaining portion of the original product's warranty, whichever provides longer coverage for you. When a product or part is exchanged, any replacement item becomes your property and the replaced item becomes Jazwares, LLC. property. If a refund is granted, your product becomes Jazwares, LLC. property.

Replacement product can only be sent if all warranty requirements are met. Failure to follow all requirements can result in delay.

### WHAT IS NOT COVERED - EXCLUSIONS & LIMITATIONS

The limited warranty applies only to the products manufactured by or for Jazwares, LLC. that can be identified by the trademark, trade name, or logo affixed to it. This limited warranty does not apply to any non Jazwares, LLC. hardware product or any software, even if packaged or sold with the product. Non Jazwares, LLC. manufacturers, suppliers, or publishers may provide a separate warranty for their own products packaged with the bundled product. Jazwares, LLC. is not liable for any damage to or loss of any programs, data or other information stored on any media contained within the product, or any non - Jazwares, LLC. product or part not covered by this warranty.

## **Limited Ninety (90) Day Warranty:**



This warranty does not apply

(a) to damage caused by accident, abuse, misuse,

misapplication, or non - Jazwares, LLC. product,

(b) to damage caused by service performed by anyone other than Jazwares, LLC.(c) to a product or a part that has been modified without the written permission of Jazwares, LLC.

### LIMITED WARRANTY DOES NOT COVER

- Shipping charges to return defective product to Jazwares, LLC.
- Product repair and/or part replacement because of improper installation, connections to improper voltage supply, abuse, neglect, accident, unauthorized repair or other cause not within the control of Jazwares, LLC.
- Damage or claims for products not being available for use, or for lost data or lost software.
- · Damage occurring to product during shipping.
- A product that requires modification or adaptation to enable it to operate in any country other then the country for which it was designed, manufactured approved and/or authorized, or repair of products damaged by these modifications.
- Product lost in shipment and no signature verification receipt can be provided.
- Failure to operate per Owner's Manual.

BEFORE RETURNING ANY PRODUCT, CONTACT JAZWARES, LLC. CUSTOMER SERVICE. Customer service is available 9-6 EST at 1-800-370-1827.

REPAIR OR REPLACEMENT AS PROVIDED UNDER THIS WARRANTY IS THE EXCLUSIVE REMEDY FOR THE CONSUMER. JAZWARES, LLC. SHALL NOT BE LIABLE FOR ANY INCIDENTAL OR CONSEQUENTIAL DAMAGES FOR BREACH OF ANY EXPRESS OR IMPLIED WARRANTY ON THIS PRODUCT. EXCEPT TO THE EXTENT PROHIBITED BY APPLICABLE LAW, ANY IMPLIED WARRANTY OF MERCHANTABILITY OR FITNESS FOR A PARTICULAR PURPOSE ON THIS PRODUCT IS LIMITED IN DURATION TO THE DURATION OF THIS WARRANTY.

Some states do not allow exclusions or limitation of incidental or consequential damages, or allow limitations on how long an implied warranty lasts, so the above limitations or exclusions may not apply to you

This warranty gives you specific legal rights. You may have other rights which vary from state to state. This warranty is only valid in the Unites States of America.

© Jazwares, LLC.



