




Radiated Emissions – 30 to 1000 MHz (front)



Radiated Emissions – 30 to 1000 MHz (rear)



Radiated Emissions – 1 to 6 GHz



Radiated Emissions - 6 to 10 GHz




X orientation



Y orientation



Z orientation



Conducted Test at Antenna port