Report No.: 14050049-FCC-E Issue Date: July 14, 2014 Page: 30 of 39 www.siemic.com.

Annex B.iii. Photograph 3: Test Setup Photo



Conducted Emissions Test Setup Front View-Adapter: RD1200500-C55-8MG



Conducted Emissions Test Setup Side View-Adapter: RD1200500-C55-8MG

Report No.: 14050049-FCC-E Issue Date: July 14, 2014 Page: 31 of 39 www.siemic.com.cn



Conducted Emissions Test Setup Front View-Adapter: PSAA06A-120




Conducted Emissions Test Setup Side View-Adapter: PSAA06A-120

Report No.: 14050049-FCC-E Issue Date: July 14, 2014 Page: 32 of 39 www.siemic.com.c



Radiated Emissions Test Setup Below 1GHz - -Adapter: RD1200500-C55-8MG




Radiated Emissions Test Setup Above 1GHz--Adapter: RD1200500-C55-8MG


SIEMIC, INC.

Title: EMC Test Report for Wireless router
Main Model: FIR302E
Serial Model: N/A
To: FCC Part 15 Subpart B Class B: 2013, ANSI C63.4:2009

Report No.: 14050049-FCC-E Issue Date: July 14, 2014 Page: 33 of 39



Radiated Emissions Test Setup Below 1GHz - -Adapter: PSAA06A-120



Radiated Emissions Test Setup Above 1GHz--Adapter: PSAA06A-120