


## FCC ID: YHLBLUC6L

## **Test Setup Photos**


1. Conducted emission main's port front view



2. Conducted emission main's port side view








3. Radiated emission (9KHz-30MHz)

4. Radiated emission (30MHz-1GHz)







5. Radiated emission (above 1GHz)

6. RF measurement Setup



(BLE, WIFI2.4G)