


page 1 of 9

ANNEX B INTERNAL PHOTOS




114368_EUT01: SiWiNet, top view, mounted on carrier board



page 2 of 9


ANNEX B INTERNAL PHOTOS



114368_EUT02: Carrier board, rear view




ANNEX B INTERNAL PHOTOS



114368_EUT03: SiWiNet, top view (shielding mounted)




ANNEX B INTERNAL PHOTOS



114368_EUT05: SiWiNet, top view (shielding removed)



ANNEX B INTERNAL PHOTOS



114368_EUT04: SiWiNet, bottom view



page 6 of 9

ANNEX B INTERNAL PHOTOS



114368_EUT08: Patch antenna, front view



page 7 of 9

ANNEX B INTERNAL PHOTOS



114368_EUT09: Patch antenna, rear view



page 8 of 9

ANNEX B INTERNAL PHOTOS



114368_EUT13: Monopole antenna, top view

Examiner: Manuel BASTERT Date of issue: 10 April 2012

Test Report No.: F114368E1 Order No.: F114368



page 9 of 9

ANNEX B INTERNAL PHOTOS



114368_EUT14: Monopole antenna, 3D view

Examiner: Manuel BASTERT Date of issue: 10 April 2012

Test Report No.: F114368E1 Order No.: F114368