


## PHOTOGRAPHS OF THE TEST CONFIGURATION

CONDUCTED EMISSION TEST (For BT)






Report No.: RF131227C13



# CONDUCTED EMISSION TEST (For WLAN)









### RADIATED EMISSION TEST

## MODE A & B

# (For Bluetooth EDR)






Report No.: RF131227C13




### RADIATED EMISSION TEST

### MODE A & B

## (For WLAN 2.4GHz & Bluetooth LE)









# (WWAN)

(PART 22 & 24)

## MODE A

### RADIATED EMISSION TEST








## MODE B

### **RADIATED EMISSION TEST**








## MODE A & B

### **ERP POWER TEST**







# MODE A & B

### **EIRP POWER TEST**

