

PHOTOGRAPHS OF THE TEST CONFIGURATION

CONDUCTED EMISSION TEST








(For WLAN 2.4GHz)

(Below 1GHz)








(For WLAN 2.4GHz)

(Above 1GHz)








(For Bluetooth) (Below 1GHz)







(For Bluetooth)
(Above 1GHz)







(For Bluetooth LE4.0) (Below 1GHz)







(For Bluetooth LE4.0) (Above 1GHz)









(WWAN)

(PART 22)


RADIATED EMISSION TEST







ERP POWER TEST









(PART 24)

RADIATED EMISSION TEST

(Main sample)
(GSM/EDGE/WCDMA)








(Main sample) (LTE)









RADIATED EMISSION TEST (2nd sample)







EIRP POWER TEST








(PART 27)

RADIATED EMISSION TEST


(Main sample) (LTE B4 / B7)








(Main sample) (LTE B17)








RADIATED EMISSION TEST (2nd sample)







ERP / EIRP POWER TEST

(Main sample) (LTE B4 / B7)








ERP / EIRP POWER TEST

(Main sample) (LTE B17)







ERP / EIRP POWER TEST (2nd sample)

