



## Appendix C. TEST SETUP PHOTOGRAPHS & EUT PHOTOGRAPHS Test Setup Photographs LEFT-CHECK TOUCH





Report No.: AGCW0E121202S1 Page 146 of 183





## Report No.: AGCW0E121202S1 Page 147 of 183



Body Front15mm



## Report No.: AGCW0E121202S1 Page 148 of 183





## DEPTH OF THE LIQUID IN THE PHANTOM-ZOOM IN

Note : The position used in the measurement were according to IEEE 1528-2003



Report No.: AGCW0E121202S1 Page 150 of 183










**RIGHT VIEW OF EUT** 






OPEN VIEW OF EUT-1


**OPEN VIEW OF EUT-2** 





**OPEN VIEW OF EUT-3** 

**INTERNAL VIEW OF EUT-1** 



Report No.: AGCW0E121202S1 Page 155 of 183

