

## InterLab Photo Report on

## **Test Setups**

Report Reference: MDE\_REDOX\_1403\_FCC\_Photo\_Setups

**Test Laboratory:** 7Layers AG Borsigstrasse 11 40880 Ratingen Germany



Note:

The following test results relate only to the devices specified in this document. This report shall not be reproduced in parts without the written approval of the test laboratory.

7 layers AG Borsigstrasse 11 40880 Ratingen, Germany Phone: +49 (0) 2102 749 0 Fax: +49 (0) 2102 749 350 www.7Layers.com Aufsichtsratsvorsitzender • Chairman of the Supervisory Board: Peter Mertel Vorstand • Board: Dr. H. Ansorge

Registergericht · registered in: Düsseldorf, HRB 44096 USt-IdNr · VAT No.: DE 203159652 TAX No. 147/5869/0385 *A Bureau Veritas Group Company* 






Photo 1: Test setup for radiated measurements (Enclosure, below 30 MHz, intentional radiator §15)






Photo 2: Test setup for radiated measurements (Enclosure, semi-anechoic chamber, 30 MHz to 1 GHz, intentional radiator §15)






Photo 3: Test setup for radiated measurements (Enclosure, fully-anechoic chamber, 1-18 (15) GHz intentional radiator §15





Photo 4: Test setup for radiated measurements (Enclosure, fully-anechoic chamber, 18-25 GHz, intentional radiator § 15.247)





**Photo 5:** Test setup for conducted measurements (computer peripheral setup, EUT supplied by USB-cable from computer, charging mode, unintentional radiator §15)





**Photo 6:** Test setup for radiated measurements (computer peripheral setup, EUT supplied by external DC power to enable USB data transfer to computer, unintentional radiator §15)