

# InterLab Photo Report – Test Setup Photos Bluetooth transceiver Bx4

Report Reference: MDE\_REDOX\_1201\_FCC\_Photo

This report contains the setup photos for the reports referenced be MDE\_REDOX\_1202\_FCCC (Part 15c) and MDE\_REDOX\_1202\_FCCf (Part 15b)

### **Test Laboratory:**

7 layers AG Borsigstrasse 11 40880 Ratingen Germany

email: info@7Layers.de



### Note

The following test results relate only to the devices specified in this document. This report shall not be reproduced in parts without the written approval of the testing laboratory.

InterLab® is a registered trademark of 7 layers AG



# 1 Photo Report

## 1.1 Photos of test setups




Photo 1: Test setup for radiated measurements (Enclosure, below 30 MHz)





**Photo 2:** Test setup for radiated measurements (Enclosure, 30 MHz to 1 GHz), intentional transmission







Photo 3: Test setup for radiated measurements (Enclosure, above 1 GHz)





**Photo 5:** Test setup for conducted measurements (AC Port (power line)), unintentional transmission, EUT + computer peripheral setup





**Photo 7:** Test setup for radiated measurements (Enclosure, 30 MHz to 1 GHz), unintentional transmission, EUT + computer peripheral setup