


## Appendix A. Test Photos

FCC ID: XZB-MAXR900-2 Page No. : 1 of 8





## 1. Photographs of Conducted Emissions Test Configuration



FRONT VIEW




**REAR VIEW** 

FCC ID: XZB-MAXR900-2 Page No. : 2 of 8







**SIDE VIEW** 

FCC ID: XZB-MAXR900-2 Page No. : 3 of 8





## 2. Photographs of Radiated Emissions Test Configuration

Test Configuration: 9kHz ~30MHz



**FRONT VIEW** 



**REAR VIEW** 

FCC ID: XZB-MAXR900-2 Page No. : 4 of 8






Test Configuration: 30MHz~1GHz

<Test mode: Mode 1>



FRONT VIEW



**REAR VIEW** 

FCC ID: XZB-MAXR900-2 Page No. : 5 of 8






<Test mode: Mode 2>



FRONT VIEW



**REAR VIEW** 


FCC ID: XZB-MAXR900-2 Page No. : 6 of 8






Test Configuration: Above 1GHz

<Test Mode: Mode 1>



FRONT VIEW



**REAR VIEW** 

FCC ID: XZB-MAXR900-2 Page No. : 7 of 8






<Test Mode: Mode 2>



FRONT VIEW



**REAR VIEW** 

FCC ID: XZB-MAXR900-2 Page No. : 8 of 8