


Appendix A. Test Photos

FCC ID: XZB-MAXR7102 Page No. : 1 of 7





1. Photographs of Conducted Emissions Test Configuration

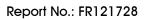


FRONT VIEW



REAR VIEW

FCC ID: XZB-MAXR7102 Page No. : 2 of 7






SIDE VIEW



SIDE VIEW



FCC ID: XZB-MAXR7102 Page No. : 3 of 7





2. Photographs of Radiated Emissions Test Configuration

Test Configuration: 9kHz ~30MHz




FRONT VIEW



REAR VIEW

FCC ID: XZB-MAXR7102 Page No. : 4 of 7






Test Configuration: 30MHz~1GHz




FRONT VIEW




REAR VIEW

FCC ID: XZB-MAXR7102 Page No. : 5 of 7









SIDE VIEW

FCC ID: XZB-MAXR7102 Page No. : 6 of 7





Test Configuration: Above 1GHz



FRONT VIEW



REAR VIEW

FCC ID: XZB-MAXR7102 Page No. : 7 of 7