

Add value. Inspire trust.

Report On

Specific Absorption Rate Testing of the Sepura SC2028

Covering FCC 47CFR 2.1093, RSS 102 Issue 5 and related documents.

FCC ID: XX6SC2028W IC ID: 8739A-SC2028

COMMERCIAL-IN-CONFIDENCE

Document 75947270 Report 6 Issue 2

June 2021



TÜV SÜD Product Service, Octagon House, Concorde Way, Segensworth North, Fareham, Hampshire, United Kingdom, PO15 5RL Tel: +44 (0) 1489 558100. Website: <u>www.tuv-sud.co.uk</u>

COMMERCIAL-IN-CONFIDENCE

REPORT ON

Specific Absorption Rate Testing of the Sepura SC2028

Document 75947270 Report 6 Issue 2

June 2021

PREPARED FOR

Sepura Limited 9000 Cambridge Research Park Beach Drive Waterbeach Cambridge Cambridgeshire CB25 9TL

PREPARED BY

APPROVED BY

Stephen Dodd Engineer (SAR and RF)

Jon Kenny Authorised Signatory

DATED

29 June 2021

COMMERCIAL-IN-CONFIDENCE



CONTENTS

Section		Page No
1	REPORT SUMMARY	3
1.1 1.2 1.3 1.4 1.5	Report Modification Record Introduction Brief Summary of Results Test Results Summary Power Measurements	5 6 7
2	TEST DETAILS	21
2.1 2.2 2.3 2.4 2.5 2.6 2.7 2.8 2.9 2.10	DASY5 Measurement System TETRA 806-824 MHz Head SAR Test Results TETRA 851-869 MHz Head SAR Test Results TETRA 806-824 MHz Front Of Face SAR Test Results TETRA 851-869 MHz Front Of Face SAR Test Results TETRA 806-824 MHz Body SAR Test Results TETRA 806-824 MHz Body SAR Test Results TETRA 851-869 MHz Body SAR Test Results WLAN 2450 MHz – 802.11B 20Mhz 1Mbps Body SAR Test Results WLAN 2450 MHz – 802.11B 20Mhz 1Mbps Head SAR Test Results WLAN 2450 MHz – 802.11B 20Mhz 1Mbps Front of Face SAR Test Results	27 30 33 34 35 38 41 44
3	TEST EQUIPMENT USED	
3.1 3.2 3.3 3.4 3.5	Test Equipment Used Test Software Dielectric Properties of Simulant Liquids Test Conditions Measurement Uncertainty	51 52 53
4	PHOTOGRAPHS	56
4.1 4.2	Test Positional Photographs Photographs of Equipment Under Test (EUT)	64
5	ACCREDITATION, DISCLAIMERS AND COPYRIGHT	66
4.3	Accreditation, Disclaimers and Copyright	67
	A Probe Calibration Reports B Dipole Calibration Reports	



SECTION 1

REPORT SUMMARY

Specific Absorption Rate Testing of the Sepura SC2028



1.1 REPORT MODIFICATION RECORD

Alterations and additions to this report will be issued to the holders of each copy in the form of a complete document.

Issue	Description of Change	Date of Issue
1	First Issue	06 January 2020
2	 Additional Testing of WIFI Transmitter. (Head and Front of Face – Plots 36-42) 	29 June 2021
	Removal of statement that WiFi will not be active during a call.Minor editorial changes.	



1.2 INTRODUCTION

The information contained in this report is intended to show verification of the Specific Absorption Rate Testing of the Sepura Ltd SC2028 to the requirements of KDB 447498 D01 v06 General RF Exposure Guidance.

Objective	To perform Specific Absorption Rate Testing to determine the Equipment Under Test's (EUT's) compliance with the requirements specified of KDB 447498 D01 v06 General RF Exposure Guidance, for the series of tests carried out.
Applicant	Sepura Limited
Manufacturer	Sepura Limited
Manufacturing Description	Portable TETRA Radio
Model Number	SC2028
Serial/IMEI Number(s)	1PR001909GM18RZ (WLAN conducted sample SC2124) 1PR001925GK640D (Radiated Sample Tetra and WLAN Body Testing) 1PR002032GKN6FT (Radiated Sample WLAN Head and Front of Face Testing)
Number of Samples Tested	3
Hardware Version	Production Unit
Software Version	200173007367
Battery Cell Manufacturer	Sepura Limited
Battery Model Number	300-01853 (1880mAh) 300-01852 (1160mAh)
Antenna Variant	300-00498 (1/4 Wave Antenna)
Order Number	PLC-PO014257-2
Date of Receipt of EUT	23 October 2019
Test Specification/Issue	KDB 447498 D01 v06 General RF Exposure Guidance
Start of Test	26 October 2019
Finish of Test	07 April 2021
Related Document(s)	FCC 47CFR 2.1093: 2015
	KDB 865664 – D01 v01r04
	KDB 865664 – D02 v01r02 KDB 648474 – D04 v01r03
	KDB 643646 – D04 v01r03
	KDB 248227 – D01 v02r02
	IEEE 1528-2013
	RSS 102 Issue 5
Name of Engineer(s)	Aasim Butt
	Stephen Dodd
	Michael Evans



1.3 BRIEF SUMMARY OF RESULTS

The measurements shown in this report were made in accordance with the procedures specified KDB 447498 D01 v06 General RF Exposure Guidance.

The maximum 1g volume averaged stand-alone SAR found during this Assessment:

Max 1g SAR (W/kg) Head	2.80 (Measured)	2.85 (Scaled)					
Max 1g SAR (W/kg) Body	1.95 (Measured)	2.09 (Scaled)					
Max 1g SAR (W/kg) Front of Face	0.59 (Measured)	0.64 (Scaled)					
The maximum 1g volume averaged SAR level measured for all the tests performed did not exceed the limits for							
Occupation /Controlled Exposure (W/kg) Partial Body of 8.0 W/kg							

The maximum 1g volume averaged stand-alone Reported SAR found during this Assessment for each supported mode:

RAT	Band	Test Configuration	Max Reported SAR (W/kg)			
TETRA	806-824 MHz	Head	2.85			
TETRA	851-869 MHz	Head	2.51			
TETRA	806-824 MHz	Front of Face	0.63			
TETRA	851-869 MHz	Front of Face	0.64			
TETRA	806-824 MHz	Body	1.90			
TETRA	851-869 MHz	Body	2.09			
Bluetooth	2450 MHz	Body	0.23*			
Bluetooth	2450 MHz	Head	0.23*			
Bluetooth	2450 MHz	Front of Face	0.05*			
WLAN	2450 MHz	Body	0.07			
WLAN	2450 MHz	Head	0.02			
WLAN	2450 MHz	Front of Face	0.01			
The maximum 1g volume averaged SAR level measured for all the tests performed (including simultaneous transmission analysis results) did not exceed the limits for Occupation /Controlled Exposure (W/kg) Partial Body of 8.0						

W/kg * - Estimated SAR (Low Power Exemption)

Simultaneous Transmission

Test Configuration	Max Reported Scaled SAR (W/kg)	Highest Simultaneous Transmission Scaled SAR (W/kg)	
Body	2.09	0.00	
Body	0.23*	2.32	
Body	2.09	0.46	
Body	0.07	2.16	
Head	2.85	2.00	
Head	0.23*	3.08	
Head	2.85	2.87	
Head	0.02	2.07	
Front of Face	0.64	0.60	
Front of Face	0.05*	0.69	
Front of Face	0.64	0.65	
Front of Face	0.01	0.65	
	Body Body Body Body Head Head Head Head Front of Face Front of Face Front of Face	Body 2.09 Body 0.23* Body 2.09 Body 0.23* Body 0.07 Head 2.85 Head 0.23* Head 0.23* Front of Face 0.64 Front of Face 0.64 Front of Face 0.64	

transmission analysis results) did not exceed the limits for Occupation /Controlled Exposure (W/kg) Partial Body of 8.0 W/kg

* - Estimated SAR (Low Power Exemption)



1.4 TEST RESULTS SUMMARY

1.4.1 System Performance / Validation Check Results

Prior to formal testing being performed a System Check was performed in accordance with KDB 865664 and the results were compared against published data in Standard IEEE 1528-2013. The following results were obtained: -

System performance / Validation results

Date	Frequency	Fluid Type	Measured Max 1g SAR (W/kg) *	Max 1g SAR (W/kg) Target	Percentage Drift on Reference
27/10/2019	850 MHz	HBBL	9.99	9.56	4.50
27/10/2019	850 MHz	HBBL	9.79	9.56	2.41
28/10/2019	850 MHz	MBBL	9.95	9.71	2.47
03/11/2019	850 MHz	MBBL	9.87	9.71	1.65
05/11/2019	2450 MHz	MBBL	50.96	51.20	-0.47
06/11/2019	850 MHz	HBBL	9.51	9.56	-0.52
06/11/2019	2450 MHz	MBBL	52.55	51.20	2.64
28/11/2019	850 MHz	HBBL	9.79	9.56	2.41
06/04/2021	2450 MHz	HBBL	54.14	52.40	3.32
07/04/2021	2450 MHz	HBBL	54.14	52.40	3.32

*Normalised to a forward power of 1W



1.4.2 Results Summary Tables

TETRA 806-824MHz - 1880mAh Battery -Head Specific Absorbtion Rate (Maximum SAR) 1g Results

Test Position	Channel	Frequency (MHz)	Measured Average Power (dBm)	Tune Up (dBm)	Measured 1g SAR (W/kg)	Scaled 1g SAR (W/kg)	Scan Figure Number
Left Cheek	Mid	815	34.42	34.50	1.91	1.95	Figure 5
Left Tilt	Mid	815	34.42	34.50	2.80	2.85	Figure 6
Right Cheek	Mid	815	34.42	34.50	1.70	1.73	Figure 7
Right Tilt	Mid	815	34.42	34.50	2.28	2.32	Figure 8

Limit for Occupation (Controlled Exposure) 8.0 W/kg (1g)

KDB 643646 D01 - Testing of other required channels was not necessary as the SAR was \leq 3.5 W/kg KDB 643646 D01 Appendix A1 - Highest capacity battery used as default – When SAR \leq 4.0 W/kg Test additional batteries using the antenna and channel configuration which resulted in the highest SAR

TETRA 806-824MHz - 1160mAh Battery -

Head Specific Absorbtion Rate (Maximum SAR) 1g Results

Test Position	Channel	Frequency (MHz)	Measured Average Power (dBm)	Tune Up (dBm)	Measured 1g SAR (W/kg)	Scaled 1g SAR (W/kg)	Scan Figure Number	
Left Tilt	Mid	815	34.42	34.50	2.69	2.74	Figure 9	
Limit for Occupation (Controlled Exposure) 8.0 W/kg (1g) KDB 643646 D01 - Testing of other required channels was not necessary as the SAR was \leq 3.5 W/kg KDB 643646 D01 Appendix A1 - Highest capacity battery used as default – When SAR \leq 4.0 W/kg Test additional								

batteries using the antenna and channel configuration which resulted in the highest SAR

This position was retested using the low capacity battery as it was the worst case configuration using the high capacity battery.

TETRA 851-869MHz - 1880mAh Battery -Head Specific Absorbtion Rate (Maximum SAR) 1g Results

Channel	Frequency (MHz)	Measured Average Power (dBm)	Tune Up (dBm)	Measured 1g SAR (W/kg)	Scaled 1g SAR (W/kg)	Scan Figure Number
Bottom	851	34.20	34.50	1.58	1.69	Figure 10
Bottom	851	34.20	34.50	2.34	2.51	Figure 11
Bottom	851	34.20	34.50	1.36	1.46	Figure 12
Bottom	851	34.20	34.50	1.80	1.93	Figure 13
	Bottom Bottom Bottom Bottom	Channel(MHz)Bottom851Bottom851Bottom851Bottom851	ChannelFrequency (MHz)Average Power (dBm)Bottom85134.20Bottom85134.20Bottom85134.20	ChannelFrequency (MHz)Average Power (dBm)Tune Up (dBm)Bottom85134.2034.50Bottom85134.2034.50Bottom85134.2034.50Bottom85134.2034.50	Channel Frequency (MHz) Average Power (dBm) Tune Up (dBm) Measured 1g SAR (W/kg) Bottom 851 34.20 34.50 1.58 Bottom 851 34.20 34.50 2.34 Bottom 851 34.20 34.50 1.36 Bottom 851 34.20 34.50 1.36 Bottom 851 34.20 34.50 1.80	Channel Frequency (MHz) Average Power (dBm) Tune Up (dBm) Measured 1g SAR (W/kg) Scaled 1g SAR (W/kg) Bottom 851 34.20 34.50 1.58 1.69 Bottom 851 34.20 34.50 2.34 2.51 Bottom 851 34.20 34.50 1.36 1.46 Bottom 851 34.20 34.50 1.80 1.93

Limit for Occupation (Controlled Exposure) 8.0 W/kg (1g)

KDB 643646 D01 - Testing of other required channels was not necessary as the SAR was \leq 3.5 W/kg KDB 643646 D01 Appendix A1 - Highest capacity battery used as default – When SAR \leq 4.0 W/kg Test additional batteries using the antenna and channel configuration which resulted in the highest SAR



TETRA 851-869MHz - 1160mAh Battery -Head Specific Absorbtion Rate (Maximum SAR) 1g Results

Test Position	Channel	Frequency (MHz)	Measured Average Power (dBm)	Tune Up (dBm)	Measured 1g SAR (W/kg)	Scaled 1g SAR (W/kg)	Scan Figure Number	
Left Tilt	Bottom	851	34.20	34.50	2.23	2.39	Figure 14	
Limit for Occupation (Controlled Exposure) 8.0 W/kg (1g) KDB 643646 D01 - Testing of other required channels was not necessary as the SAR was ≤ 3.5 W/kg								

KDB 643646 D01 Appendix A1 - Highest capacity battery used as default – When SAR \leq 4.0 W/kg Test additional batteries using the antenna and channel configuration which resulted in the highest SAR This position was retested using the low capacity battery as it was the worst case configuration using the high capacity battery.

TETRA 806-824MHz - 1160mAh Battery -Front Of Face Specific Absorbtion Rate (Maximum SAR) 1g Results

Test Position	Channel	Frequency (MHz)	Measured Average Power (dBm)	Tune Up (dBm)	Measured 1g SAR (W/kg)	Scaled 1g SAR (W/kg)	Scan Figure Number	
25mm Front Face	Mid	815	34.42	34.50	0.62	0.63	Figure 15	
Limit for Occupation (Controlled Exposure) 8.0 W/kg (1g) KDB 643646 D01 - Testing of other required channels was not necessary as the SAR was ≤ 3.5 W/kg								

TETRA 806-824MHz - 1880mAh Battery -

Front Of Face Specific Absorbtion Rate (Maximum SAR) 1g Results

Test Position	Channel Number	Frequency (MHz)	Measured Average Power (dBm)	Tune Up (dBm)	Measured 1g SAR (W/kg)	Scaled 1g SAR (W/kg)	Scan Figure Number			
25mm Front Face	Mid	815	34.42	34.50	0.60	0.62	Figure 16			
Limit for Occupation (Controlled Exposure) 8.0 W/kg (1g)										
KDB 643646 D01 - Te	KDB 643646 D01 - Testing of other required channels was not necessary as the SAR was ≤ 3.5 W/kg									

TETRA 851-869MHz - 1160mAh Battery -

Front Of Face Specific Absorbtion Rate (Maximum SAR) 1g Results

Test Position	Channel	Frequency (MHz)	Measured Average Power (dBm)	Tune Up (dBm)	Measured 1g SAR (W/kg)	Scaled 1g SAR (W/kg)	Scan Figure Number
25mm Front Face	Bottom	851	34.20	34.50	0.59	0.64	Figure 17
Limit for Occupation (Controlled Exposure) 8.0 W/kg (1g) KDB 643646 D01 - Testing of other required channels was not necessary as the SAR was ≤ 3.5 W/kg							

TETRA 851-869MHz - 1880mAh Battery -Front Of Face Specific Absorbtion Rate (Maximum SAR) 1g Results

Test Position	Channel	Frequency (MHz)	Measured Average Power (dBm)	Tune Up (dBm)	Measured 1g SAR (W/kg)	Scaled 1g SAR (W/kg)	Scan Figure Number	
25mm Front Face	Bottom	851	34.20	34.50	0.59	0.63	Figure 18	
Limit for Occupation (Controlled Exposure) 8.0 W/kg (1g) KDB 643646 D01 - Testing of other required channels was not necessary as the SAR was ≤ 3.5 W/kg								



TETRA 806-824MHz - 1160mAh Battery - Nylon holster with belt clip (300-01387) Body Specific Absorbtion Rate (Maximum SAR) 1g Results

Test Position	Channel	Frequency (MHz)	Measured Average Power (dBm)	Tune Up (dBm)	Measured 1g SAR (W/kg)	Scaled 1g SAR (W/kg)	Scan Figure Number		
0mm Rear Face	Mid	815	34.42	34.50	1.87	1.90	Figure 19		
Limit for Occupation (Controlled E	xposure) 8.0 V	V/kg (1g)						
KDB 643646 D01 - Testing of other required channels was not necessary as the SAR was ≤ 3.5 W/kg									
KDB 643646 D01 - Testing of other required channels was not necessary as the SAR was \leq 3.5 W/kg KDB 643646 D01 Appendix A2 - Thinnest battery used as default – When SAR \leq 4.0 W/kg Test additional batteries using the antenna and channel configuration which resulted in the highest SAR									

TETRA 806-824MHz - 1160mAh Battery - Light weight leather case (300-01385) Body Specific Absorbtion Rate (Maximum SAR) 1g Results

Test Position	Channel	Frequency (MHz)	Measured Average Power (dBm)	Tune Up (dBm)	Measured 1g SAR (W/kg)	Scaled 1g SAR (W/kg)	Scan Figure Number	
0mm Rear Face	Mid	815	34.42	34.50	1.13	1.15	Figure 20	
Omm Rear FaceMid81534.4234.501.131.15Figure 20Limit for Occupation (Controlled Exposure) 8.0 W/kg (1g)KDB 643646 D01 - Testing of other required channels was not necessary as the SAR was ≤ 3.5 W/kgKDB 643646 D01 Appendix A2 - Thinnest battery used as default – When SAR ≤ 4.0 W/kg Test additional batteriesusing the antenna and channel configuration which resulted in the highest SAR								

TETRA 806-824MHz - 1160mAh Battery - Leather click fast holster (300-01386) Body Specific Absorbtion Rate (Maximum SAR) 1g Results

Test Position	Channel Number	Frequency (MHz)	Measured Average Power (dBm)	Tune Up (dBm)	Measured 1g SAR (W/kg)	Scaled 1g SAR (W/kg)	Scan Figure Number	
0mm Rear Face	Mid	815	34.42	34.50	0.99	1.01	Figure 21	
Limit for Occupation (0	Controlled E	xposure) 8.0 V	V/kg (1g)					
KDB 643646 D01 - Te	KDB 643646 D01 - Testing of other required channels was not necessary as the SAR was ≤ 3.5 W/kg							
KDB 643646 D01 - Lesting of other required channels was not necessary as the SAR was \leq 3.5 W/kg KDB 643646 D01 Appendix A2 - Thinnest battery used as default – When SAR \leq 4.0 W/kg Test additional batteries using the antenna and channel configuration which resulted in the highest SAR								

TETRA 806-824MHz - 1160mAh Battery - Large belt clip Body Specific Absorbtion Rate (Maximum SAR) 1g Results

Test Position	Channel Number	Frequency (MHz)	Measured Average Power (dBm)	Tune Up (dBm)	Measured 1g SAR (W/kg)	Scaled 1g SAR (W/kg)	Scan Figure Number	
0mm Rear Face	Mid	815	34.42	34.50	1.04	1.06	Figure 22	
Limit for Occupation (Controlled Exposure) 8.0 W/kg (1g) KDB 643646 D01 - Testing of other required channels was not necessary as the SAR was \leq 3.5 W/kg KDB 643646 D01 Appendix A2 - Thinnest battery used as default – When SAR \leq 4.0 W/kg Test additional batteries using the antenna and channel configuration which resulted in the highest SAR								



TETRA 806-824MHz - 1160mAh Battery -Nylon holster with belt clip (300-01387) and Remote Speaker Microphone (300-00389)

Body Specific Absorbtion Rate (Maximum SAR) 1g Results

Test Position	Channel	Frequency (MHz)	Measured Average Power (dBm)	Tune Up (dBm)	Measured 1g SAR (W/kg)	Scaled 1g SAR (W/kg)	Scan Figure Number	
0mm Rear Face	Mid	815	34.42	34.50	1.79	1.82	Figure 23	
Limit for Occupation (0	Controlled E	kposure) 8.0 V	V/kg (1g)					
KDB 643646 D01 - Te	sting of othe	r required cha	nnels was not	necessary a	as the SAR was	≤ 3.5 W/kg		
KDB 643646 D01 Appendix A2 - Thinnest battery used as default – When SAR ≤ 4.0 W/kg Test additional batteries								
using the antenna and	channel co	nfiguration whi	ch resulted in	the highest	SAR			

Worst body worn accesory configuration was retested with RSM attached

TETRA 806-824MHz - 1880mAh Battery -Nylon holster with belt clip (300-01387) Body Specific Absorbtion Rate (Maximum SAR) 1g Results

Test Position	Channel	Frequency (MHz)	Measured Average Power (dBm)	Tune Up (dBm)	Measured 1g SAR (W/kg)	Scaled 1g SAR (W/kg)	Scan Figure Number	
0mm Rear Face	Mid	815	34.42	34.50	1.75	1.78	Figure 24	
Limit for Occupation (Controlled Exposure) 8.0 W/kg (1g) KDB 643646 D01 - Testing of other required channels was not necessary as the SAR was \leq 3.5 W/kg KDB 643646 D01 Appendix A2 - Thinnest battery used as default – When SAR \leq 4.0 W/kg Test additional batteries using the antenna and channel configuration which resulted in the highest SAR								

TETRA 851-869MHz - 1160mAh Battery -Nylon holster with belt clip (300-01387) Body Specific Absorbtion Rate (Maximum SAR) 1g Results

Test Position	Channel	Frequency (MHz)	Measured Average Power (dBm)	Tune Up (dBm)	Measured 1g SAR (W/kg)	Scaled 1g SAR (W/kg)	Scan Figure Number		
0mm Rear Face	Bottom	851	34.20	34.50	1.92	2.06	Figure 25		
Umm Rear FaceBottom85134.2034.501.922.06Figure 25Limit for Occupation (Controlled Exposure) 8.0 W/kg (1g)KDB 643646 D01 - Testing of other required channels was not necessary as the SAR was ≤ 3.5 W/kgKDB 643646 D01 Appendix A2 - Thinnest battery used as default – When SAR ≤ 4.0 W/kg Test additional batteriesusing the antenna and channel configuration which resulted in the highest SAR									

TETRA 851-869MHz - 1160mAh Battery - Light weight leather case (300-01385) Body Specific Absorbtion Rate (Maximum SAR) 1g Results

Test Position	Channel	Frequency (MHz)	Measured Average Power (dBm)	Tune Up (dBm)	Measured 1g SAR (W/kg)	Scaled 1g SAR (W/kg)	Scan Figure Number	
0mm Rear Face	Bottom	851	34.20	34.50	1.31	1.40	Figure 26	
Limit for Occupation (Controlled Exposure) 8.0 W/kg (1g) KDB 643646 D01 - Testing of other required channels was not necessary as the SAR was \leq 3.5 W/kg KDB 643646 D01 Appendix A2 - Thinnest battery used as default – When SAR \leq 4.0 W/kg Test additional batteries								

KDB 643646 D01 Appendix A2 - Thinnest battery used as default – When SAR ≤ 4.0 W/kg Test additional ba using the antenna and channel configuration which resulted in the highest SAR



TETRA 851-869MHz - 1160mAh Battery - Leather click fast holster (300-01386) Body Specific Absorbtion Rate (Maximum SAR) 1g Results

Test Position	Channel	Frequency (MHz)	Measured Average Power (dBm)	Tune Up (dBm)	Measured 1g SAR (W/kg)	Scaled 1g SAR (W/kg)	Scan Figure Number	
0mm Rear Face	Bottom	851	34.20	34.50	1.10	1.18	Figure 27	
Limit for Occupation (Controlled Exposure) 8.0 W/kg (1g) KDB 643646 D01 - Testing of other required channels was not necessary as the SAR was ≤ 3.5 W/kg								
KDB 643646 D01 - Testing of other required channels was not necessary as the SAR was \leq 3.5 W/kg KDB 643646 D01 Appendix A2 - Thinnest battery used as default – When SAR \leq 4.0 W/kg Test additional batteries using the antenna and channel configuration which resulted in the highest SAR								

TETRA 851-869MHz - 1160mAh Battery - Large belt clip Body Specific Absorbtion Rate (Maximum SAR) 1g Results

Test Position	Channel	Frequency (MHz)	Measured Average Power (dBm)	Tune Up (dBm)	Measured 1g SAR (W/kg)	Scaled 1g SAR (W/kg)	Scan Figure Number		
0mm Rear Face	Bottom	851	34.20	34.50	1.16	1.24	Figure 28		
Omm Rear Face Bottom 851 34.20 34.50 1.16 1.24 Figure 28 Limit for General Population (Uncontrolled Exposure) 1.6 W/kg (1g) Limit for Occupation (Controlled Exposure) 8.0 W/kg (1g) KDB 643646 D01 - Testing of other required channels was not necessary as the SAR was ≤ 3.5 W/kg KDB 643646 D01 Appendix A2 - Thinnest battery used as default – When SAR ≤ 4.0 W/kg Test additional batteries using the antenna and channel configuration which resulted in the highest SAR									

TETRA 851-869MHz - 1160mAh Battery - Nylon holster with belt clip (300-01387) and Remote Speaker Microphone (300-00389)

Body Specific Absorbtion Rate (Maximum SAR) 1g Results

Test Position	Channel	Frequency (MHz)	Measured Average Power (dBm)	Tune Up (dBm)	Measured 1g SAR (W/kg)	Scaled 1g SAR (W/kg)	Scan Figure Number		
0mm Rear Face	Bottom	851	34.42	34.50	1.95	2.09	Figure 29		
Omm Rear Face Bottom 851 34.42 34.50 1.95 2.09 Figure 29 Limit for Occupation (Controlled Exposure) 8.0 W/kg (1g) KDB 643646 D01 - Testing of other required channels was not necessary as the SAR was ≤ 3.5 W/kg KDB 643646 D01 Appendix A2 - Thinnest battery used as default – When SAR ≤ 4.0 W/kg Test additional batteries using the antenna and channel configuration which resulted in the highest SAR Worst body worn accesory configuration was retested with RSM attached SAR									

TETRA 851-869MHz - 1880mAh Battery - Nylon holster with belt clip (300-01387) Body Specific Absorbtion Rate (Maximum SAR) 1g Results

Test Position	Channel	Frequency (MHz)	Measured Average Power (dBm)	Tune Up (dBm)	Measured 1g SAR (W/kg)	Scaled 1g SAR (W/kg)	Scan Figure Number
0mm Rear Face	Bottom	851	34.20	34.50	1.90	2.04	Figure 30
Limit for Occupation (C	Controlled E	kposure) 8.0 V	V/kg (1g)				
KDB 643646 D01 - Te	sting of othe	r required cha	innels was not	necessary a	as the SAR was	≤ 3.5 W/kg	
KDB 643646 D01 Appendix A2 - Thinnest battery used as default – When SAR ≤ 4.0 W/kg Test additional batteries							
using the antenna and	channel co	nfiguration wh	ich resulted in	the highest	SAR		



WLAN 2450MHz - 802.11b 20 MHz 1Mbps - 1160mAh Battery, Nylon holster with belt clip (300-01387)

Body Specific Absorbtion Rate (Maximum SAR) 1g Results

Test Position	Channel	Frequency (MHz)	Measured Average Power (dBm)	Tune Up (dBm)	Measured 1g SAR (W/kg)	Scaled 1g SAR (W/kg)	Scan Figure Number		
0mm Rear Face	11	2462	15.62	16.50	0.05	0.07	Figure 31		
Limit for Occupation (Controlled Exposure) 8.0 W/kg (1g)									

KDB 643646 D01 - Testing of other required channels was not necessary as the SAR was ≤ 3.5 W/kg KDB 643646 D01 Appendix A2 - Thinnest battery used as default – When SAR ≤ 4.0 W/kg Test additional batteries using the antenna and channel configuration which resulted in the highest SAR KDB 248227 D01 v02 - Testing was not required for OFDM as per Section 5.2.2

WLAN 2450MHz - 802.11b 20 MHz 1Mbps - 1160mAh Battery - Light weight leather case (300-01385)

Body Specific Absorbtion Rate (Maximum SAR) 1g Results

Test Position	Channel	Frequency (MHz)	Measured Average Power (dBm)	Tune Up (dBm)	Measured 1g SAR (W/kg)	Scaled 1g SAR (W/kg)	Scan Figure Number		
0mm Rear Face	11	2462	15.62	16.50	0.02	0.02	Figure 32		
0mm Rear Face11246215.6216.500.020.02Figure 32Limit for Occupation (Controlled Exposure) 8.0 W/kg (1g)KDB 643646 D01 - Testing of other required channels was not necessary as the SAR was ≤ 3.5 W/kgKDB 248227 D01 v02 - Testing was not required for OFDM as per Section 5.2.2									

WLAN 2450MHz - 802.11b 20 MHz 1Mbps - 1160mAh Battery, Leather click fast holster (300-01386)

Body Specific Absorbtion Rate (Maximum SAR) 1g Results

Test Position	Channel	Frequency (MHz)	Measured Average Power (dBm)	Tune Up (dBm)	Measured 1g SAR (W/kg)	Scaled 1g SAR (W/kg)	Scan Figure Number
0mm Rear Face	11	2462	15.62	16.50	0.01	0.01	Figure 33
Limit for Occupation	(Controlled E	xposure) 8.0 V	V/kg (1g)				
KDB 643646 D01 - Testing of other required channels was not necessary as the SAR was ≤ 3.5 W/kg							
KDB 248227 D01 v0	2 - Testing wa	as not required	for OFDM as	per Section	5.2.2		

WLAN 2450MHz - 802.11b 20 MHz 1Mbps - 1160mAh Battery, Large belt clip (300-01589) Body Specific Absorbtion Rate (Maximum SAR) 1g Results

Test Position	Channel	Frequency (MHz)	Measured Average Power (dBm)	Tune Up (dBm)	Measured 1g SAR (W/kg)	Scaled 1g SAR (W/kg)	Scan Figure Number		
0mm Rear Face	11	2462	15.62	16.50	0.02	0.02	Figure 34		
Limit for Occupation (Controlled Exposure) 8.0 W/kg (1g) KDB 643646 D01 - Testing of other required channels was not necessary as the SAR was ≤ 3.5 W/kg KDB 248227 D01 v02 - Testing was not required for OFDM as per Section 5.2.2									



2450MHz - 802.11b 20 MHz 1Mbps - 1160mAh Battery - Nylon holster with belt clip (300-01387)

Body Specific Absorbtion Rate (Maximum SAR) 1g Results

Test Position	Channel	Frequency (MHz)	Measured Average Power (dBm)	Tune Up (dBm)	Measured 1g SAR (W/kg)	Scaled 1g SAR (W/kg)	Scan Figure Number
0mm Rear Face	11	2462	15.62	16.50	0.04	0.05	Figure 35
Limit for Occupation (Controlled E	xposure) 8.0 V	V/kg (1g)				
KDB 643646 D01 - Testing of other required channels was not necessary as the SAR was ≤ 3.5 W/kg							
KDB 248227 D01 v02	- Testing wa	as not required	for OFDM as	per Section	5.2.2		

WLAN 2450MHz - 802.11b 20 MHz 1Mbps - 1880mAh Battery Head Specific Absorbtion Rate (Maximum SAR) 1g Results

Test Position	Channel	Frequency (MHz)	Measured Average Power (dBm)	Tune Up (dBm)	Measured 1g SAR (W/kg)	Scaled 1g SAR (W/kg)	Scan Figure Number		
Left Cheek	11	2462	15.62	16.50	0.02	0.02	Figure 36		
Left Tilt	11	2462	15.62	16.50	0.01	0.02	Figure 37		
Right Cheek	11	2462	15.62	16.50	0.01	0.02	Figure 38		
Right Tilt	11	2462	15.62	16.50	0.01	0.01	Figure 39		
Limit for Occupation (Controlled Exposure) 8.0 W/kg (1g) KDB 643646 D01 - Testing of other required channels was not necessary as the SAR was ≤ 3.5 W/kg									

KDB 248227 D01 v02 - Testing was not required for OFDM as per Section 5.2.2

WLAN 2450MHz - 802.11b 20 MHz 1Mbps - 1160mAh Battery Head Specific Absorbtion Rate (Maximum SAR) 1g Results

Test Position	Channel	Frequency (MHz)	Measured Average Power (dBm)	Tune Up (dBm)	Measured 1g SAR (W/kg)	Scaled 1g SAR (W/kg)	Scan Figure Number		
Left Cheek	11	2462	15.62	16.50	0.02	0.02	Figure 40		
Limit for Occupation (Controlled Exposure) 8.0 W/kg (1g) KDB 643646 D01 - Testing of other required channels was not necessary as the SAR was ≤ 3.5 W/kg KDB 248227 D01 v02 - Testing was not required for OFDM as per Section 5.2.2									
This position was retested using the low capacity battery as it was the worst case configuration using the high capacity battery (Before rounding of results to 2 decimal places).									

WLAN 2450MHz - 802.11b 20 MHz 1Mbps - 1880mAh Battery Front of Face Specific Absorbtion Rate (Maximum SAR) 1g Results

Test Position	Channel	Frequency (MHz)	Measured Average Power (dBm)	Tune Up (dBm)	Measured 1g SAR (W/kg)	Scaled 1g SAR (W/kg)	Scan Figure Number		
25mm Front face	11	2462	15.62	16.50	<0.01	0.01	Figure 41		
Zomm Frontrace T1 Z462 15.62 16.50 <0.01 0.01 Figure 41 Limit for Occupation (Controlled Exposure) 8.0 W/kg (1g) KDB 643646 D01 - Testing of other required channels was not necessary as the SAR was ≤ 3.5 W/kg KDB 248227 D01 v02 - Testing was not required for OFDM as per Section 5.2.2 SAR was ≤ 3.5 W/kg									



WLAN 2450MHz - 802.11b 20 MHz 1Mbps - 1160mAh Battery Front of Face Specific Absorbtion Rate (Maximum SAR) 1g Results

Test Position	Channel	Frequency (MHz)	Measured Average Power (dBm)	Tune Up (dBm)	Measured 1g SAR (W/kg)	Scaled 1g SAR (W/kg)	Scan Figure Number		
25mm Front face	11	2462	15.62	16.50	<0.01	0.01	Figure 42		
Zomm FrontraceT1Z40215.0216.50<0.01Figure 42Limit for Occupation (Controlled Exposure) 8.0 W/kg (1g)KDB 643646 D01 - Testing of other required channels was not necessary as the SAR was ≤ 3.5 W/kgKDB 248227 D01 v02 - Testing was not required for OFDM as per Section 5.2.2									

1.4.3 Standalone SAR Estimation

When the standalone SAR test exclusion of section 4.3.1 is applied to an antenna that transmits simultaneously with other antennas, the standalone SAR must be estimated according to the following to determine simultaneous transmission SAR test exclusion. The estimated SAR is only used to determine simultaneous transmission SAR test exclusion; When SAR is estimated, it must be applied to determine the sum of 1-g SAR test exclusion. When SAR to peak location separation ratio test exclusion is applied, the highest reported SAR for simultaneous transmission can be an estimated standalone SAR if the estimated SAR is the highest among the simultaneously transmitting antennas (see KDB 690783).

(max. power of channel, including tune-up tolerance, mW)/(min. test separation distance, mm)]· $[\sqrt{f(GHz)/7.5]}$ W/kg for test separation distances \leq 50 mm;

where x = 7.5 for 1-g SAR, and x = 18.75 for 10-g SAR

when the minimum test separation distance is <5mm, a distance of 5mm is applied.

Test Configuration	Frequency (MHz)	Maximum Power (mW)	Distance (mm)	Estimated SAR (W/kg)
Body	2480	5.47	5	0.23
Head	2480	5.47	5	0.23
Front of face	2480	5.47	25	0.05

Bluetooth SAR Estimation



1.4.4 Standalone SAR Test Exclusion Considerations (KDB 447498 D01)

The 1g SAR Test exclusion thresholds for 100 MHz to 6 GHz *test separation distances* \leq 50 mm are determined by:

[(max power of channel, including tune-up tolerance, mW) / (min. test separation distance, mm)] [$\sqrt{f} (_{GHz})$] ≤ 3.0 , where

- f (GHz) is the RF channel transmit frequency in GHz.
- Power and distance are rounded to the nearest mW and mm before calculation.
- The result is rounded to one decimal place for comparison.
- When the maximum test separation distance is < 5 mm, a distance of 5 mm is applied.

RAT & Band	Frequency (MHz)	Power (dBm)	Power (mW)	Test Position	Distance (mm)	Threshold	Test Exclusion
Tetra 806-824 MHz	824	34.5	2818.40	Head	5	511.7	No
Tetra 851-869 MHz	824	34.5	2818.40	Body	5	511.7	No
Tetra 851-869 MHz	825	34.5	2818.40	Front of Face	25	102.3	No
Tetra 806-824 MHz	869	34.5	2818.40	Head	5	525.5	No
Tetra 851-869 MHz	869	34.5	2818.40	Body	5	525.5	No
Tetra 851-869 MHz	869	34.5	2818.40	Front of Face	25	105.1	No
Bluetooth 2450 MHz	2480	7.38	5.47	Head	5	1.7	Yes
Bluetooth 2450 MHz	2480	7.38	5.47	Body	5	1.7	Yes
Bluetooth 2450 MHz	2480	7.38	5.47	Front of Face	25	0.3	Yes
WLAN 2450 MHz	2462	16.5	44.67	Head	5	14.0	No
WLAN 2450 MHz	2462	16.5	44.67	Body	5	14.0	No
WLAN 2450 MHz	2462	16.5	44.67	Front of Face	25	2.9	Yes

1.4.5 Technical Description

The equipment under test (EUT) was a Sepura SC2028 A full technical description can be found in the manufacturer's documentation.

1.4.6 Test Configuration and Modes of Operation

The testing was performed with two battery variants (1160 mAh and 1880 mAh) which were supplied and manufactured by Sepura Limited. The batteries were fully charged before each measurement and there were no external connections.

For head SAR assessment, Tetra testing was performed with the EUT in the declared normal position of operation for the 806 MHz - 824 MHz and 851 - 869 MHz frequency bands at the maximum specified power level on the channels which yielded the highest measured output



power. The EUT was placed against a Specific Anthropomorphic Mannequin (SAM) phantom. The phantom was filled with simulant liquid appropriate to the frequency band. The dielectric properties were measured and found to be in accordance with the requirements for the dielectric properties specified in KDB 865665. Testing was performed at both the left and right ear of the phantom at both handset positions stated in the applied specification using the 1880mAh battery. For the position and antenna which yielded the highest SAR level, a repeated scan was performed using the 1160mAh battery.

For front of face SAR assessment, Tetra testing was performed with the device in the intended normal position of operation for the 806 MHz – 824 MHz and 851 – 869 MHz frequency bands at maximum power on the channels which yielded the highest measured output power. The handset was placed at a distance of 25 mm from the bottom of the flat phantom for all front of face testing. The phantom was filled to a depth of 150 mm with the appropriate head simulant liquid. The dielectric properties were in accordance with the requirements specified in KDB 865664 D01. Testing was performed using the both battery variants

For body SAR assessment, Tetra testing was performed for the 806 MHz – 824 MHz and 851 – 869 MHz frequency bands at the maximum specified power levels on the channels which yielded the highest measured output power, using various body worn accessories, of which all contain metal components. Body SAR testing was carried out with the device inside the holsters or with a belt clip attached at 0 mm separation distance between the accessory and the Elliptical Flat Phantom The separation distances caused by each accessory configuration is tabulated below.

Body Accessory	Battery	Separation distance EUT to phantom (mm)	Separation distance antenna to phantom (mm)
300-01387 - Nylon holster	300-01852 (1160 mAh)	11.0	20.0
300-01385 - Lightweight leather case	300-01852 (1160 mAh)	15.0	30.0
300-01386 - Heavy Duty Klick fast holster	300-01852 (1160 mAh)	20.0	33.0
300-01589 - Large belt clip	300-01852 (1160 mAh)	15.0	30.0
300-01387 - Nylon holster	300-01853 (1880 mAh)	11.0	25.0

Testing was performed using the 1160mAh battery as this created the smaller separation distance between the phantom and EUT. For the body worn accessory which yielded the highest SAR level, a repeated scan was performed using the 1880mAh battery. For the 806 MHz – 824 MHz and 851 – 869 MHz frequency bands additional body SAR tests were performed in the worst-case configurations with the Remote Speaker Microphone (RSM) attached. The RSM is of the non-radiating type, part number 300-00389.

WLAN Body SAR assessment was performed using all body worn accessories using the 1160 mAh battery, the worst-case result was retested using 1880 mAh battery.

WLAN Head SAR assessment was performed with no body worn accessories using the 1880 mAh battery, the worst-case position was retested using 1160 mAh battery.

WLAN Front of Face SAR assessment was not required as this meets the exclusion criteria specified in KDB 447498 D01, however testing was applied and performed with no body worn accessories using the 1880 mAh and 1160 mAh battery.

2450 MHz 802.11g/n OFDM configurations met the test exclusion requirements of KDB 248227 D01 section 5.2.2 as the highest reported SAR for DSSS was adjusted by the ratio of OFDM to DSSS specified maximum output power and the adjusted SAR was \leq 1.2 W/kg

The Elliptical Flat Phantom dimensions are 600 mm major axis and 400 mm minor axis with a shell thickness of 2.00 mm. The phantom was filled to a minimum depth of 150 mm with the



appropriate Body simulant liquid. The dielectric properties were measured and found to be in accordance with the requirements specified in KDB 865664 D01.

For each scan, the EUT was configured into a continuous transmission test mode using software provided by Sepura Limited.

Included in this report are descriptions of the test method; the equipment used and an analysis of the test uncertainties applicable and diagrams indicating the locations of maximum SAR for each test position



1.5 **POWER MEASUREMENTS**

1.5.1 Conducted Power Measurements

Tetra 450 MHz

Mode	Frequency (MHz)	Duty Cycle (%)	Burst Average Power (dBm)	Tune Up (dBm)
Tetra	806	25.0	34.40	34.50
Tetra	815	25.0	34.42	34.50
Tetra	824	25.0	34.35	34.50
Tetra	851	25.0	34.20	34.50
Tetra	860	25.0	34.19	34.50
Tetra	869	25.0	34.17	34.50

Conducted power measurements were made using a power meter.



WLAN 2450 MHz

Technology	Frequency (MHz)	Rate (Mbps)	Channel Bandwidth (MHz)	Measured Power (dBm)
802.11b	2412	1	20	15.19
802.11b	2437	1	20	15.60
802.11b	2462	1	20	15.62
802.11b	2437	2	20	15.54
802.11b	2437	5.5	20	15.31
802.11b	2437	11	20	14.90
802.11g	2437	6	20	15.25
802.11g	2437	9	20	15.05
802.11g	2437	12	20	14.66
802.11g	2437	18	20	14.44
802.11g	2437	24	20	13.01
802.11g	2437	36	20	11.38
802.11g	2437	48	20	10.32
802.11g	2437	54	20	9.31
802.11n	2437	6.5	20	14.52
802.11n	2437	13	20	13.99
802.11n	2437	19.5	20	13.48
802.11n	2437	26	20	13.21
802.11n	2437	39	20	11.53
802.11n	2437	52	20	10.56
802.11n	2437	58.5	20	9.49
802.11n	2437	65	20	8.19
802.11n	2437	6.5	40	12.77
802.11n	2437	13	40	11.90
802.11n	2437	19.5	40	11.26
802.11n	2437	26	40	10.78
802.11n	2437	39	40	9.94
802.11n	2437	52	40	8.16
802.11n	2437	58.5	40	7.88
802.11n	2437	65	40	6.44

Conducted power measurements were made using a power meter. Maximum Declared out power for WLAN is 16.5 dBm $\,$

WLAN Conducted power measurements were performed on a modified Sepura SC2124 (Accessible conducted port) which is using the same RF module as the SC2028.



SECTION 2

TEST DETAILS

Specific Absorption Rate Testing of the Sepura SC2028



2.1 DASY5 MEASUREMENT SYSTEM

2.1.1 System Description

The DASY5 system for performing compliance tests consists of the following items:

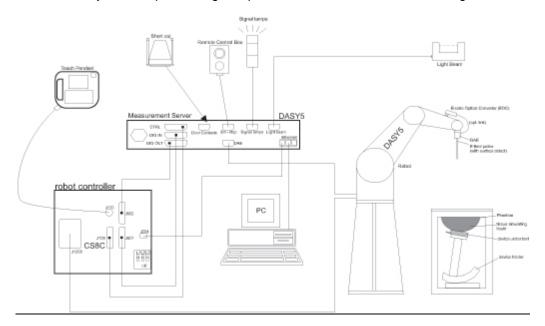


Figure 1 System Description Diagram

A standard high precision 6-axis robot (Stäubli TX=RX family) with controller, teach pendant and software. An arm extension for accommodating the data acquisition electronics (DAE).

An isotropic field probe optimized and calibrated for the targeted measurement.

A data acquisition electronics (DAE) which performs the signal amplification, signal multiplexing, AD-conversion, offset measurements, mechanical surface detection, collision detection, etc. The unit is battery powered with standard or rechargeable batteries. The signal is optically transmitted to the EOC.

The Electro-optical converter (EOC) performs the conversion from optical to electrical signals for the digital communication to the DAE. To use optical surface detection, a special version of the EOC is required. The EOC signal is transmitted to the measurement server.

The function of the measurement server is to perform the time critical tasks such as signal filtering, control of the robot operation and fast movement interrupts.

The Light Beam used is for probe alignment. This improves the (absolute) accuracy of the probe positioning.

A computer running the DASY5 software.

Remote control and teach pendant as well as additional circuitry for robot safety such as warning lamps, etc.

The phantom, the device holder and other accessories according to the targeted measurement.



2.1.2 Probe Specification

The probes used by the DASY system are isotropic E-field probes, constructed with a symmetric design and a triangular core. The probes have built-in shielding against static charges and are contained within a PEEK enclosure material. These probes are specially designed and calibrated for use in liquids with high permittivities. The frequency range of the probes are from 6 MHz to 6 GHz.

2.1.3 Data Acquisition Electronics

The data acquisition electronics (DAE4 or DAE3) consist of a highly sensitive electrometergrade preamplifier with auto-zeroing, a channel and gain-switching multiplexer, a fast 16 bit ADconverter and a command decoder with a control logic unit. Transmission to the measurement server is accomplished through an optical downlink for data and status information, as well as an optical uplink for commands and the clock.

The mechanical probe mounting device includes two different sensor systems for frontal and sideways probe contacts. They are used for mechanical surface detection and probe collision detection. The input impedance of both the DAE4 as well as of the DAE3 box is 200MOhm; the inputs are symmetrical and floating. Common mode rejection is above 80 dB.

2.1.4 SAR Evaluation Description

The DASY5 software includes all numerical procedures necessary to evaluate the spatial peak SAR values.

Based on the IEEE 1528 standard, a new algorithm has been implemented. The spatial-peak SAR can be computed over any required mass.

The base for the evaluation is a "cube" measurement in a volume of 30mm³ (7x7x7 points). The measured volume must include the 1 g and 10 g cubes with the highest averaged SAR values. For that purpose, the centre of the measured volume is aligned to the interpolated peak SAR value of a previously performed area scan. If the 10g cube or both cubes are not entirely inside the measured volumes, the system issues a warning regarding the evaluated spatial peak values within the Post processing engine (SEMCAD X). This means that if the measured volume is shifted, higher values might be possible. To get the correct values you can use a finer measurement grid for the area scan. In complicated field distributions, a large grid spacing for the area scan might miss some details and give an incorrectly interpolated peak location.

The entire evaluation of the spatial peak values is performed within the Post-processing engine (SEMCAD X). The system always gives the maximum values for the 1 g and 10 g cubes. The algorithm to find the cube with highest averaged SAR is divided into the following stages:

- 1. extraction of the measured data (grid and values) from the Zoom Scan
- 2. calculation of the SAR value at every measurement point based on all stored data (A/D values and measurement parameters)
- 3. generation of a high-resolution mesh within the measured volume
- 4. interpolation of all measured values from the measurement grid to the high-resolution grid
- 5. extrapolation of the entire 3-D field distribution to the phantom surface over the distance from sensor to surface
- 6. calculation of the averaged SAR within masses of 1 g and 10 g



2.1.5 Interpolation, Extrapolation and Detection of Maxima

The probe is calibrated at the centre of the dipole sensors which is located 1 to 2.7mm away from the probe tip. During measurements, the probe stops shortly above the phantom surface, depending on the probe and the surface detecting system. Both distances are included as parameters in the probe configuration file. The software always knows exactly how far away the measured point is from the surface. As the probe cannot directly measure at the surface, the values between the deepest measured point and the surface must be extrapolated.

In DASY5, the choice of the coordinate system defining the location of the measurement points has no influence on the uncertainty of the interpolation, Maxima Search and extrapolation routines. The interpolation, extrapolation and maximum search routines are all based on the modified Quadratic Shepard's method. Thereby, the interpolation scheme combines a least-square fitted function method and a weighted average method which are the two basic types of computational interpolation and approximation. The DASY5 routines construct a once-continuously differentiable function that interpolates the measurement values as follows:

For each measurement point a trivariate (3-D) / bivariate (2-D) quadratic is computed. It interpolates the measurement values at the data point and forms a least-square fit to neighbouring measurement values. The spatial location of the quadratic with respect to the measurement values is attenuated by an inverse distance weighting. This is performed since the calculated quadratic will fit measurement values at nearby points more accurate than at points located further away.

After the quadratics are calculated for at all measurement points, the interpolating function is calculated as a weighted average of the quadratics.

There are two control parameters that govern the behaviour of the interpolation method. One specifies the number of measurement points to be used in computing the least-square fits for the local quadratics. These measurement points are the ones nearest the input point for which the quadratic is being computed. The second parameter specifies the number of measurement points that will be used in calculating the weights for the quadratics to produce the final function. The input data points used there are the ones nearest the point at which the interpolation is desired. Appropriate defaults are chosen for each of the control parameters

The trivariate quadratics that have been previously computed for the 3-D interpolation and whose input data are at the closest distance from the phantom surface, are used in order to extrapolate the fields to the surface of the phantom.

In order to determine all the field maxima in 2-D (Area Scan) and 3-D (Zoom Scan), the measurement grid is refined by a default factor of 10 and the interpolation function is used to evaluate all field values between corresponding measurement points. Subsequently, a linear search is applied to find all the candidate maxima. In a last step, non physical maxima are removed and only those maxima which are within 2 dB of the global maximum value are retained.

In the Area Scan, the gradient of the interpolation function is evaluated to find all the extrema of the SAR distribution. The uncertainty on the locations of the extrema is less than 1/20 of the grid size. Only local maxima within 2 dB of the global maximum are searched and passed for the Zoom Scan measurement.

In the Zoom Scan, the interpolation function is used to extrapolate the Peak SAR from the lowest measurement points to the inner phantom surface (the extrapolation distance). The uncertainty increases with the extrapolation distance. To keep the uncertainty within 1% for the 1 g and 10 g cubes, the extrapolation distance should not be larger than 5mm.



2.1.6 Averaging and Determination of Spatial Peak SAR

The interpolated data is used to average the SAR over the 1g and 10g cubes by spatially discretising the entire measured volume. The resolution of this spatial grid used to calculate the averaged SAR is 1mm or about 42875 interpolated points. The resulting volumes are defined as cubical volumes containing the appropriate tissue parameters that are cantered at the location. The location is defined as the centre of the incremental volume (voxel).

The spatial-peak SAR must be evaluated in cubical volumes containing a mass that is within 5% of the required mass. The cubical volume centred at each location, as defined above, should be expanded in all directions until the desired value for the mass is reached, with no surface boundaries of the averaging volume extending beyond the outermost surface of the considered region. In addition, the cubical volume should not consist of more than 10% of air. If these conditions are not satisfied then the centre of the averaging volume is moved to the next location. Otherwise, the exact size of the final sampling cube is found using an inverse polynomial approximation algorithm, leading to results with improved accuracy. If one boundary of the averaging volume tail. Reference is kept of all locations used and those not used for averaging the SAR. All average SAR values are finally assigned to the centred location in each valid averaging volume.

All locations included in an averaging volume are marked to indicate that they have been used at least once. If a location has been marked as used, but has never been assigned to the centre of a cube, the highest averaged SAR value of all other cubical volumes which have used this location for averaging is assigned to this location. Only those locations that are not part of any valid averaging volume should be marked as unused. For the case of an unused location, a new averaging volume must be constructed which will have the unused location centred at one surface of the cube. The remaining five surfaces are expanded evenly in all directions until the required mass is enclosed, regardless of the amount of included air. Of the six possible cubes with one surface centred on the unused location, the smallest cube is used, which still contains the required mass.

If the final cube containing the highest averaged SAR touches the surface of the measured volume, an appropriate warning is issued within the Post-processing engine.



2.1.7 Head Test Positions

This recommended practice specifies exactly two test positions for the handset against the head phantom, the "Cheek" position and the "Tilted" position. The handset should be tested in both positions on the left and right sides of the SAM phantom. In each test position the centre of the earpiece of the device is placed directly at the entrance of the auditory canal. The angles mentioned in the test positions used are referenced to the line connecting both auditory canal openings. The plane this line is on is known as the reference plane. Testing is performed on the right and left-hand sides of the generic phantom head.

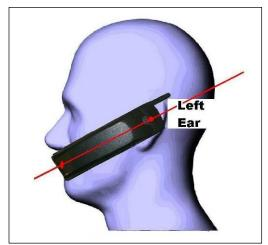


Figure 2 Side view of mobile next to head showing alignment

The Cheek Position

The Cheek Position is where the mobile is in the reference plane and the line between the mobile and the line connecting both auditory canal openings is reduced until any part of the mobile touches any part of the generic twin phantom head.

The Tilt Position

The Tilt Position is where the mobile is in the reference Cheek position and the phone is kept in contact with the auditory canal at the earpiece; the bottom of the phone is then tilted away from the phantom mouth by Tilt.

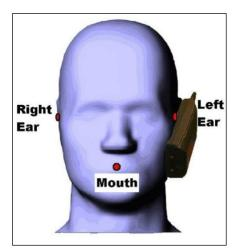


Figure 3 Cheek position

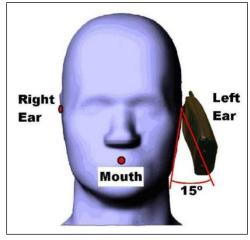


Figure 4 Tilt Position



2.2 TETRA 806-824 MHZ HEAD SAR TEST RESULTS

52.10.2(1495)	AMBIENT TEMPERATURE:	22.2 °C
26/10/2019	RELATIVE HUMIDITY:	41.1 %
QD 000 P40 CD	CONDUCTIVITY:	0.924 S/m
1880mAh bat	RELATIVE PERMITTIVITY:	43.017
Left - Cheek	LIQUID TEMPERATURE:	20.8 °C
TETRA	SCAN TYPE:	Full
815 MHz	DRIFT:	-0.21 dB
π/4DQPSK	PEAK SAR:	2.50 W/kg
25 %	SAR (1g):	1.95 W/kg
	26/10/2019 QD 000 P40 CD 1880mAh bat Left - Cheek TETRA 815 MHz π/4DQPSK	26/10/2019 RELATIVE HUMIDITY: QD 000 P40 CD CONDUCTIVITY: 1880mAh bat RELATIVE PERMITTIVITY: Left - Cheek LIQUID TEMPERATURE: TETRA SCAN TYPE: 815 MHz DRIFT: π/4DQPSK PEAK SAR:

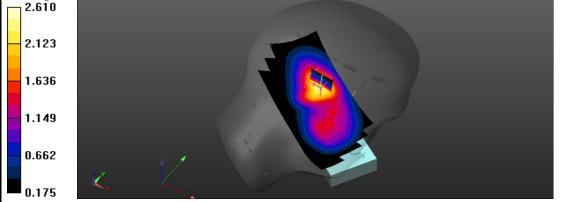


Figure 5: SAR Head Testing Results for the SC2028 at 815 MHz.

SOFTWARE VERSION:	52.10.2(1495)	AMBIENT TEMPERATURE:	22.2 °C
DATE:	26/10/2019	RELATIVE HUMIDITY:	41.1 %
PHANTOM:	QD 000 P40 CD	CONDUCTIVITY:	0.924 S/m
DUT CONFIGURATION:	1880mAh bat	RELATIVE PERMITTIVITY:	43.017
DUT POSITION:	Left - Tilt	LIQUID TEMPERATURE:	20.8 °C
RAT:	TETRA	SCAN TYPE:	Full
FREQUENCY:	815 MHz	DRIFT:	0.15 dB
MODULATION:	π/4DQPSK	PEAK SAR:	3.52 W/kg
DUTY CYCLE:	25 %	SAR (1g):	2.85 W/kg

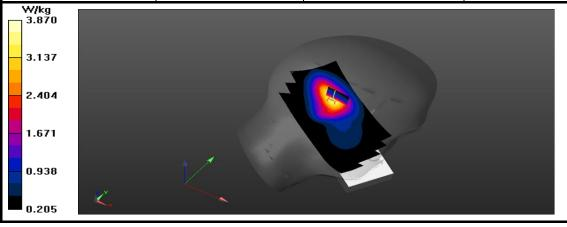


Figure 6: SAR Head Testing Results for the SC2028 at 815 MHz.



SOFTWARE VERSION:	52.10.2(1495)	AMBIENT TEMPERATURE:	22.9 °C
DATE:	27/10/2019	RELATIVE HUMIDITY:	31.3 %
PHANTOM:	QD 000 P40 CD	CONDUCTIVITY:	0.924 S/m
DUT CONFIGURATION:	1880mAh bat	RELATIVE PERMITTIVITY:	43.017
DUT POSITION:	Right - Cheek	LIQUID TEMPERATURE:	21.8 °C
RAT:	TETRA	SCAN TYPE:	Full
FREQUENCY:	815 MHz	DRIFT:	-0.12 dB
MODULATION:	π/4DQPSK	PEAK SAR:	2.25 W/kg
DUTY CYCLE:	25 %	SAR (1g):	1.73 W/kg

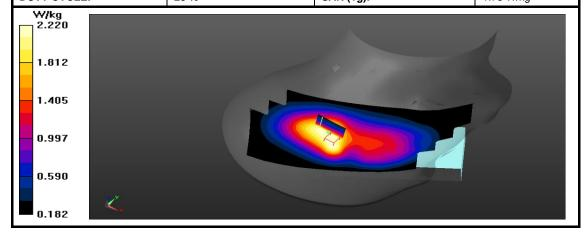


Figure 7: SAR Head Testing Results for the SC2028 at 815 MHz.

SOFTWARE VERSION:	52.10.2(1495)	AMBIENT TEMPERATURE:	22.9 °C
DATE:	27/10/2019	RELATIVE HUMIDITY:	31.3 %
PHANTOM:	QD 000 P40 CD	CONDUCTIVITY:	0.924 S/m
DUT CONFIGURATION:	1880mAh bat	RELATIVE PERMITTIVITY:	43.017
DUT POSITION:	Right - Tilt	LIQUID TEMPERATURE:	21.8 °C
RAT:	TETRA	SCAN TYPE:	Full
FREQUENCY:	815 MHz	DRIFT:	0.09 dB
MODULATION:	π/4DQPSK	PEAK SAR:	3.26 W/kg
DUTY CYCLE:	25 %	SAR (1g):	2.32 W/kg
2.343 1.817 1.290 0.764 0.237			5

Figure 8: SAR Head Testing Results for the SC2028 at 815 MHz.



SOFTWARE VERSION:	52.10.2(1495)	AMBIENT TEMPERATURE:	22.9 °C
DATE:	27/10/2019	RELATIVE HUMIDITY:	31.3 %
PHANTOM:	QD 000 P40 CD	CONDUCTIVITY:	0.924 S/m
DUT CONFIGURATION:	1160mAh bat	RELATIVE PERMITTIVITY:	43.017
DUT POSITION:	Left Tilt	LIQUID TEMPERATURE:	21.8 °C
RAT:	TETRA	SCAN TYPE:	Full
FREQUENCY:	815 MHz	DRIFT:	0.12 dB
MODULATION:	π/4DQPSK	PEAK SAR:	3.82 W/kg
DUTY CYCLE:	25 %	SAR (1g):	2.74 W/kg
3.730 3.021 2.313 1.604 0.896 0.187			

Figure 9: SAR Head Testing Results for the SC2028 at 815 MHz.



2.3 TETRA 851-869 MHZ HEAD SAR TEST RESULTS

SOFTWARE VERSION:	52.10.2(1495)	AMBIENT TEMPERATURE:	22.9 °C
DATE:	27/10/2019	RELATIVE HUMIDITY:	31.3 %
PHANTOM:	QD 000 P40 CD	CONDUCTIVITY:	0.937 S/m
DUT CONFIGURATION:	1880mAh bat	RELATIVE PERMITTIVITY:	42.928
DUT POSITION:	Left - Cheek	LIQUID TEMPERATURE:	21.8 °C
RAT:	TETRA	SCAN TYPE:	Full
FREQUENCY:	851 MHz	DRIFT:	0.04 dB
MODULATION:	π/4DQPSK	PEAK SAR:	2.12 W/kg
DUTY CYCLE:	25 %	SAR (1g):	1.69 W/kg
W/ka			

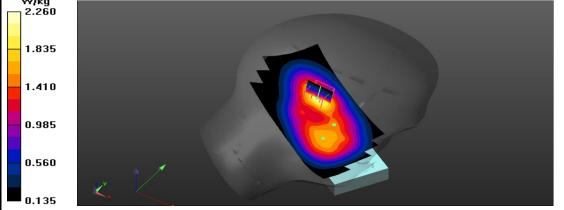


Figure 10: SAR Head Testing Results for the SC2028 at 851 MHz.

SOFTWARE VERSION:	52.10.2(1495)	AMBIENT TEMPERATURE:	22.9 °C
DATE:	27/10/2019	RELATIVE HUMIDITY:	31.3 %
PHANTOM:	QD 000 P40 CD	CONDUCTIVITY:	0.937 S/m
DUT CONFIGURATION:	1880mAh bat	RELATIVE PERMITTIVITY:	42.928
DUT POSITION:	Left - Tilt	LIQUID TEMPERATURE:	21.8 °C
RAT:	TETRA	SCAN TYPE:	Full
FREQUENCY:	851 MHz	DRIFT:	0.00 dB
MODULATION:	π/4DQPSK	PEAK SAR:	3.47 W/kg
DUTY CYCLE:	25 %	SAR (1g):	2.51 W/kg




Figure 11: SAR Head Testing Results for the SC2028 at 851 MHz.



SOFTWARE VERSION:	52.10.2(1495)	AMBIENT TEMPERATURE:	22.9 °C
DATE:	27/10/2019	RELATIVE HUMIDITY:	31.3 %
PHANTOM:	QD 000 P40 CD	CONDUCTIVITY:	0.937 S/m
DUT CONFIGURATION:	1880mAh bat	RELATIVE PERMITTIVITY:	42.928
DUT POSITION:	Right - Cheek	LIQUID TEMPERATURE:	21.8 °C
RAT:	TETRA	SCAN TYPE:	Full
FREQUENCY:	851 MHz	DRIFT:	-0.18 dB
MODULATION:	π/4DQPSK	PEAK SAR:	1.79 W/kg
DUTY CYCLE:	25 %	SAR (1g):	1.46 W/kg

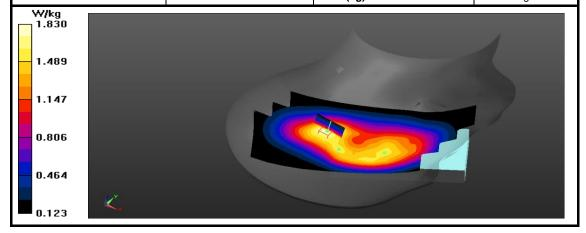


Figure 12: SAR Head Testing Results for the SC2028 at 851 MHz.

SOFTWARE VERSION:	52.10.2(1495)	AMBIENT TEMPERATURE:	22.9 °C
DATE:	27/10/2019	RELATIVE HUMIDITY:	31.3 %
PHANTOM:	QD 000 P40 CD	CONDUCTIVITY:	0.937 S/m
DUT CONFIGURATION:	1880mAh bat	RELATIVE PERMITTIVITY:	42.928
DUT POSITION:	Right - Tilt	LIQUID TEMPERATURE:	21.8 °C
RAT:	TETRA	SCAN TYPE:	Full
FREQUENCY:	851 MHz	DRIFT:	-0.15 dB
MODULATION:	π/4DQPSK	PEAK SAR:	2.54 W/kg
DUTY CYCLE:	25 %	SAR (1g):	1.93 W/kg

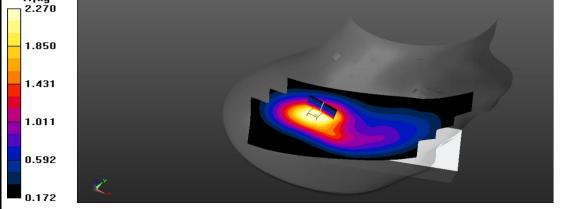


Figure 13: SAR Head Testing Results for the SC2028 at 851 MHz.



SOFTWARE VERSION:	52.10.2(1495)	AMBIENT TEMPERATURE:	22.9 °C
DATE:	27/10/2019	RELATIVE HUMIDITY:	31.3 %
PHANTOM:	QD 000 P40 CD	CONDUCTIVITY:	0.937 S/m
DUT CONFIGURATION:	Head, 851-869MHz band, 1160mAh bat	RELATIVE PERMITTIVITY:	42.928
DUT POSITION:	worst of 1880bat - worst of 1880bat	LIQUID TEMPERATURE:	21.8 °C
RAT:	TETRA	SCAN TYPE:	Full
FREQUENCY:	851 MHz	DRIFT:	0.11 dB
MODULATION:	π/4DQPSK	PEAK SAR:	3.28 W/kg
DUTY CYCLE:	25 %	SAR (1g):	2.39 W/kg
3.130 2.534 1.937 1.341 0.744 0.148			

Figure 14: SAR Head Testing Results for the SC2028 at 851 MHz.



SOFTWARE VERSION: 52.10.2(1495) AMBIENT TEMPERATURE: 22.9 °C DATE: **RELATIVE HUMIDITY:** 27/10/2019 31.3 % PHANTOM: QD OVA 004 Ax CONDUCTIVITY: 0.912 S/m RELATIVE PERMITTIVITY: DUT CONFIGURATION: 1160mAh bat 43.177 DUT POSITION: LIQUID TEMPERATURE: 25mm - Front Face 21.8 °C RAT: TETRA SCAN TYPE: Full FREQUENCY: 815 MHz DRIFT: 0.06 dB **MODULATION:** π/4DQPSK PEAK SAR: 0.75 W/kg DUTY CYCLE: 25 % SAR (1g): 0.63 W/kg W/kg 10.759 0.631

2.4 TETRA 806-824 MHZ FRONT OF FACE SAR TEST RESULTS

Figure 15: SAR Body Testing Results for the SC2028 at 815 MHz.
rigule 13. SAR body results for the SC2020 at 013 Miliz.

P	-		
SOFTWARE VERSION:	52.10.2(1495)	AMBIENT TEMPERATURE:	22.9 °C
DATE:	27/10/2019	RELATIVE HUMIDITY:	31.3 %
PHANTOM:	QD OVA 004 Ax	CONDUCTIVITY:	0.912 S/m
DUT CONFIGURATION:	1880mAh bat	RELATIVE PERMITTIVITY:	43.177
DUT POSITION:	25mm - Front Face	LIQUID TEMPERATURE:	21.8 °C
RAT:	TETRA	SCAN TYPE:	Full
FREQUENCY:	815 MHz	DRIFT:	0.00 dB
MODULATION:	π/4DQPSK	PEAK SAR:	0.72 W/kg
DUTY CYCLE:	25 %	SAR (1g):	0.62 W/kg
0.615 0.489 0.362 0.236 0.109			

Figure 16: SAR Body Testing Results for the SC2028 at 815 MHz.

0.503

0.375

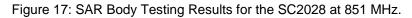
0.247

0.119



SOFTWARE VERSION:	52.10.2(1495)	AMBIENT TEMPERATURE:	22.9 °C
DATE:	27/10/2019	RELATIVE HUMIDITY:	31.3 %
PHANTOM:	QD OVA 004 Ax	CONDUCTIVITY:	0.925 S/m
DUT CONFIGURATION:	1160mAh bat	RELATIVE PERMITTIVITY:	43.092
DUT POSITION:	25mm - Front Face	LIQUID TEMPERATURE:	21.8 °C
RAT:	TETRA	SCAN TYPE:	Full
FREQUENCY:	851 MHz	DRIFT:	0.15 dB
MODULATION:	π/4DQPSK	PEAK SAR:	0.65 W/kg
DUTY CYCLE:	25 %	SAR (1g):	0.64 W/kg
W/kg 0.741 0.613		V.	
0.741			

2.5 TETRA 851-869 MHZ FRONT OF FACE SAR TEST RESULTS



SOFTWARE VERSION:	52.10.2(1495)	AMBIENT TEMPERATURE:	22.9 °C
DATE:	27/10/2019	RELATIVE HUMIDITY:	31.3 %
PHANTOM:	QD OVA 004 Ax	CONDUCTIVITY:	0.925 S/m
DUT CONFIGURATION:	1880mAh bat	RELATIVE PERMITTIVITY:	43.092
DUT POSITION:	25mm - Front Face	LIQUID TEMPERATURE:	21.8 °C
RAT:	TETRA	SCAN TYPE:	Full
FREQUENCY:	851 MHz	DRIFT:	-0.04 dB
MODULATION:	π/4DQPSK	PEAK SAR:	0.68 W/kg
DUTY CYCLE:	25 %	SAR (1g):	0.63 W/kg
- 0.607 - 0.482 - 0.358			

Figure 18: SAR Body Testing Results for the SC2028 at 851 MHz.



2.6 TETRA 806-824 MHZ BODY SAR TEST RESULTS

SOFTWARE VERSION:	52.10.2(1495)	AMBIENT TEMPERATURE:	22.6 °C
DATE:	04/11/2019	RELATIVE HUMIDITY:	39.3 %
PHANTOM:	QDOVA003-FB	CONDUCTIVITY:	0.985 S/m
DUT CONFIGURATION:	1160mAh bat, 300-01387 - Nylon holster with belt clip	RELATIVE PERMITTIVITY:	56.315
DUT POSITION:	0mm - Rear Face	LIQUID TEMPERATURE:	20.7 °C
RAT:	TETRA	SCAN TYPE:	Full
FREQUENCY:	815 MHz	DRIFT:	-0.18 dB
MODULATION:	π/4DQPSK	PEAK SAR:	2.31 W/kg
DUTY CYCLE:	25 %	SAR (1g):	1.90 W/kg
- 1.935			

Figure 19: SAR Body Testing Results for the SC2028 at 815 MHz.

	52.10.2(1495)	AMBIENT TEMPERATURE:	22.6 °C
DATE:	04/11/2019	RELATIVE HUMIDITY:	39.3 %
PHANTOM:	QDOVA003-FB	CONDUCTIVITY:	0.985 S/m
DUT CONFIGURATION:	1160mAh bat, 300-01385 - Light weight leather case	RELATIVE PERMITTIVITY:	56.315
DUT POSITION:	0mm - Rear Face	LIQUID TEMPERATURE:	20.7 °C
RAT:	TETRA	SCAN TYPE:	Full
FREQUENCY:	815 MHz	DRIFT:	-0.17 dB
MODULATION:	π/4DQPSK	PEAK SAR:	1.60 W/kg
DUTY CYCLE:	25 %	SAR (1g):	1.15 W/kg

Figure 20: SAR Body Testing Results for the SC2028 at 815 MHz.



SOFTWARE VERSION:	E2 10 2(1 10E)	AMBIENT TEMPERATURE:	22.6 °C
	52.10.2(1495)	_	
DATE:	04/11/2019	RELATIVE HUMIDITY:	39.3 %
PHANTOM:	QDOVA003-FB	CONDUCTIVITY:	0.985 S/m
DUT CONFIGURATION:	1160mAh bat, 300-01386 - Leather click fast holster	RELATIVE PERMITTIVITY:	56.315
DUT POSITION:	0mm - Rear Face	LIQUID TEMPERATURE:	20.7 °C
RAT:	TETRA	SCAN TYPE:	Full
FREQUENCY:	815 MHz	DRIFT:	-0.10 dB
MODULATION:	π/4DQPSK	PEAK SAR:	1.16 W/kg
DUTY CYCLE:	25 %	SAR (1g):	1.01 W/kg
- 1.014			

Eiguro 21. CAD Rod	y Testing Results for the	
FIUULE Z L. SAN DUU		= 302020 at 0 13 will 12.

SOFTWARE VERSION:	52.10.2(1495)	AMBIENT TEMPERATURE:	22.6 °C
DATE:	04/11/2019	RELATIVE HUMIDITY:	39.3 %
PHANTOM:	QDOVA003-FB	CONDUCTIVITY:	0.985 S/m
DUT CONFIGURATION:	1160mAh bat, Large belt clip	RELATIVE PERMITTIVITY:	56.315
DUT POSITION:	0mm - Rear Face	LIQUID TEMPERATURE:	20.7 °C
RAT:	TETRA	SCAN TYPE:	Full
FREQUENCY:	815 MHz	DRIFT:	0.09 dB
MODULATION:	π/4DQPSK	PEAK SAR:	1.33 W/kg
DUTY CYCLE:	25 %	SAR (1g):	1.06 W/kg
1.071			

Figure 22: SAR Body Testing Results for the SC2028 at 815 MHz.



SOFTWARE VERSION:	52.10.2(1495)	AMBIENT TEMPERATURE:	23.4 °C
DATE:	28/11/2019	RELATIVE HUMIDITY:	33.8 %
PHANTOM:	QDOVA003-FB	CONDUCTIVITY:	0.94 S/m
DUT CONFIGURATION:	1160mAh bat, 300-01387 Nylon holster with belt clip and 300-00389 RSM	RELATIVE PERMITTIVITY:	55.791
DUT POSITION:	0mm - Rear Face	LIQUID TEMPERATURE:	20.5 °C
RAT:	TETRA	SCAN TYPE:	Full
FREQUENCY:	815 MHz	DRIFT:	0.10 dB
MODULATION:	π/4DQPSK	PEAK SAR:	2.14 W/kg
DUTY CYCLE:	25 %	SAR (1g):	1.82 W/kg
W/kg 2.110 1.749			

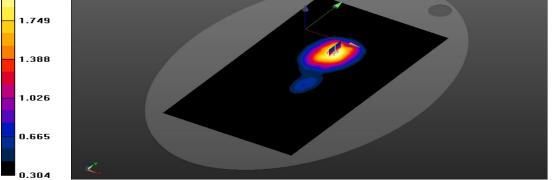


Figure 23: SAR Body Testing Results for the SC2028 at 815 MHz.

SOFTWARE VERSION:	52.10.2(1495)	AMBIENT TEMPERATURE:	22.6 °C
DATE:	04/11/2019	RELATIVE HUMIDITY:	39.3 %
PHANTOM:	QDOVA003-FB	CONDUCTIVITY:	0.985 S/m
DUT CONFIGURATION:	1880mAh bat, 300-01387 Nylon holster with belt clip	RELATIVE PERMITTIVITY:	56.315
DUT POSITION:	0mm - Rear Face	LIQUID TEMPERATURE:	20.7 °C
RAT:	TETRA	SCAN TYPE:	Full
FREQUENCY:	815 MHz	DRIFT:	0.04 dB
MODULATION:	π/4DQPSK	PEAK SAR:	2.16 W/kg
DUTY CYCLE:	25 %	SAR (1g):	1.78 W/kg
2.160 			

Figure 24: SAR Body Testing Results for the SC2028 at 815 MHz.



SOFTWARE VERSION: 52.10.2(1495) AMBIENT TEMPERATURE: 22.6 °C DATE: 04/11/2019 **RELATIVE HUMIDITY:** 39.3 % PHANTOM: CONDUCTIVITY: QDOVA003-FB 0.999 S/m **DUT CONFIGURATION: RELATIVE PERMITTIVITY:** 1160mAh bat, 300-01387 -56.243 Nylon holster with belt clip DUT POSITION: 0mm - Rear Face LIQUID TEMPERATURE: 20.7 °C RAT: SCAN TYPE: TETRA Full FREQUENCY: 851 MHz DRIFT: -0.03 dB MODULATION: π/4DQPSK PEAK SAR: 2.25 W/kg

TETRA 851-869 MHZ BODY SAR TEST RESULTS

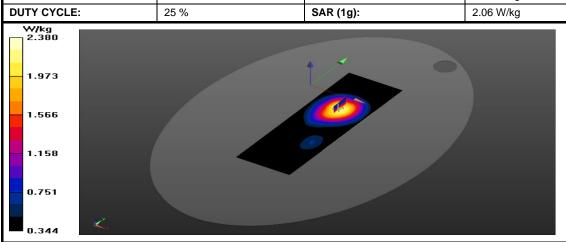


Figure 25: SAR Body Testing Results for the SC2028 at 851 MHz.

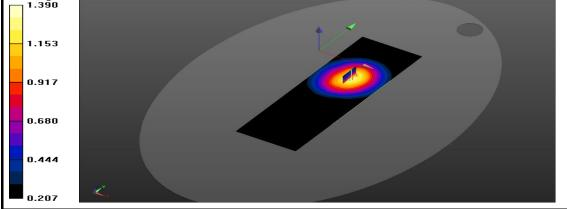
SOFTWARE VERSION:	52.10.2(1495)	AMBIENT TEMPERATURE:	22.6 °C
DATE:	04/11/2019	RELATIVE HUMIDITY:	39.3 %
PHANTOM:	QDOVA003-FB	CONDUCTIVITY:	0.999 S/m
DUT CONFIGURATION:	1160mAh bat, 300-01385 - Light weight leather case	RELATIVE PERMITTIVITY:	56.243
DUT POSITION:	0mm - Rear Face	LIQUID TEMPERATURE:	20.7 °C
RAT:	TETRA	SCAN TYPE:	Full
FREQUENCY:	851 MHz	DRIFT:	-0.11 dB
MODULATION:	π/4DQPSK	PEAK SAR:	1.76 W/kg
DUTY CYCLE:	25 %	SAR (1g):	1.40 W/kg
1.518			

Figure 26: SAR Body Testing Results for the SC2028 at 851 MHz.

2.7



SOFTWARE VERSION:	52.10.2(1495)	AMBIENT TEMPERATURE:	22.6 °C
DATE:	04/11/2019	RELATIVE HUMIDITY:	39.3 %
PHANTOM:	QDOVA003-FB	CONDUCTIVITY:	0.999 S/m
DUT CONFIGURATION:	1160mAh bat, 300-01386 - Leather click fast holster	RELATIVE PERMITTIVITY:	56.243
DUT POSITION:	0mm - Rear Face	LIQUID TEMPERATURE:	20.7 °C
RAT:	TETRA	SCAN TYPE:	Full
FREQUENCY:	851 MHz	DRIFT:	-0.07 dB
MODULATION:	π/4DQPSK	PEAK SAR:	1.26 W/kg
DUTY CYCLE:	25 %	SAR (1g):	1.18 W/kg
W/kg			



SOFTWARE VERSION:	52.10.2(1495)	AMBIENT TEMPERATURE:	22.6 °C
DATE:	04/11/2019	RELATIVE HUMIDITY:	39.3 %
PHANTOM:	QDOVA003-FB	CONDUCTIVITY:	0.999 S/m
DUT CONFIGURATION:	1160mAh bat, Large belt clip	RELATIVE PERMITTIVITY:	56.243
DUT POSITION:	0mm - Rear Face	LIQUID TEMPERATURE:	20.7 °C
RAT:	TETRA	SCAN TYPE:	Full
FREQUENCY:	851 MHz	DRIFT:	-0.15 dB
MODULATION:	π/4DQPSK	PEAK SAR:	1.48 W/kg
DUTY CYCLE:	25 %	SAR (1g):	1.24 W/kg
W/kg 1.430			

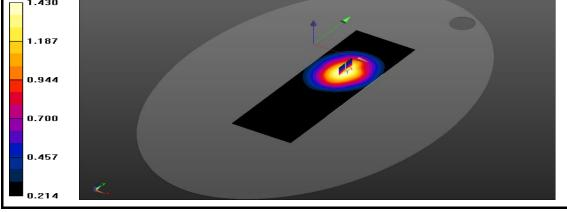


Figure 28: SAR Body Testing Results for the SC2028 at 851 MHz.



SOFTWARE VERSION:	52.10.2(1495)	AMBIENT TEMPERATURE:	23.4 °C
DATE:	28/11/2019	RELATIVE HUMIDITY:	33.8 %
PHANTOM:	QDOVA003-FB	CONDUCTIVITY:	0.955 S/m
DUT CONFIGURATION:	1160mAh bat, 300-01387 Nylon holster with belt clip and 300-00389 RSM	RELATIVE PERMITTIVITY:	55.723
DUT POSITION:	0mm - Rear Face	LIQUID TEMPERATURE:	20.5 °C
RAT:	TETRA	SCAN TYPE:	Full
FREQUENCY:	851 MHz	DRIFT:	-0.04 dB
MODULATION:	π/4DQPSK	PEAK SAR:	2.49 W/kg
DUTY CYCLE:	25 %	SAR (1g):	2.09 W/kg

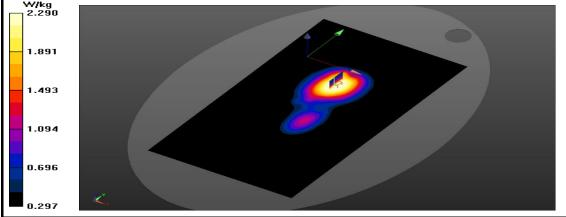


Figure 29: SAR Body Testing Results for the SC2028 at 851 MHz.

SOFTWARE VERSION:	52.10.2(1495)	AMBIENT TEMPERATURE:	22.6 °C
DATE:	04/11/2019	RELATIVE HUMIDITY:	39.3 %
PHANTOM:	QDOVA003-FB	CONDUCTIVITY:	0.999 S/m
DUT CONFIGURATION:	1880mAh bat, 300-01387 Nylon holster with belt clip	RELATIVE PERMITTIVITY:	56.243
DUT POSITION:	0mm - Rear Face	LIQUID TEMPERATURE:	20.7 °C
RAT:	TETRA	SCAN TYPE:	Full
FREQUENCY:	851 MHz	DRIFT:	-0.10 dB
MODULATION:	π/4DQPSK	PEAK SAR:	2.48 W/kg
DUTY CYCLE:	25 %	SAR (1g):	2.04 W/kg
W/kg 2.360 1.950 1.540 1.130 0.720 0.310 ≪			

Figure 30: SAR Body Testing Results for the SC2028 at 851 MHz.



2.8 WLAN 2450 MHz – 802.11B 20MHz 1MBPS BODY SAR TEST RESULTS

SOFTWARE VERSION:	52.10.2(1495)	AMBIENT TEMPERATURE:	22.6 °C
DATE:	05/11/2019	RELATIVE HUMIDITY:	39.3 %
PHANTOM:	QDOVA003-FB	CONDUCTIVITY:	2 S/m
DUT CONFIGURATION:	1160mAh bat, holster 300- 01387 nylon with clip	RELATIVE PERMITTIVITY:	54.023
DUT POSITION:	0mm - Rear Face	LIQUID TEMPERATURE:	20.7 °C
RAT:	WLAN	SCAN TYPE:	Full
FREQUENCY:	2462 MHz	DRIFT:	0.11 dB
MODULATION:	BPSK	PEAK SAR:	0.09 W/kg
DUTY CYCLE:	100 %	SAR (1g):	0.07 W/kg
0.059 0.048 0.036 0.025 0.013			

Figure 31: SAR Body Testing Results for the SC2028 at 2462 MHz.

SOFTWARE VERSION:	52.10.2(1495)	AMBIENT TEMPERATURE:	22.6 °C
DATE:	05/11/2019	RELATIVE HUMIDITY:	39.3 %
PHANTOM:	QDOVA003-FB	CONDUCTIVITY:	2 S/m
DUT CONFIGURATION:	1160mAh bat, light weight leather case	RELATIVE PERMITTIVITY:	54.023
DUT POSITION:	0mm - Rear Face	LIQUID TEMPERATURE:	20.7 °C
RAT:	WLAN	SCAN TYPE:	Full
FREQUENCY:	2462 MHz	DRIFT:	-0.06 dB
MODULATION:	BPSK	PEAK SAR:	0.04 W/kg
DUTY CYCLE:	100 %	SAR (1g):	0.02 W/kg
W/kg 0.019			

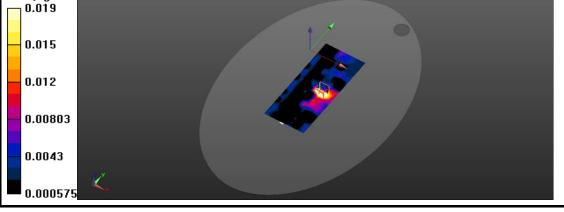


Figure 32: SAR Body Testing Results for the SC2028 at 2462 MHz.



SOFTWARE VERSION:	52.10.2(1495)	AMBIENT TEMPERATURE:	22.6 °C	
DATE:	05/11/2019	RELATIVE HUMIDITY:	39.3 %	
PHANTOM:	QDOVA003-FB	CONDUCTIVITY:	2 S/m	
DUT CONFIGURATION:	1160mAh bat, leather click fast holster	RELATIVE PERMITTIVITY:	54.023	
DUT POSITION:	0mm - Rear Face	LIQUID TEMPERATURE:	20.7 °C	
RAT:	WLAN	SCAN TYPE:	Full	
FREQUENCY:	2462 MHz	DRIFT:	0.02 dB	
MODULATION:	BPSK	PEAK SAR:	0.01 W/kg	
DUTY CYCLE:	100 %	SAR (1g):	0.01 W/kg	
0.011 0.00879 0.00688 0.00497 0.00306 0.00306				

Figure 33: SAR Body	Testing Results for the	e SC2028 at 2462 MHz.
I Iguic 55. OAN Doug	resulty results for the	, 002020 at 2402 min 12.

	50.40.0(4.405)		22.0.90
SOFTWARE VERSION:	52.10.2(1495)	AMBIENT TEMPERATURE:	22.6 °C
DATE:	05/11/2019	RELATIVE HUMIDITY:	39.3 %
PHANTOM:	QDOVA003-FB	CONDUCTIVITY:	2 S/m
DUT CONFIGURATION:	1160mAh bat, large belt clip	RELATIVE PERMITTIVITY:	54.023
DUT POSITION:	0mm - Rear Face	LIQUID TEMPERATURE:	20.7 °C
RAT:	WLAN	SCAN TYPE:	Full
FREQUENCY:	2462 MHz	DRIFT:	-0.15 dB
MODULATION:	BPSK	PEAK SAR:	0.02 W/kg
DUTY CYCLE:	100 %	SAR (1g):	0.02 W/kg
0.014 0.011 0.00784 0.00472 0.0016			

Figure 34: SAR Body Testing Results for the SC2028 at 2462 MHz.



SOFTWARE VERSION:	E2 10 2(140E)	AMBIENT TEMPERATURE:	22.6 °C
	52.10.2(1495)	-	
DATE:	05/11/2019	RELATIVE HUMIDITY:	39.3 %
PHANTOM:	QDOVA003-FB	CONDUCTIVITY:	2 S/m
DUT CONFIGURATION:	1880mAh bat, holster 300- 01387 nylon with clip	RELATIVE PERMITTIVITY:	54.023
DUT POSITION:	0mm - Rear Face	LIQUID TEMPERATURE:	20.7 °C
RAT:	WLAN	SCAN TYPE:	Full
FREQUENCY:	2462 MHz	DRIFT:	-0.04 dB
MODULATION:	BPSK	PEAK SAR:	0.06 W/kg
DUTY CYCLE:	100 %	SAR (1g):	0.05 W/kg
0.044 0.035 0.027 0.018 0.00969 0.00121			

Figure 35: SAR Body Testing Results for the SC2028 at 2462 MHz.



2.9 WLAN 2450 MHz – 802.11B 20MHz 1MBPS HEAD SAR TEST RESULTS

SOFTWARE VERSION:	52.10.2(1495)	AMBIENT TEMPERATURE:	22.1 °C
DATE:	06/04/2021	RELATIVE HUMIDITY:	23.1 %
PHANTOM:	QD 000 P40 CD	CONDUCTIVITY:	1.909 S/m
DUT CONFIGURATION:	1880mAh bat, No	RELATIVE PERMITTIVITY:	40.862
	accessories		
DUT POSITION:	Left Cheek	LIQUID TEMPERATURE:	20.3 °C
RAT:	WLAN	SCAN TYPE:	Full
FREQUENCY:	2462 MHz	DRIFT:	0.03 dB
MODULATION:	BPSK	PEAK SAR:	0.04 W/kg
DUTY CYCLE:	100 %	SAR (1g):	0.02 W/kg
W/kg 0.022 0.018 0.013 0.00876 0.00438			

Figure 36: SAR Head Testing Results for the SC2028 at 2462 MHz.

SOFTWARE VERSION:	52.10.2(1495)	AMBIENT TEMPERATURE:	22.1 °C
DATE:	06/04/2021	RELATIVE HUMIDITY:	23.1 %
PHANTOM:	QD 000 P40 CD	CONDUCTIVITY:	1.909 S/m
DUT CONFIGURATION:	1880mAh bat, No accessories	RELATIVE PERMITTIVITY:	40.862
DUT POSITION:	Left Tilt	LIQUID TEMPERATURE:	20.3 °C
RAT:	WLAN	SCAN TYPE:	Full
FREQUENCY:	2462 MHz	DRIFT:	0.20 dB
MODULATION:	BPSK	PEAK SAR:	0.02 W/kg
DUTY CYCLE:	100 %	SAR (1g):	0.02 W/kg

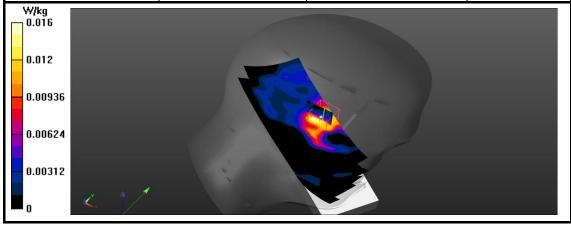


Figure 37: SAR Head Testing Results for the SC2028 at 2462 MHz.



SOFTWARE VERSION:	52.10.2(1495)	AMBIENT TEMPERATURE:	22.1 °C
DATE:	06/04/2021	RELATIVE HUMIDITY:	23.1 %
PHANTOM:	QD 000 P40 CD	CONDUCTIVITY:	1.909 S/m
DUT CONFIGURATION:	1880mAh bat, No accessories	RELATIVE PERMITTIVITY:	40.862
DUT POSITION:	Right Cheek	LIQUID TEMPERATURE:	20.3 °C
RAT:	WLAN	SCAN TYPE:	Full
FREQUENCY:	2462 MHz	DRIFT:	0.05 dB
MODULATION:	BPSK	PEAK SAR:	0.03 W/kg
DUTY CYCLE:	100 %	SAR (1g):	0.02 W/kg

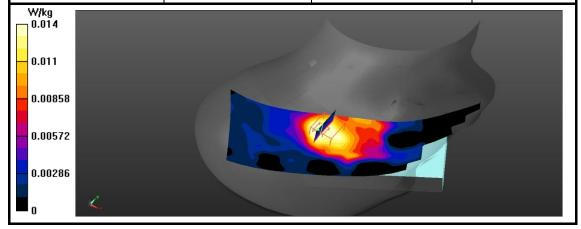


Figure 38. SAR Head	Testing Posults for the	SC2028 at 2462 MHz.
i igule 30. SAIN Heau	resulty results for the	302020 at 2402 Mil 12.

SOFTWARE VERSION:	52.10.2(1495)	AMBIENT TEMPERATURE:	22.1 °C
DATE:	06/04/2021	RELATIVE HUMIDITY:	23.1 %
PHANTOM:	QD 000 P40 CD	CONDUCTIVITY:	1.909 S/m
DUT CONFIGURATION:	1880mAh bat, No accessories	RELATIVE PERMITTIVITY:	40.862
DUT POSITION:	Right Tilt	LIQUID TEMPERATURE:	20.3 °C
RAT:	WLAN	SCAN TYPE:	Full
FREQUENCY:	2462 MHz	DRIFT:	0.05 dB
MODULATION:	BPSK	PEAK SAR:	0.02 W/kg
DUTY CYCLE:	100 %	SAR (1g):	0.01 W/kg

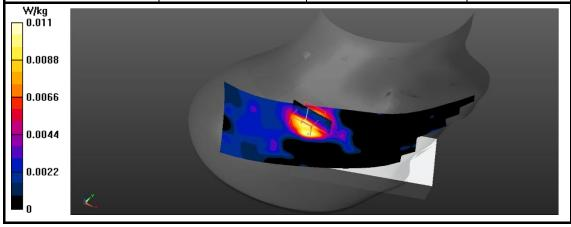


Figure 39: SAR Head Testing Results for the SC2028 at 2462 MHz.



SOFTWARE VERSION:	52.10.2(1495)	AMBIENT TEMPERATURE:	22.1 °C
		_	-
DATE:	06/04/2021	RELATIVE HUMIDITY:	23.1 %
PHANTOM:	QD 000 P40 CD	CONDUCTIVITY:	1.909 S/m
DUT CONFIGURATION:	1160mAh bat, No accessories	RELATIVE PERMITTIVITY:	40.862
DUT POSITION:	Left Cheek	LIQUID TEMPERATURE:	20.3 °C
RAT:	WLAN	SCAN TYPE:	Full
FREQUENCY:	2462 MHz	DRIFT:	0.19 dB
MODULATION:	BPSK	PEAK SAR:	0.03 W/kg
DUTY CYCLE:	100 %	SAR (1g):	0.02 W/kg
W/kg 0.020 0.016 0.012 0.00788 0.00394			

Figure 40: SAR Head Testing Results for the SC2028 at 2462 MHz.



2.10 WLAN 2450 MHz – 802.11B 20MHz 1MBPS FRONT OF FACE SAR TEST RESULTS

SOFTWARE VERSION:	52.10.2(1495)	AMBIENT TEMPERATURE:	22.4 °C	
DATE:	07/04/2021	RELATIVE HUMIDITY:	17.5 %	
PHANTOM:	QD 000 P40 CD	CONDUCTIVITY:	1.909 S/m	
DUT CONFIGURATION:	1880mAh bat, No accessories	RELATIVE PERMITTIVITY:	40.862	
DUT POSITION:	25mm Front Face	LIQUID TEMPERATURE:	20.1 °C	
RAT:	WLAN	SCAN TYPE:	Full	
FREQUENCY:	2462 MHz	DRIFT:	-0.02 dB	
MODULATION:	BPSK	PEAK SAR:	0.01 W/kg	
DUTY CYCLE:	100 %	SAR (1g):	0.01 W/kg	
W/kg 0.0042 0.00337 0.00254 0.00171 0.000876 4.51e-00				

Figure 41: SAR Head Testing Results for the SC2028 at 2462 MHz.

SOFTWARE VERSION:	52.10.2(1495)	AMBIENT TEMPERATURE:	22.4 °C
DATE:	07/04/2021	RELATIVE HUMIDITY:	17.5 %
PHANTOM:	QD 000 P40 CD	CONDUCTIVITY:	1.909 S/m
DUT CONFIGURATION:	1160mAh bat, No accessories	RELATIVE PERMITTIVITY:	40.862
DUT POSITION:	25mm Front Face	LIQUID TEMPERATURE:	20.1 °C
RAT:	WLAN	SCAN TYPE:	Full
FREQUENCY:	2462 MHz	DRIFT:	0.19 dB
MODULATION:	BPSK	PEAK SAR:	0.01 W/kg
DUTY CYCLE:	100 %	SAR (1g):	0.01 W/kg

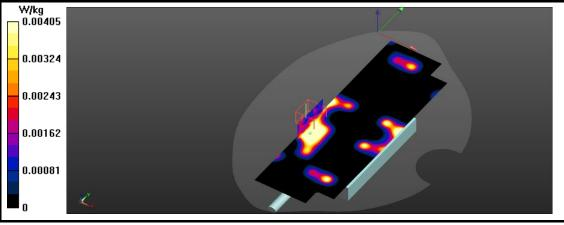


Figure 42: SAR Head Testing Results for the SC2028 at 2462 MHz.



SECTION 3

TEST EQUIPMENT USED



3.1 TEST EQUIPMENT USED

The following test equipment was used at TÜV SÜD:

Instrument Description	Manufacturer Model Type		TE Number	Cal Period (months)	Calibration Due Date
10MHz - 2.5GHz, 3W, Amplifier	Vectawave Technology	VTL5400	51	-	тυ
Signal Generator	Hewlett Packard	ESG4000A	61	12	17-Jul-2020
Attenuator (30dB, 25W)	Weinschel	46-30-34	2776	12	23-Jul-2020
Bi-directional Coupler	IndexSar Ltd	7401 (VDC0830- 20)	2414	-	ти
Thermometer	Digitron	T208	64	12	12-Jun-2020
Thermocouple (Type K)	TUV SUD	ТҮРЕ К	65	12	12-Jun-2020
Hygrometer	Rotronic	I-1000	3068	12	27-Jun-2020
Power Sensor	Rohde & Schwarz	NRV- Z1	178	12	07-Jun-2020
Power Sensor	Rohde & Schwarz	NRV- Z1	3563	12	02-Jun-2020
Dual Channel Power Meter	Rohde & Schwarz	NRVD	2979	12	07-Jun-2020
Data Acquisition Electronics	Speag	DAE 4 - SD 000 D04 BM	4689	12	25-Mar-2020
Dielectric Assessment Kit	Speag	DAK 200MHz to 20GHz	4690	-	TU
Dielectric Probe Stand	Speag	Stand	4691	-	TU
Measurement Server	Speag	DASY 5 Measurement Server	4692	-	ти
Elliptical Phantom	Speag	ELI Phantom	4699	-	TU
SAM Phantom	Speag	SAM Phantom	4703	-	TU
Dosimetric SAR Probe	Speag	EX3DV4	4700	12	13-Dec-2019
Mounting Platform for TX90XL Robot and Phantoms	Speag	MP6C-TX90XL Mounting Platform Extended	4702	-	TU
Robot	Stäubli	TX90 XL Robot	4704	-	TU
Device Holder	Speag	MD4HHTV5	3870	-	TU
835 MHz Dipole	Speag	D835V2	3857	12	11-Dec-2019
2450 MHz Dipole	Speag	D2450V2	3875	12	11-Dec-2019
Network Analyser	Keysight Technologies	E5063A	5018	12	18-Jul-2020
Electronic Calibration Module	Keysight Technologies	85093C	5188	12	18-Jul-2020
HBBL Fluid	Speag	Batch 1	N/A	Weekly	02-Dec-2019
MBBL Fluid	Speag	Batch 1	N/A	Weekly	02-Dec-2019

TU -Traceability Unscheduled



Instrument Description	Manufacturer	Model Type	TE Number	Cal Period (months)	Calibration Due Date
10MHz - 2.5GHz, 3W, Amplifier	Vectawave Technology	VTL5400	51	-	ти
Signal Generator	Hewlett Packard	ESG4000A 6		12	21-Jul-2021
Thermometer	Digitron	T208	64	12	29-Oct-2021
Thermocouple (Type K)	TUV SUD	TYPE K	65	12	29-Oct-2021
Attenuator (20dB, 10W)	Weinschel	37-20-34	482	12	14-Jan-2022
Bi-directional Coupler	IndexSar Ltd	7401 (VDC0830-20)	2414	-	TU
Power Sensor	Rohde & Schwarz	NRV- Z5	2878	12	10-Jun-2021
Power Meter	Rohde & Schwarz	NRVD	2979	12	10-Jun-2021
Hygrometer	Rotronic	I-1000	3068	12	27-Jul-2021
Power Sensor	Rohde & Schwarz	NRV-Z1	3563	12	10-Jun-2021
SAR 2450 MHz dipole	Speag	D2450V2	3875	12	10-Dec-2021
Data Acquisition Electronics	Speag	DAE 4 - SD 000 D04 BM	4689	12	8-Dec-2021
Dielectric Assessment Kit	Speag	DAK 200MHz to 20GHz	4690	-	TU
Dielectric Probe Stand	Speag	Stand	4691	-	TU
Measurement Server	Speag	DASY 5 Measurement Server	4692	-	TU
Device Holder	Speag	MD4HHTV5	3870	-	TU
Dosimetric SAR Probe	Speag	EX3DV4	4700	12	17-Dec-2021
Head Phantom	Speag	Twin Sam Phantom	4703	-	TU
Robot	Speag	TX90 XLspeag Robot	4704	-	TU
Network Analyser	Keysight Technologies	E5063A	5018	12	18-Jul-2021
Electronic Calibration Module	Keysight Technologies	85093C	5188	12	8-Jul-2021
Measurement server	Speag	DASY 6 Measurement Server	5337	-	TU
3.5 mm 2m Cable	Junkosha	MWX221-02000DMS	5425	12	22-Jun-2021
3.5 mm 2m Cable	Junkosha	MWX221-02000DMS	5429	12	22-Jun-2021
Signal Generator	Hewlett Packard	ESG4000A	61	12	21-Jul-2021
Thermometer	Digitron	T208	64	12	29-Oct-2021
HBBL Fluid	Speag	Batch 3	N/A	Weekly	13-Apr-2021

The following test equipment was used at TÜV SÜD for the additional WIFI transmitter testing:

TU -Traceability Unscheduled



3.2 TEST SOFTWARE

The following software was used to control the TÜV SÜD DASY System.

Instrument	Version Number
DASY system	52.10.2(1495)



3.3 DIELECTRIC PROPERTIES OF SIMULANT LIQUIDS

The fluid properties of the simulant fluids used during routine SAR evaluation meet the dielectric properties required KDB 865665.

The dielectric properties of the tissue simulant liquids used for the SAR testing at TÜV SÜD are as follows:-

Fluid Type and Frequency	Relative Permittivity Target (ε_r)	Relative Permittivity Measured (ε_r)	Conductivity Target (σ)	Conductivity Measured (σ)	Date	Fluid Temperature °C
HBBL- Batch 1 @835 MHz	0.91	0.93	41.55	42.96	25-10-19	20.8
HBBL- Batch 2 @835 MHz	0.91	0.92	41.55	43.12	25-10-19	20.7
MBBL- Batch 2 @835 MHz	0.98	0.99	55.21	56.27	04-11-19	21.8
MBBL- Batch 2 @2450 MHz	1.95	1.99	52.70	54.03	04-11-19	21.8
MBBL- Batch 2 @835 MHz	0.98	0.95	55.21	55.75	27-11-19	21.5
HBBL- Batch 3 @2450 MHz	1.80	1.90	39.20	40.89	06-04-21	20.3



3.4 TEST CONDITIONS

3.4.1 Test Laboratory Conditions

Ambient temperature: Within $+15^{\circ}$ C to $+35^{\circ}$ C. The actual temperature during the testing ranged from 22.1°C to 23.4°C. The actual humidity during the testing ranged from 17.5% to 41.1% RH.

3.4.2 Test Fluid Temperature Range

Frequency	Body / Head Fluid	Min Temperature °C	Max Temperature °C
835 MHz	Body	20.5	20.7
835 MHz	Head	20.8	21.8
835 MHz	Body	21.8	21.8
2450 MHz	Body	20.7	20.7
2450 MHz	Head	20.1	20.3

3.4.3 SAR Drift

The SAR Drift was within acceptable limits during scans. The maximum SAR Drift was recorded as 0.21 dB for head and 0.18 dB for body. The measurement uncertainty budget for this assessment includes the maximum SAR Drift figures.



3.5 MEASUREMENT UNCERTAINTY

Head, Full SAR Measurements, 300 MHz to 3 GHz Using Probe EX3DV4 - SN3759

Source of Uncertainty	Uncertainty ± %	Probability distribution	Div	с _і (1g)	Standard Uncertainty ± % (1g)	V _{i (} V _{eff)}
Measurement System						
Probe calibration	6.0	N	1.00	1.00	6.0	Infinity
Axial Isotropy	4.7	R	1.73	0.70	1.9	Infinity
Hemispherical Isotropy	9.6	R	1.73	0.70	3.9	Infinity
Boundary effect	1.0	R	1.73	1.00	0.6	Infinity
Linearity	4.7	R	1.73	1.00	2.7	Infinity
System Detection limits	1.0	R	1.73	1.00	0.6	Infinity
Modulation response	2.4	R	1.73	1.00	1.4	Infinity
Readout electronics	0.3	N	1.00	1.00	0.3	Infinity
Response time	0.8	R	1.73	1.00	0.5	Infinity
Integration time	2.6	R	1.73	1.00	1.5	Infinity
RF ambient noise	3.0	R	1.73	1.00	1.7	Infinity
RF ambient reflections	3.0	R	1.73	1.00	1.7	Infinity
Probe positioner	0.4	R	1.73	1.00	0.2	Infinity
Probe positioning	2.9	R	1.73	1.00	1.7	Infinity
Max SAR Evaluation	2.0	R	1.73	1.00	1.2	Infinity
Test sample related						
Device Positioning	2.9	N	1.00	1.00	2.9	145
Device Holder	3.6	N	1.00	1.00	3.6	5
Input Power and SAR Drift	5.0	R	1.73	1.00	2.9	Infinity
Phantom and Setup						
Phantom uncertainty	6.1	R	1.73	1.00	3.5	Infinity
SAR Correction	1.9	R	1.73	1.00	1.1	Infinity
Liquid conductivity Meas.	2.5	R	1.73	0.78	1.1	Infinity
Liquid Permittivity Meas.	2.5	R	1.73	0.23	0.3	Infinity
Temp. Unc. Conductivity	3.4	R	1.73	0.78	1.5	Infinity
Temp. Unc. Permittivity	0.4	R	1.73	0.23	0.1	Infinity
Combined Standard Uncertain	ty	RSS			11.1	361
Expanded Standard Uncertainty		K=2			22.2	



Source of Uncertainty	Uncertainty ± %	Probability distribution	Div	с _і (1g)	Standard Uncertainty ± % (1g)	V _{i (} V _{eff)}
Measurement System						
Probe calibration	6.0	Ν	1.00	1.00	6.0	Infinity
Axial Isotropy	4.7	R	1.73	0.70	1.9	Infinity
Hemispherical Isotropy	9.6	R	1.73	0.70	3.9	Infinity
Boundary effect	1.0	R	1.73	1.00	0.6	Infinity
Linearity	4.7	R	1.73	1.00	2.7	Infinity
System Detection limits	1.0	R	1.73	1.00	0.6	Infinity
Modulation response	2.4	R	1.73	1.00	1.4	Infinity
Readout electronics	0.3	N	1.00	1.00	0.3	Infinity
Response time	0.8	R	1.73	1.00	0.5	Infinity
Integration time	2.6	R	1.73	1.00	1.5	Infinity
RF ambient noise	3.0	R	1.73	1.00	1.7	Infinity
RF ambient reflections	3.0	R	1.73	1.00	1.7	Infinity
Probe positioner	0.4	R	1.73	1.00	0.2	Infinity
Probe positioning	2.9	R	1.73	1.00	1.7	Infinity
Max SAR Evaluation	2.0	R	1.73	1.00	1.2	Infinity
Test sample related						
Device Positioning	2.9	Ν	1.00	1.00	2.9	145
Device Holder	3.6	N	1.00	1.00	3.6	5
Input Power and SAR Drift	5.0	R	1.73	1.00	2.9	Infinity
Phantom and Setup						
Phantom uncertainty	6.1	R	1.73	1.00	3.5	Infinity
SAR Correction	1.9	R	1.73	1.00	1.1	Infinity
Liquid conductivity Meas.	2.5	R	1.73	0.78	1.1	Infinity
Liquid Permittivity Meas.	2.5	R	1.73	0.23	0.3	Infinity
Temp. Unc. Conductivity	3.4	R	1.73	0.78	1.5	Infinity
Temp. Unc. Permittivity	0.4	R	1.73	0.23	0.1	Infinity
Combined Standard Uncerta	inty	RSS			11.1	361
Expanded Standard Uncertainty		K=2			22.2	

Body, Full SAR Measurements, 300 MHz to 3 GHz Using Probe EX3DV4 - SN3759



SECTION 4

PHOTOGRAPHS



4.1 TEST POSITIONAL PHOTOGRAPHS




Figure 36 Left Cheek - 1880 mAh battery



Figure 37 Left Tilt- 1880 mAh battery

COMMERCIAL-IN-CONFIDENCE





Figure 38 Right Cheek - 1880 mAh battery



Figure 39 Right Tilt - 1880 mAh battery






Figure 40 Left Tilt - 1160 mAh battery



Figure 41 Front of face PTT - 1160 mAh battery 25mm seperation distance





Figure 42 Front of Face PTT - 1880 mAh battery 25mm seperation distance



Figure 43 Rear face - 1160 mAh battery with large clip

COMMERCIAL-IN-CONFIDENCE





Figure 44 Rear face - 1160 mAh battery with Nylon Holster and RSM



Figure 45 Rear face - 1160 mAh battery with Leather click fast holster

COMMERCIAL-IN-CONFIDENCE






Figure 46 Rear face - 1160 mAh battery with Nylon Holster and belt clip

¥ 2



Figure 47 Rear face - 1880 mAh battery with Light weight leather case