

# 9. SETUP PHOTOS

## ANTENNA PORT



Page 30 of 38

## **RADIATED EMISSION FOR PORTABLE CONFIGURATION – X ORIENTATION**



Page 31 of 38

#### **RADIATED EMISSION FOR PORTABLE CONFIGURATION – Y ORIENTATION**



Page 32 of 38

## **RADIATED EMISSION FOR PORTABLE CONFIGURATION – Z ORIENTATION**



Page 33 of 38

# RADIATED EMISSION BELOW 30 MHz



Page 34 of 38




Page 35 of 38

# **RADIATED EMISSION ABOVE 30 MHz**




Page 36 of 38





UL VERIFICATION SERVICES INC 47173 BENICIA STREET, FREMONT, CA 94538, USA This report shall not be reproduced except in full, without the written approval of UL Verification Services Inc..

Page 37 of 38



END OF REPORT

UL VERIFICATION SERVICES INC 47173 BENICIA STREET, FREMONT, CA 94538, USA This report shall not be reproduced except in full, without the written approval of UL Verification Services Inc.. FORM NO: CCSUP4701I FAX: (510) 661-0888 This report shall not be reproduced except in full, without the written approval of UL Verification Services Inc..

Page 38 of 38