
# 9. SETUP PHOTOS

#### **ANTENNA PORT**



Page 32 of 40


#### **RADIATED EMISSION FOR PORTABLE CONFIGURATION – X ORIENTATION**



UL VERIFICATION SERVICES INC 47173 BENICIA STREET, FREMONT, CA 94538, USA This report shall not be reproduced except in full, without the written approval of UL Verification Services Inc.. FORM NO: CCSUP4701I TEL: (510) 771-1000 FAX: (510) 661-0888 This report shall not be reproduced except in full, without the written approval of UL Verification Services Inc..


Page 33 of 40

#### **RADIATED EMISSION FOR PORTABLE CONFIGURATION – Y ORIENTATION**



Page 34 of 40

#### **RADIATED EMISSION FOR PORTABLE CONFIGURATION – Z ORIENTATION**




Page 35 of 40

## RADIATED EMISSION BELOW 30 MHz




UL VERIFICATION SERVICES INC 47173 BENICIA STREET, FREMONT, CA 94538, USA This report shall not be reproduced except in full, without the written approval of UL Verification Services Inc.. FORM NO: CCSUP4701I TEL: (510) 771-1000 FAX: (510) 661-0888 This report shall not be reproduced except in full, without the written approval of UL Verification Services Inc..

Page 36 of 40





Page 37 of 40

### **RADIATED EMISSION ABOVE 30 MHz**




Page 38 of 40





Page 39 of 40



END OF REPORT

Page 40 of 40