

# **External Photos**


## Test model: NINA-W106

TOP VIEW OF EUT





# BOTTOM VIEW OF EUT







BACK VIEW OF EUT






## **RIGHT VIEW OF EUT**










TOP VIEW OF EUT

#### Series model: NINA-W136





## BACK VIEW OF EUT






# **RIGHT VIEW OF EUT**







BOTTOM VIEW OF EUT




TOP VIEW OF EUT





# BACK VIEW OF EUT






RIGHT VIEW OF EUT






BOTTOM VIEW OF EUT





TOP VIEW OF EUT

Series model: NINA-B226



BACK VIEW OF EUT





# RIGHT VIEW OF EUT

