



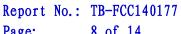
Appendix IV EUT Internal Photographs

Photo 9 Internal of EUT



Photo 10 Internal of EUT







Page: 8 of 14

Photo 11 Appearance of PCB





Photo 12 Appearance of PCB



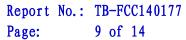




Photo 13 Appearance of PCB



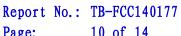


Photo 14 Appearance of PCB







Page: 10 of 14

Photo 15 Appearance of PCB





Photo 16 Appearance of PCB



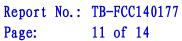




Photo 17 Appearance of PCB





Photo 18 Appearance of PCB



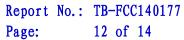





Photo 19 Appearance of Screen and Battery



WiFi (2.4G) Antenna

Photo 20 Appearance of Screen and Battery

