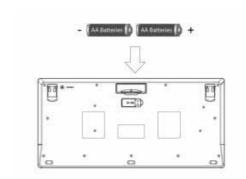
MANUAL

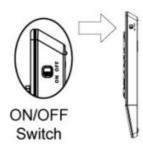
FEATURES

- 1. Bluetooth RF wireless technology.
- 2. working distance of 2.4GHz wireless transmission is up to 10 meter.
- 3. GlidePoint touchpad which eliminates use of a mouse
- 4. 13 Multimedia and Internet Hotkeys for easy access
- 5 .Elegant and slim design with a dark piano finish
- 6. Soft and quiet membrane keys for faster typing
- 7. Fully functional as a full regular keyboard in a compact size

Installation

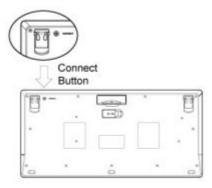
Open the battery cover under the keyboard and place 2 AA batteries inside. Then close the battery compartment cover.





Power the keyboard switching it "ON". The power switch is found on the night edge of the keyboard.

Press the "connect" button for 1 seconds then release. The connect button is found at the back of the keyboard. Connection be successful once the LED light of the receiver will stop blinking.



FCC NOTE: THE MANUFACTURER IS NOT RESPONSIBLE FOR ANY RADIO OR TV INTERFERENCE CAUSED BY UNAUTHORIZED MODIFICATIONS TO THIS EQUIPMENT. SUCH MODIFICATIONS COULD VOID THE USER'S AUTHORITY TO OPERATE THE EQUIPMENT.

This device complies with Part 15 of the FCC Rules. Operation is subject to the following two conditions:1. This device may not cause harmful interference, and 2. This device must accept any interference received, including interference that may cause undesired operation.