

## PHOTOGRAPHS OF THE TEST CONFIGURATION

## CONDUCTED EMISSION TEST-Mode B






Reference No.: RFBUUY-WTW-P20100130 Page No. 1 / 4



## CONDUCTED EMISSION TEST-Mode C





Reference No.: RFBUUY-WTW-P20100130 Page No. 2 / 4



RADIATED EMISSION TEST-Mode A <a href="#"><Frequency Range below 1GHz></a>







Reference No.: RFBUUY-WTW-P20100130 Page No. 3 / 4



## RADIATED EMISSION TEST-Mode A <Frequency Range above 1GHz>





Reference No.: RFBUUY-WTW-P20100130 Page No. 4 / 4