# ANTENNA TEST REPORT

**Product:** PCB antenna

**Brand:** Fanstel

Model: PCB

**Model Difference:** N/A

**Applicant:** Fanstel Corporation, Taipei

Address: 10F-10, No. 79, Sec. 1, Hsin Tai Wu Rd.,

Hsi-Chih, New Taipei City 221 Taiwan

### **Test Performed by:**

### **International Standards Laboratory**

<LT Lab.>
\*Address:

No. 120, Lane 180, San Ho Tsuen, Hsin Ho Rd. Lung-Tan Hsiang, Tao Yuan County 325, Taiwan \*Tel: 886-3-407-1718; Fax: 886-3-407-1738

Barry lee

Report No.: ISL-21LR066ANT

Issue Date : 2021/04/01

Test By:

Test results given in this report apply only to the specific sample(s) tested and are traceable to national or international standard through calibration of the equipment and evaluating measurement uncertainty herein.

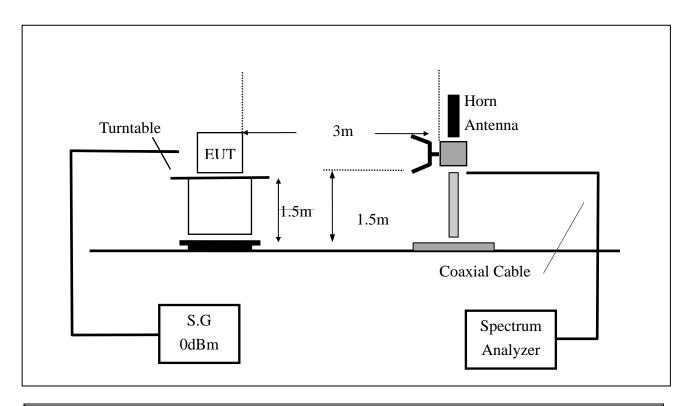
This report MUST not be used to claim product endorsement by TAF, NEMKO or any agency of the Government.

This test report shall not be reproduced except in full, without the written approval of International Standards Laboratory.

Page: 1 of 6



# 1. Test SET-UP (Block Diagram of Configuration)



Measurement Equipment Used:								
EQUIPMENT	MFR	MODEL	SERIAL	LAST	CAL DUE.			
TYPE		NUMBER	NUMBER	CAL.				
Spectrum Analyzer	Agilent	N9010A	MY52100117	09/20/2020	09/20/2021			
Horn antenna	EM	EM-AH-10180	2011090207	11/23/2020	11/23/2021			
Signal Generator	R&S	SMU200A	102330	01/03/2021	01/03/2022			



## 2. EUT Photo

Figure 1 **2.4G Antenna** 





Figure 2





#### Test Result

#### 2.4G Antenna

Maximum gain test result:					
Maximum antenna Gain	= -3.37 dBi				

Antenna Gain	2400	2450	2500	Unit
	-3.39	-3.37	-4.76	dBi

Figure 1. 2.4G Antenna 2400MHz

Figure 2. 2.4G Antenna 2450MHz

Figure 3. 2.4G Antenna 2500MHz





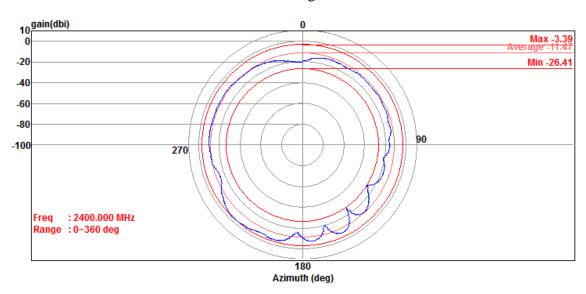


Figure 2

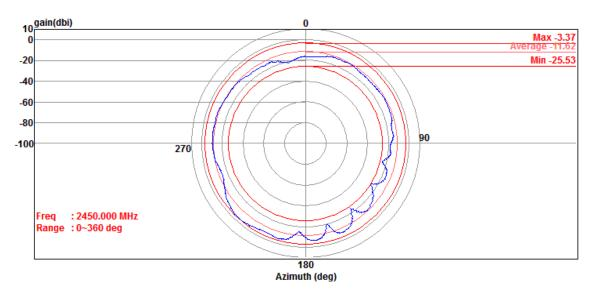




Figure 3

