

11. SETUP PHOTOS


ANTENNA PORT CONDUCTED RF MEASUREMENT SETUP



Page 88 of 91


RADIATED RF MEASUREMENT SETUP (EUT with PCB antenna)






Page 89 of 91

RADIATED RF MEASUREMENT SETUP (EUT with Monopole antenna)






Page 90 of 91

POWERLINE CONDUCTED EMISSIONS MEASUREMENT SETUP





END OF REPORT

Page 91 of 91

COMPLIANCE CERTIFICATION SERVICESFORM NO: CCSUP4701C47173 BENICIA STREET, FREMONT, CA 94538, USATEL: (510) 771-1000FAX: (510) 661-0888This report shall not be reproduced except in full, without the written approval of CCS.