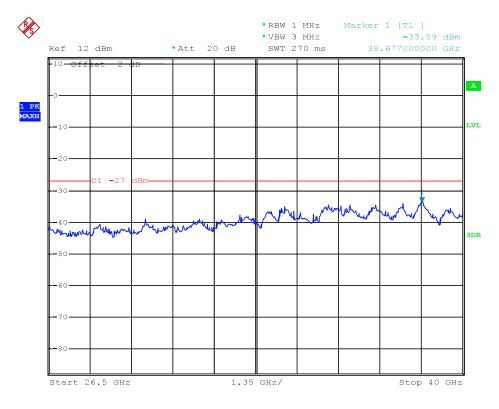
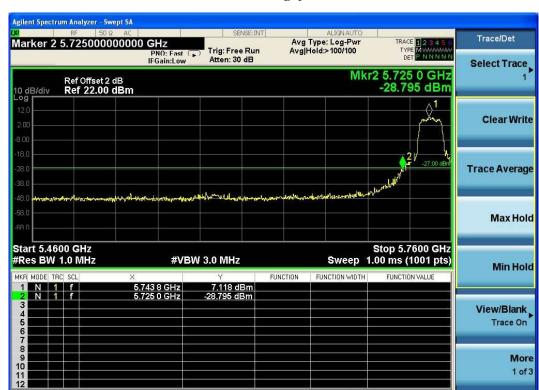


(Plot 4.9.2 C6: Channel 48: 5240MHz @ 802.11n HT20)

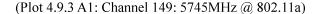


(Plot 4.9.2 C7: Channel 48: 5240MHz @ 802.11n HT20)

Model: ARNEL904U1



Test Plots: Conducted Undesirable Emissions and Band Edge for 5725-5850GHz



STATUS



(Plot 4.9.3 A2: Channel 149: 5745MHz @ 802.11a)



(Plot 4.9.3 A3: Channel 149: 5745MHz @ 802.11a)



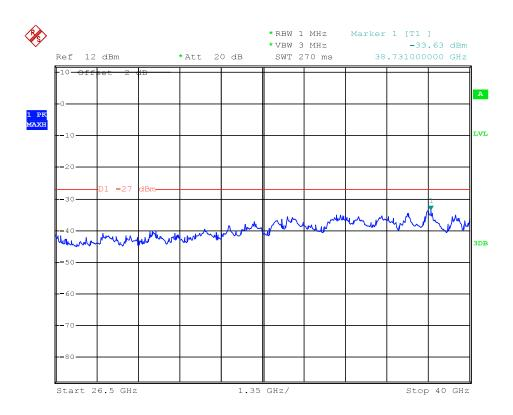
(Plot 4.9.3 A4: Channel 149: 5745MHz @ 802.11a)



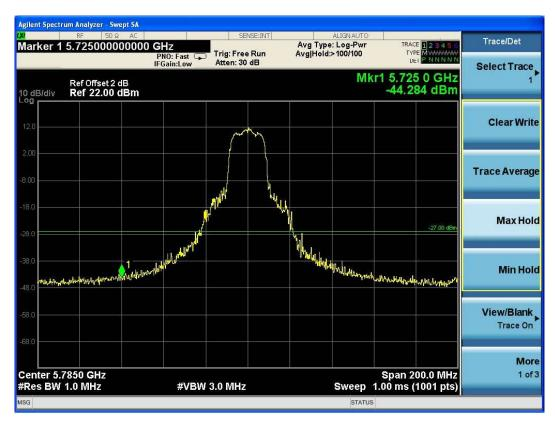
(Plot 4.9.3 A5: Channel 149: 5745MHz @ 802.11a)



(Plot 4.9.3 A6: Channel 149: 5745MHz @ 802.11a)



(Plot 4.9.3 A7: Channel 149: 5745MHz @ 802.11a)



(Plot 4.9.3 B1: Channel 157: 5785MHz @ 802.11a)



(Plot 4.9.3 B2: Channel 157: 5785MHz @ 802.11a)



(Plot 4.9.3 B3: Channel 157: 5785MHz @ 802.11a)



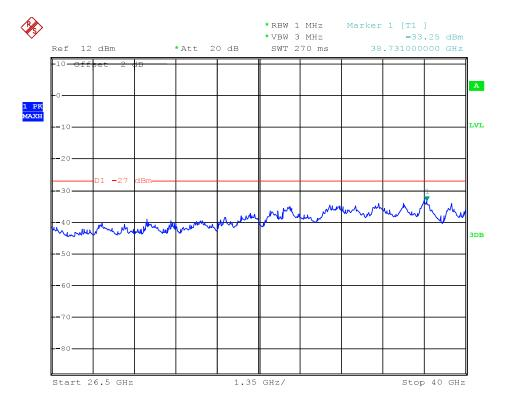
(Plot 4.9.3 B4: Channel 157: 5785MHz @ 802.11a)



(Plot 4.9.3 B5: Channel 157: 5785MHz @ 802.11a)



(Plot 4.9.3 B6: Channel 157: 5785MHz @ 802.11a)



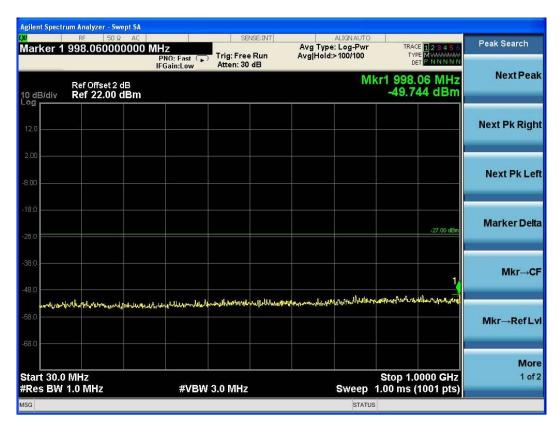
(Plot 4.9.3 B7: Channel 157: 5785MHz @ 802.11a)



(Plot 4.9.3 C1: Channel 165: 5825MHz @ 802.11a)



(Plot 4.9.3 C2: Channel 165: 5825MHz @ 802.11a)



(Plot 4.9.3 C3: Channel 165: 5825MHz @ 802.11a)



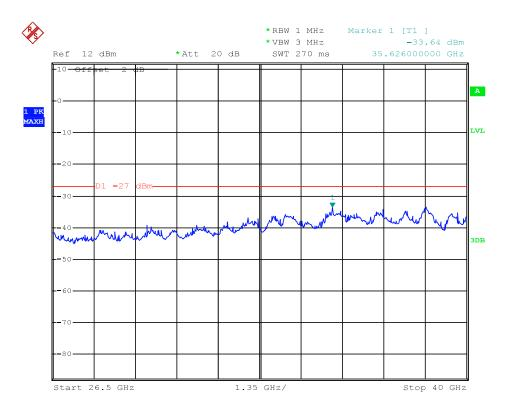
(Plot 4.9.3 C4: Channel 165: 5825MHz @ 802.11a)



(Plot 4.9.3 C5: Channel 165: 5825MHz @ 802.11a)



(Plot 4.9.3 C6: Channel 165: 5825MHz @ 802.11a)



(Plot 4.9.3 C7: Channel 165: 5825MHz @ 802.11a)



(Plot 4.9.4 A1: Channel 149: 5745MHz @ 802.11n HT20)



(Plot 4.9.4 A2: Channel 149: 5745MHz @ 802.11n HT20)



(Plot 4.9.4 A3: Channel 149: 5745MHz @ 802.11n HT20)



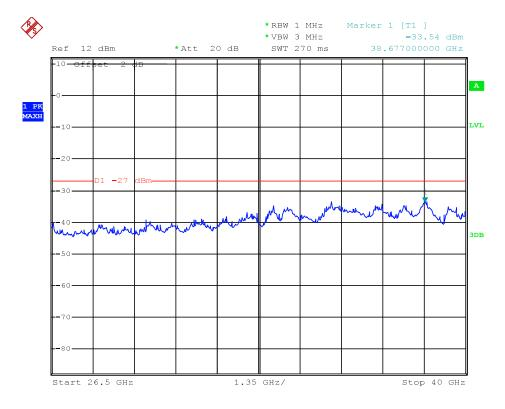
(Plot 4.9.4 A4: Channel 149: 5745MHz @ 802.11n HT20)



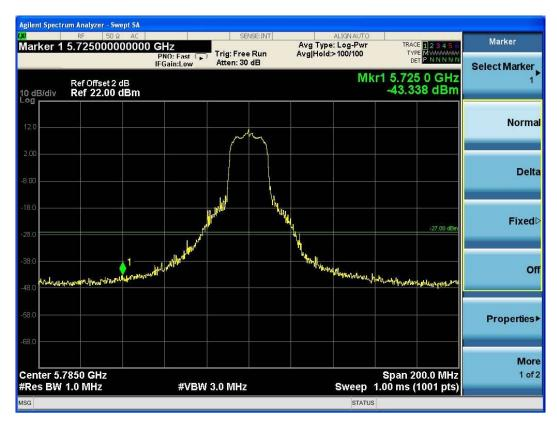
(Plot 4.9.4 A5: Channel 149: 5745MHz @ 802.11n HT20)



(Plot 4.9.4 A6: Channel 149: 5745MHz @ 802.11n HT20)



(Plot 4.9.4 A7: Channel 149: 5745MHz @ 802.11n HT20)



(Plot 4.9.4 B1: Channel 157: 5785MHz @ 802.11n HT20)



(Plot 4.9.4 B2: Channel 157: 5785MHz @ 802.11n HT20)



(Plot 4.9.4 B3: Channel 157: 5785MHz @ 802.11n HT20)



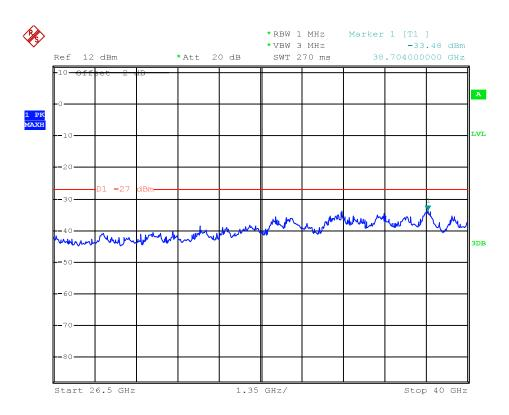
(Plot 4.9.4 B4: Channel 157: 5785MHz @ 802.11n HT20)



(Plot 4.9.4 B5: Channel 157: 5785MHz @ 802.11n HT20)



(Plot 4.9.4 B6: Channel 157: 5785MHz @ 802.11n HT20)



(Plot 4.9.4 B7: Channel 157: 5785MHz @ 802.11n HT20)



(Plot 4.9.4 C1: Channel 165: 5825MHz @ 802.11n HT20)



(Plot 4.9.4 C2: Channel 165: 5825MHz @ 802.11n HT20)



(Plot 4.9.4 C3: Channel 165: 5825MHz @ 802.11n HT20)



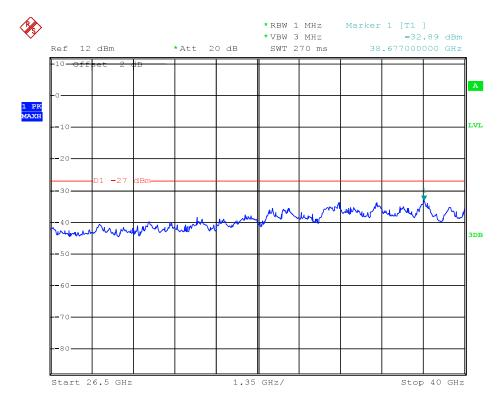
(Plot 4.9.4 C4: Channel 165: 5825MHz @ 802.11n HT20)



(Plot 4.9.4 C5: Channel 165: 5825MHz @ 802.11n HT20)



(Plot 4.9.4 C6: Channel 165: 5825MHz @ 802.11n HT20)



(Plot 4.9.4 C7: Channel 165: 5825MHz @ 802.11n HT20)