
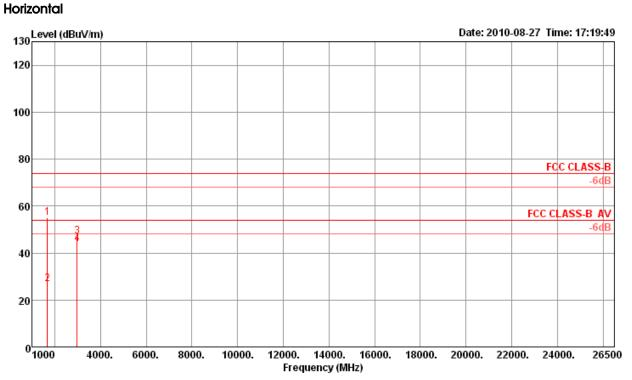


Appendix D. Co-location Report



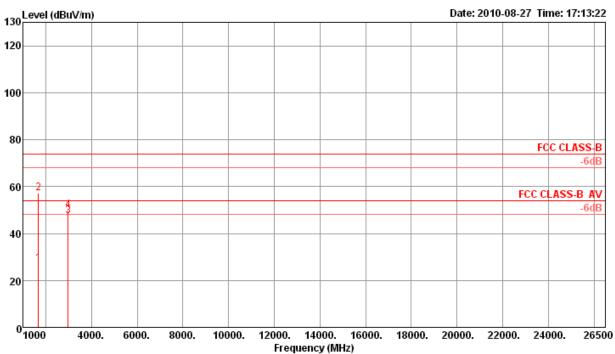
1. Results of Radiated Emissions for Co-located





	Freq	Level	Limit Line			Cable PreampAntenna Loss Factor Factor		T/Pos	A/Pos	Remark	Pol/Phase	
_	MHz	dBuV/m	dBuV/m	dB	dBuV	dB	dB	dB/m	deg	Cm		
2 3	1674.10 1674.10 2984.38 2984.40	26.74 46.99	54.00 74.00	-27.26 -27.01	33.17 49.12	2.35 3.21	34.90 34.90 35.19 35.19	26.12 29.85	81 81 137 137	100 100	Peak Average Peak Average	HOR IZONTAL HOR IZONTAL HOR IZONTAL HOR IZONTAL





		Freq	Level	Limit Line			Cable PreampAntenna Loss Factor Factor		T/Pos	A/Pos Remark		Pol/Phase		
	_	MHz	dBuV/m	dBuV/m	dB	dBuV	dB	dB	dB/m	deg	Cm			
$\frac{1}{2}$	D	1673.92 1674.12								211 211		Average Peak	VERTICAL VERTICAL	
3	a	<u>2984.04</u> 2984.35	47.61 49.86	54.00 74.00	-6.39 -24.14	<u>49.74</u> 51.99	<u>3.21</u> 3.21	<u>35.19</u> 35.19	<u>29.85</u> 29.85	<u>83</u> 83		<u>Average</u> Peak	VERTICAL VERTICAL	

Vertial