
APPENDIX I - PHOTOGRAPHS OF TEST SETUP

Conducted Emission Set Up Photo





Page 127 Rev.00



Radiated Emission Set up Photos


For PCB Antenna:





Page 128 Rev.00

For Dipole Antenna:





Page 129 Rev.00