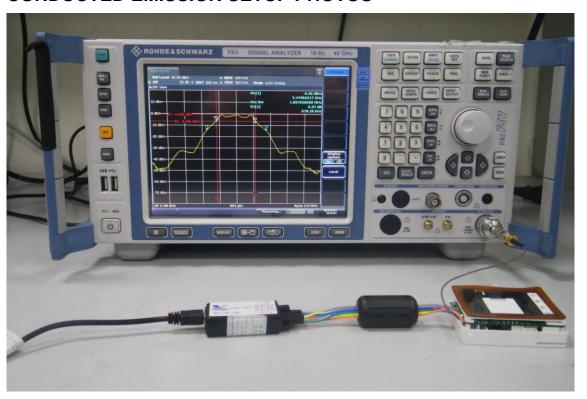


#### FCC ID: WQJ-BTPAYMINI


## **APPENDIX I** PHOTOGRAPHS OF TEST SETUP **CONDUCTED EMISSION SETUP PHOTOS**




Page 29 Rev. 00

# **Radiated Emission Set up Photos**


### 9kHz ~ 30MHz





Page 30 Rev. 00

#### 30MHz ~ 1GHz





Page 31 Rev. 00

# **Powerline Conducted Emissions Setup Photos**





Page 32 Rev. 00