



# Photograph No.1 Base station WiN7025 internal view



Photograph No.2 Base station WiN7025 main PCB close view



Photograph No.3 Base station WiN7025 main PCB front view



Photograph No.4 Main PCB second side view with GPS and CPU boards



Photograph No.5 Main PCB second side view without GPS and CPU boards

# Photograph No.6 GPS card front view






Photograph No.7 GPS card second side view


# Photograph No.8 CPU card front view



Photograph No.9 CPU card second side view with flash memory card removed



# Photograph No.10 Power supply front view







# Photograph No.11 Power supply second side view

# Photograph No.12 RF module front view






# Photograph No.13 RF module second side view



Photograph No.14 RF module front view with shield removed

# Photograph No.15 RF module PCB front view





# Photograph No.16 RF module PCB second side view