## 10.PHOTOGRAPHS

## 10.1.Photos of Conducted Emission Measurement



FRONT VIEW OF CONDUCTED MEASUREMENT



BACK VIEW OF CONDUCTED MEASUREMENT


## 10.2. Photos of Radiated Measurement at Semi-Anechoic Chamber

10.2.1. Frequency Range 30MHz-1GHz

Test Position: Stand







Test Position: Lying

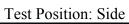







10.2.2. Frequency Range Above 1GHz Test Position: Stand







Test Position: Lying







## 10.3.Photo of Section RF Conducted Measurement

