EUT Internal Photos




Figure 19 Internal View (Removed Cover)





Figure 20 Internal View (Removed Main Board)


Figure 21 Internal View (Removed Heat-Sink and Fan)








Figure 23 Internal View (Main Board, Back View)



Personal Computer



Figure 25 Internal View (Fan)



 Internal View (SSD, Front View

 Internal View (SSD, Front View

Figure 27 Internal View (SSD, Back View)




Figure 26 Internal View (SSD, Front View)



30

07

02

08

09

20

20

OL

Figure 28 Internal View (Memory, Front View)

Figure 29 Internal View (Memory, Back View)








Figure 31 Internal View (WLAN Combo Module, Back View)





Figure 33 Internal View (NFC Module, Back View)




Figure 34 Internal View (NFC Antenna, Front View)



Figure 35 Internal View (NFC Antenna, Back View)

