



MPE Report

: CASTLES TECHNOLOGY CO., LTD. Applicant

: POS Terminal **Product Type**

Trade Name : CASTLES TECHNOLOGY

Model Number : UPT1000M

: ANSI / IEEE Std. C95.1-1992 / IEEE Std. 1528-2013 Test Specification

47 CFR § 2.1091 / 47 CFR § 1.1310

Received Date : May 27, 2019 Test Period : Jun. 03, 2019 : Jul. 03, 2019 Issue Date

Issue by

Approved By : Edison Hu (Edison Hu) Tested By

A Test Lab Techno Corp.

No. 140-1, Changan Street, Bade District,

Taoyuan City 33465, Taiwan (R.O.C.)

Tel: +886-3-2710188 / Fax: +886-3-2710190

Taiwan Accreditation Foundation accreditation number: 1330

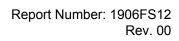
Test Firm MRA designation number: TW0010

Note:

- 1. The test results are valid only for samples provided by customers and under the test conditions described in this
- 2. This report shall not be reproduced except in full, without the written approval of A Test Lab Technology Corporation.
- 3. The relevant information is provided by customers in this test report. According to the correctness, appropriateness or completeness of the information provided by the customer, if there is any doubt or error in the information which affects the validity of the test results, the laboratory does not take the responsibility.



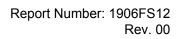






Revision History

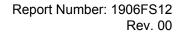
Rev.	Issue Date	Revisions	Revised By
00	Jul. 03, 2019	Initial Issue	Shelly Chen





Contents

1.	Reference Testing Standards	.4
2.	Description of Equipment under Test (EUT)	.4
3.	Human Exposure Assessment	.5
4.	RF Output Power	.6
5	Test Result	7





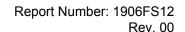
1. Reference Testing Standards

Standard	Description	Version
	American National Standard safety levels with respect to human exposure to radio frequency electromagnetic fields, 300 KHz to 100 GHz, New York.	2005

2. Description of Equipment under Test (EUT)

Applicant	CASTLES TECHNOLOGY CO., LTD. 6F., No.207-5, Sec. 3, Beixin Rd., Xindian Distric, New Taipei City 23143, Taiwan						
Manufacturer	CASTLES TECHNOLOGY CO., LTD. 6F., No.207-5, Sec. 3, Beixin Rd., Xindian Distric, New Taipei City 23143, Taiwan						
Product Type	POS Terminal						
Trade Name	CASTLES TECHNOLOGY						
Model Number	UPT1000M						
FCC ID	WIYUPT1000-MI						
Frequency Range	Operate Band	Frequency Range (MHz)					
, request, range	Bluetooth BR/EDR	2402 - 2480					
Antenna Information	Туре	Max. Gain (dBi)					
	Dipole antenna	1.29					
Antenna Delivery	1TX						
RF Evaluation	0.002 mW/cm ²						
Operate Temp. Range	perate Temp. Range -20 ~ +65°C						

The above equipment was tested by A Test Lab Techno Corp. For compliance with the requirements set forth in 47 CFR \S 2.1091 / 47 CFR \S 1.1310. The results of testing in this report apply only to the product/system, which was tested. Other similar equipment will not necessarily produce the same results due to production tolerance and measurement uncertainties





3. Human Exposure Assessment

Due to the design and installation of this product, it is not possible to conduct SAR evaluation. This is because client either manufactures or supplies the antenna(s) that will be used in the installation of this product. Therefore, this product will be evaluated as a mobile device per 47 CFR § 1.1310 titled "Radiofrequency radiation exposure limits", generally referred to as MPE limits.

In 47 CFR § 2.1091, paragraph (b) defines a mobile device as "a transmitting device designed to be used in other than fixed locations and to generally be used in such a way that a separation distance of at least 20 cm is normally maintained between the transmitter's radiating structure(s) and the body of the user or nearby persons. " This product is intended to be installed into a vehicle such that the unit is physically secured at one location. In the installation guide supplied with the product,

Client has made the following statement: "IMPORTANT: To meet the FCC's RF Exposure Guidelines, the antenna should be installed so there is at least 20 cm of separation between the body of the user and nearby persons and the antenna". Based on the installation of the transceiver and the antenna, the transmitters radiating structure is more than 20 cm from the user. Thus, this product is a "mobile device" as defined in section § 2.1091 paragraph (b).

Exposure evaluation

$$S = \frac{PG}{4\pi R^2}$$

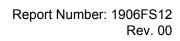
Where

S: power density

P: power input to the antenna

G: power gain of the antenna in the direction of interest relative to an isotropic radiator.

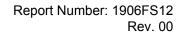
R: distance to the center of radiation of the antenna.





4. RF Output Power

Operate Band	Frequency (MHz)	Packet Type	Average Conducted power (dBm)			
		DH1	8.37			
	2402.0	DH3	8.37			
		DH5	8.44			
Bluetooth BR	2441.0	DH1	8.94			
		DH3	9.00			
GFSK		DH5	9.06			
		DH1	8.61			
	2480.0	DH3	8.65			
		DH5	8.76			
		DH1	5.70			
	2402.0	DH3	5.71			
		DH5	5.74			
Bluetooth EDR	2441.0	DH1	5.52			
		DH3	5.58			
π /4-DQPSK		DH5	5.60			
	2480.0	DH1	5.61			
		DH3	5.64			
		DH5	5.65			
		DH1	5.71			
	2402.0	DH3	5.73			
		DH5	5.81			
Bluetooth EDR	2441.0	DH1	6.01			
		DH3	6.23			
8DPSK		DH5	6.35			
		DH1	5.62			
	2480.0	DH3	5.66			
		DH5	5.75			





5. Test Result

Antenna	Band	Test mode/ RB/ Data rate	Frequency (MHz)	Limit (mw)/cm ²	Distance [R] (cm)	max tune-up Power [P] (dBm)	ANT Gain (dBi)	Numeric Gain [G]	Duty Cycle	Power with Duty cycle [TP] (mW)	Power Density [S] (mw)/cm²
Bluetooth Antenna	Bluetooth BR	oth 1M	2402.0	1	20	9.50	1.29	1.35	1	12.03	0.002
			2441.0	1	20	9.50	1.29	1.35	1	12.03	0.002
			2480.0	1	20	9.50	1.29	1.35	1	12.03	0.002
	Bluetooth EDR	2M/3M	2402.0	1	20	6.50	1.29	1.35	1	6.03	0.001
			2441.0	1	20	6.50	1.29	1.35	1	6.03	0.001
			2480.0	1	20	6.50	1.29	1.35	1	6.03	0.001

Note:

- 1. Mobile or fixed location transmitters, minimum separation distance is 20 cm, even if calculations indicate MPE distance is less.
- 2. The Numeric Gain calculated by 10^(ant. Gain(dBi) /10).

---END---