


#### **Power Line Conducted Emissions**




### **Power Line Conducted Emissions**



Radiated Emissions at 3 m, 30 - 1000 MHz



Radiated Emissions at 3 m, 30 - 1000 MHz



Radiated Emissions at 3 m, Above 1 GHz

