Warrantv

For Warranty Information and the most up-to-date version of this User's Guide, go to: www.iLiveElectronics.com

Contact Information

Email Support: prodinfo@dpiinc.com Email Parts: partsinfo@dpiinc.com

Phone Support: 1-888-999-4215 Website: www.iLiveElectronics.com

Warnings and Precautions

- WARNING: To prevent fire or shock hazards, do not expose this unit to rain or moisture.
- WARNING: Do not place the unit on top of any soft, porous, or sensitive surfaces to avoid damaging the surface. Use a protective barrier between the unit and surface to protect the surface.
 - WARNING: Where the mains plug or appliance coupler is used as the disconnect device such disconnect device shall remain readily operable
 - Note: This device uses an internal rechargeable lithium-ion battery that should last the lifetime of the device. If you suspect your battery may be dead after several attempts to charge, please contact 1-888-999-4215 for support.
 - Never disassemble the unit or attempt to remove the battery as that could cause leakage of an electrolytic substance.

FCC Note: This device complies with Part 15 of the FCC Rules. Operation is subject to the following two conditions: (1) this device may not cause harmful interference, and (2) this device must accept any interference received, including interference that may

cause undesired operation. The manufacturer is not responsible for any radio or TV interference caused by unauthorized modifications to this equipment. Such modifications could void the user's authority to operate the equipment.

Pairing a Bluetooth Device

- Turn on the unit using the **Power** switch. The **Pairing**/ Line In Indicator will flash blue guickly.
- Press and hold the **Pair** button until a beep sounds. When pairing, remain within 3 feet of the unit.
- Using the native controls on your Bluetooth device, select the "DS-1116" in your Bluetooth settings to pair. If your device requests a password, enter the default password "0000". Refer to the user's
- manual for your specific device for instructions on pairing and connecting Bluetooth devices.
- When successfully paired and connected, the **Pairing Indicator** will display a solid blue light and a beep will sound from the unit. After initial pairing, the unit will stay paired unless unpaired manually by the user.

Playing Audio Wirelessly

- Follow the instructions for Pairing a Bluetooth Device.
- Use the native controls on the connected Bluetooth device to select a track.
- To play, pause or skip the selected track, use the native controls on the connected Bluetooth device or press the **Play/Pause** button on the unit.
- Audio played through the connected Bluetooth device will now be heard through the speakers.
- Press and hold the **Vol+/Vol-** buttons to adjust the volume.

Using the 3.5mm Audio Input

- Plug one end of a 3.5 mm audio input cable (not included) into the 3.5 mm Audio Input on the unit.
- The **Pairing/Line In Indicator** will display a green light.
- Plug the other end of the cable into the audio output/ headphone output on an MP3 Player or other audio source.
- Turn on the unit using the **Power** switch.
- Audio played through the connected device
- will now be heard through the speakers.

Portable Wireless Speaker Note: Any audio being played through a connected Bluetooth Device For the most up-to-date version of this User's Guide. will cease once the 3.5mm Audio source is connected. go to www.iLiveElectronics.com



DS-1116



USER'S GUIDE V: 633-02











International Support

To download this User's Guide in English, Spanish, or French, or to get answers to frequently asked questions, visit the support section at www.iLiveElectronics.com

Para descargar este Manual del Usuario en inglés, español y francés, o para obtener respuestas a preguntas frecuentes, visite la sección de apoyo en www. iLiveElectronics.com

Pour télécharger ce guide de l'utilisateur en anglais, espagnol ou français, ou pour obtenir des réponses à des questions fréquemment posées, consultez la rubrique d'assistance sur www.iLiveElectronics.com



Features

- Built-in Bluetooth speaker
- 3.5mm audio input
- DC battery power: built-in rechargeable lithium ion battery
- Battery life: ~2 hours
- Wireless range: 33 feet
- Can be paired up to 6 mobile or audio players

Power

USB Power

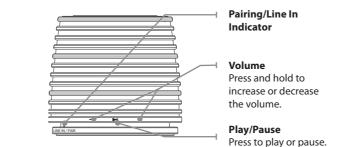
Requires a Mini USB to USB cable (included).

Note: PC must not be in sleep mode.

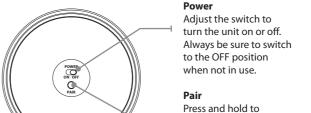


	Status	Indicator
	Power Off	No light
	Charging	Red light
	Fully Charged	Green light
	Low battery	Flashing red light

Introduction



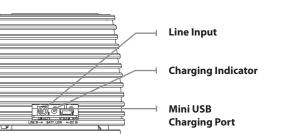
Introduction



begin connecting a

Bluetooth device.

Introduction





Mini USB to USB charging cable

ISB212-633-02-IB.indd 8-12