


# Test setup photos of EUT




### 1. Orthogonal plane of EUT

- The testing was set in the three orthogonal planes and measured for each position (X, Y, Z).

#### X-axis




#### Y-axis





#### Z-axis





## 2. Photo of Radiated Spurious Emission Test (Below 1 础)







## 3. Photo of Radiated Spurious Emission Test (Above 1 健)

