



FIGURE 3
LED LCD TV (M/N: LTDN55K3201GUWUS)
SPEAKER





FIGURE 5
LED LCD TV (M/N: LTDN55K3201GUWUS)
MAIN BOARD (SOLDERED SIDE)







FIGURE 7
LED LCD TV (M/N: LTDN55K3201GUWUS)
TUNER ON MAIN BOARD






FIGURE 9
LED LCD TV (M/N: LTDN55K3201GUWUS)
TUNER BOARD (SOLDERED SIDE)






FIGURE 11 LED LCD TV (M/N: LTDN55K3201GUWUS) RF BOARD (SOLDERED SIDE)





FIGURE 13 LED LCD TV (M/N: LTDN55K3201GUWUS) RF MODULE WITHOUT SHIELDING






FIGURE 15 LED LCD TV (M/N: LTDN55K3201GUWUS) POWER BOARD (SOLDERED SIDE)






FIGURE 17 LED LCD TV (M/N: LTDN55K3201GUWUS) SIGNAL BOARD (SOLDERED SIDE)






FIGURE 19 LED LCD TV (M/N: LTDN55K3201GUWUS) KEY BOARD (SOLDERED SIDE)






FIGURE 21
LED LCD TV (M/N: LTDN55K3201GUWUS)
CONTROL BOARD #2 (COMPONENT SIDE)






FIGURE 23 LED LCD TV (M/N: LTDN55K3201GUWUS) CONTROL BOARD #2 (SOLDERED SIDE)






FIGURE 25 LED LCD TV (M/N: LTDN55K3201GUWUS) DEBUG #2



