
Test Set-Up Photos 1. Conducted Emission Test



FRONT VIEW




BACK VIEW


2. Radiated Electromagnetic Emission Test



FRONT VIEW OF RADIATED EMISSION TEST



BACK VIEW OF RADIATED EMISSION TEST



Setup with Maximum Detected Emission at Horizontal Polarization (Test mode: D-Sub 1024*768@60Hz)



Setup with Maximum Detected Emission at Vertical Polarization (Test mode: D-Sub 1024*768@60Hz)