## Test Set-Up Photos 1. Conducted Emission Test




FRONT VIEW




BACK VIEW


## 2. Radiated Electromagnetic Emission Test



FRONT VIEW OF RADIATED EMISSION TEST



BACK VIEW OF RADIATED EMISSION TEST



SETUP WITH MAXIMUM DETECTED EMISSION AT HORIZONTAL POLARIZATION (TEST MODE: D-SUB 640\*480@60Hz)



SETUP WITH MAXIMUM DETECTED EMISSION AT VERTICAL POLARIZATION (TEST MODE: D-SUB 640\*480@60Hz)