Test Set-Up Photos 1. Conducted Emission Test




FRONT VIEW




BACK VIEW


2. Radiated Electromagnetic Emission Test




FRONT VIEW OF RADIATED EMISSION TEST



BACK VIEW OF RADIATED EMISSION TEST



SETUP WITH MAXIMUM DETECTED EMISSION AT HORIZONTAL POLARIZATION (D-SUB1024*768@60Hz)



Setup with Maximum Detected Emission at Vertical Polarization (D-Sub 1024*768@60Hz)