# **Appendix B. Test Photos**


Page No. : B1 of B10 FCC ID : VYTLP-8617

## 1 Photographs of Conducted Emissions Test Configuration

Mode 1



**FRONT VIEW** 



**REAR VIEW** 

Page No. : B2 of B10 FCC ID : VYTLP-8617




SIDE VIEW

Page No. : B3 of B10 FCC ID : VYTLP-8617

Mode 2

WOUC 2

FRONT VIEW





**REAR VIEW** 

Page No. : B4 of B10 FCC ID : VYTLP-8617




**SIDE VIEW** 

Page No. : B5 of B10 FCC ID : VYTLP-8617

### 2 Photographs of Radiated Emissions Test Configuration

For radiated emissions 9kHz~30MHz



**FRONT VIEW** 




**REAR VIEW** 


Page No. : B6 of B10 FCC ID : VYTLP-8617

#### For radiated emissions 30MHz~1GHz

#### Mode 1



#### **FRONT VIEW**




**REAR VIEW** 


Page No. : B7 of B10 FCC ID : VYTLP-8617

Mode 2

FRONT VIEW




**REAR VIEW** 



Page No. : B8 of B10 FCC ID : VYTLP-8617

#### For radiated emissions above 1GHz

#### Mode 1



#### **FRONT VIEW**




**REAR VIEW** 

Page No. : B9 of B10 FCC ID : VYTLP-8617


Mode 2

....

FRONT VIEW



REAR VIEW



Page No. : B10 of B10 FCC ID : VYTLP-8617