# Technical Description and User Guide F3307

### PRINTING ORIGINAL







© Ericsson AB, 2009 - 2010. All Rights Reserved.

#### **Disclaimer**

The contents of this document are subject to change without prior notice due to continued progress in methodology, design, and manufacturing. Ericsson shall have no liability for any error or damages of any kind resulting from the use of this document.



#### **Abstract**

This document describes the Ericsson Mobile Broadband Module F3307. End-user value, functionality, characteristics and basic building blocks are described.

Trademark and Acknowledgements

Microsoft, Windows, Windows Vista, Internet Explorer, .NET and Outlook are registered trademarks or trademarks of Microsoft Corporation in the United States and/or other countries.

Ericsson is a trademark of Telefonaktiebolaget LM Ericsson.

All trademarks are the property of their respective owners. All other product or service names mentioned in this document are trademarks of their respective companies.



# Content

1	About this Document	
1.1	Purpose	6
1.2	Audience	€
2	Product Overview	7
2.1	Product Features	
3	Communication	8
3.1	Network Technologies	
3.1.1	UMTS	
3.1.2	GSM	
3.2	Core Features	
3.2.1	Browsing and Internet Access	
3.2.2	SMS	
4	Hardware Overview	11
4.1	General	
4.2	Dimensions	
4.3	Functional Block Diagram	
5	Software Overview	1.4
<b>5</b> .1	Installation Procedure	
5.1	Wireless Manager	
5.2.1	Status Display	
5.2.1	Settings	
5.2.3	Help	
5.2.3	SMS Utility	
5.4	SDK	
6	Related Information and references	10
O		
<b>7</b> 7.1	Technical SpecificationsGeneral	
7.1	Exterior Description	
7.3	Environment	
7.3 7.4	Electrical Characteristics	
7. <del>4</del> 7.5	Operating System Support	
7.6	UMTS Technical Data	
7.7	HSPA Technical Data	
7.8	GSM Performance and Technical Characteristics	
7.9	Supported GSM Features	
7.10	GPRS Maximum Data Rates	
7.11	EDGE Technical Data	
7.12	EDGE Maximum Data Rates	
7.13	Smartcard Authentication	
7.14	SMS Technical Data	
7.15	Supported Languages	



8	F3307 Variants & Specifics	26
8.1	F3307 R1	
8.2	F3307 R2	27
8.2.1	F3307 S R2	27
9	Operational and Regulatory information	28
9.1	Operational Information	
9.1.1	Wireless Interoperability	
9.1.2	Safety	
9.1.3	Recommendations	
9.1.4	Children	29
9.1.5	Disposal of old electrical & electronic equipment	29
9.1.6	Emergency calls	30
9.2	Regulatory Information	30
9.2.1	United States, FCC Notices	30
9.2.2	European Union, EU Declaration of Conformity	31
10	Environmental Declaration	32
11	Material Declaration	33
11.1	Banned Substances	
11.2	Restricted Substances	33
11.3	Disposal	33
12	Terminology	35



### 1 About this Document

### 1.1 Purpose

This user guide for F3307 gives the reader a deeper technical understanding of the features, applications and configuration of F3307. A simplified technical explanation of GSM/GPRS/EDGE and UMTS/HSPA data services is also included in this document.

### 1.2 Audience

People who can benefit from this document include:

- End-users
- Notebook vendors
- IT professionals
- Software developers
- Support engineers
- Business decision-makers
- Mobile operators

More information can be found on the World Wide Web at <a href="http://www.ericsson.com/mobilebroadbandmodules">http://www.ericsson.com/mobilebroadbandmodules</a>.



### 2 Product Overview

F3307 is a PCI Express Full-Mini Card Mobile Broadband Module for UMTS and GSM, which enables notebook users to have flexible and high speed mobile access to the Internet or corporate network, including "always online" capability. It supports data services through HSPA, UMTS, EDGE, GPRS, and Data message service. New versions of the PC application software, drivers and module firmware can be installed by the end user.



Figure 1: An example of the F3307 module

### 2.1 Product Features

F3307 is flexible and automatically chooses the best data service available in a particular location, whether it is HSPA, UMTS, EDGE or GPRS. This is particularly useful for users roaming on several different networks.

Some variants of the F3307 are dual-band UMTS devices, which means that they can operate globally. They automatically choose between UMTS bands II and V or alternatively UMTS bands I and VIII.

The F3307 is also a quad-band GSM device, and can operate on any GSM system in the world as long as there are data services available. Therefore, users can use wireless communication from their notebooks on all five continents, in over 205 countries.



With the F3307 Mobile Broadband Module installed in a notebook computer, it is always available for data transfer -the F3307 does not support voice calls. Connection settings are automatically created based on the SIM card. Parameter sets suitable for many networks are included and the module can, if needed, be set up to facilitate manual configuration where required. The user can simply click the "Connect" button to make an Internet connection. A status screen and an icon in the notification area enable users to check status information such as signal strength, perform common functions and access help.

F3307 has wide notebook compatibility. The PCI Express Mini Card is designed to use the integrated GSM/UMTS antennas in notebook computers. F3307 supports the Microsoft Windows XP, Vista, Windows 7, Google Chrome, Google Android and Linux operating systems. Since the module is optimized to work with the notebook, it is better integrated and provides a superior end-user experience compared to generically produced cards that need to work across multiple computing platforms. Consequently, the built-in module has better radio performance and less battery power consumption than an external card.

Application developers may utilize F3307 via the high level API.

### 3 Communication

The F3307 Mobile Broadband Module keeps end-users up to date by giving them the best available mobile service wherever they are.

F3307 is a dual mode device, able to connect via UMTS/HSDPA and GSM/GPRS/EDGE. The user will remain connected without having to think about what system is being used – the handoff between two systems and network technologies is automatically managed by F3307. F3307 comes in three hardware variants:

- supporting both dual-band UMTS 2100MHz/900MHz (Bands I and VIII) and quad-band GSM/GPRS/EDGE 850/900/1800/1900 MHz
- supporting both dual-band UMTS 1900MHz/850MHz (Bands II, and V) and quad-band GSM/GPRS/EDGE 850/900/1800/1900 MHz.
- supporting both single-band UMTS 2100MHz (Band I) and quad-band GSM/GPRS/EDGE 850/900/1800/1900 MHz.

### 3.1 Network Technologies

#### 3.1.1 UMTS

3G (third-generation) services combine high-speed radio access with IP-based (Internet Protocol) services. This not only means fast mobile connection to the World Wide Web, but also a totally new way to communicate, to access information, to conduct business, to learn and be entertained.



Compared to 2G mobile networks, 3G significantly boosts network capacity, a much needed feature in densely populated areas. This means that operators are able to support more users and offer them more sophisticated services.

#### 3.1.1.1 HSPA

HSPA (High Speed Packet Access) is available in all developed UMTS markets. With its HSDPA solution, F3307 is capable of downlink-speeds of up to 7.2 Mbps. Some variants have antenna diversity which gives them an even more reliable downlink, making the F3307 fast and efficient.

F3307 uses HSUPA which enables uplink speeds of up to 5.76 Mbps for R2 variants and later, and up to 2 Mbps for R1 variants. With HSPA, users can enjoy faster download and upload capability while network operators benefit from increased capacity.

#### 3.1.1.2 WCDMA

The initial implementation of UMTS networks enables Internet or corporate network access at bidirectional data rates of up to 384 kbps.

#### 3.1.2 GSM

Global System for Mobile Communication (GSM) coverage is available almost everywhere, and provides a secure fall-back so that network connection is maintained, provided data services such as GPRS or EDGE is available. Where no data services are available, the module can still use GSM for SMS communication.

#### 3.1.2.1 GPRS

General Packet Radio Services (GPRS) is a packet data service enhancement to GSM networks that provides data connectivity. The connection setup is fast and, once connected, applications may send and receive data whenever required.

F3307 can achieve communication speeds through GPRS up to a theoretical maximum of 85.6 kbps downlink and 42.8 kbps uplink.

#### 3.1.2.2 EDGE

Enhanced Data rates for Global Evolution (EDGE) is a packet data service integral to the GSM family of open mobile standards. EDGE improves on GPRS by increasing data throughput by a factor of three. GPRS networks enhanced with EDGE are often referred to as Enhanced GPRS (E-GPRS) networks.

F3307 can achieve communication speeds up to a theoretical maximum of 247.4 kbps downlink and 123.7 kbps uplink; MCS-9). Typical end-user speeds are in the range of 120 kbps under nominal conditions, with burst speeds around 200 kbps in strong signal conditions.



### 3.2 Core Features

#### 3.2.1 Browsing and Internet Access

F3307 supports standard Internet connections using a Network Driver Interface Specification (NDIS) "Wireless WAN" adaptor. It is possible to use the Internet or intranet with a generic browser.

A common e-mail solution is to use an Internet connection and Transport Layer Security (TLS) to browse corporate e-mail via a web interface.

F3307 works with most popular corporate Virtual Private Networking (VPN) solutions.

#### 3.2.2 SMS

F3307 can send and receive text messages with the convenience of a full keyboard. Facilities such as copy and paste make it fast and easy to send information via text messages from a computer. The standard maximum length of a text message is 160 characters, dependent on text coding, but since concatenation is supported, messages larger than 160 characters can be sent and received.



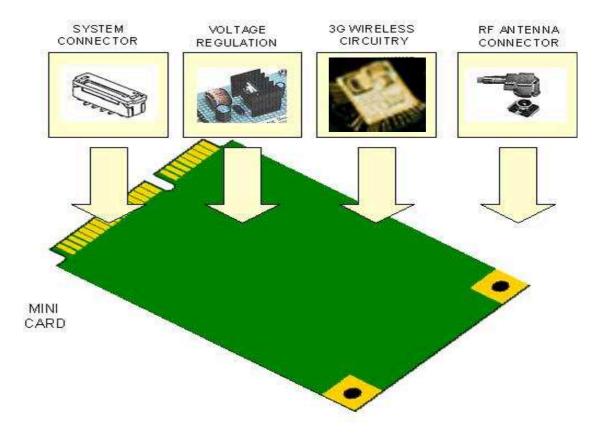
### 4 Hardware Overview

#### 4.1 General

F3307 is a full-size, type F2 mini card, built according to the PCI express mini card specifications, see chapter 6, Related Information and references. F3307 is an integrated solution using the antenna system and UICC reader of the host device. It is designed as an add-in option for integrators of notebook computers and similar devices and comprises the following component parts:

- HSPA wireless network adapter is the wireless enabler integrated onto the Mini Card PCB together with its mechanical RF shielding.
- RF connectors, which provide physical connectivity, and the antennas which are integrated into the mechanical housing of the host device.
- Voltage regulation circuitry, which converts power from the host power supply to the core-regulated voltage for the HSPA wireless components.
- System connector, which provides the data, control, power, status and UICC interfaces between the host and the wireless network adapter.





All components except the antenna connectors are covered by EMC shields. All power and baseband communication is routed through the edge connector of the card. The fastening holes in the upper corners are connected to ground.

### 4.2 Dimensions

The card follows the PCIe specification for type F2 cards. The type F2 is designed to fit into a full-size Mini card slot or into two half-size Mini card slots. For measurements, tolerances and other details, please refer to the PCI Express Mini Card Electro Mechanical specification.

There are up to three connectors located on the card: one system connector located on one of the short edges, and one or two RF connectors, depending on variant, located near the corners opposite the system connector, see the figure above.

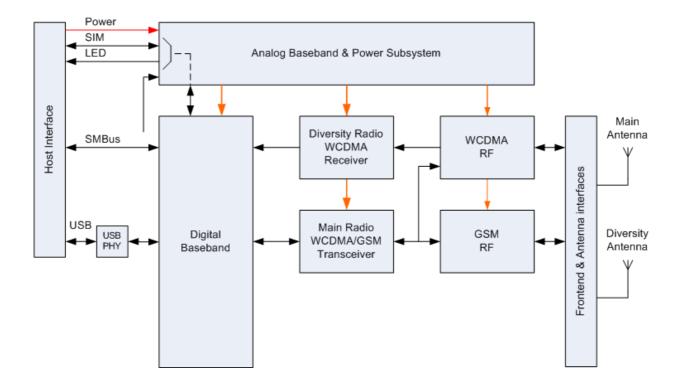
The RF connectors are of type U.FL. The Main connector is used for UMTS/GSM transmission and reception. The AUX connector, when available, is used for UMTS diversity.

The System connector is a straight single 52-pin connector, 26 pins on each side of the card. The connector is specified in the PCI Express Mini Card specification.



# 4.3 Functional Block Diagram

A function representation of F3307 Mini Card is included in the figure below. Please note that for some variants the diversity antenna is not mounted.



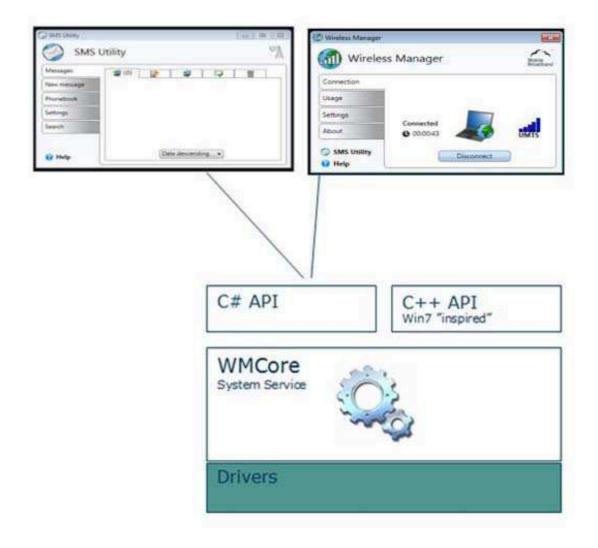


# 5 Software Overview

**Note**: The appearance of the windows can be modified to fit customer and operator needs. The illustrations in this chapter show windows for the generic application for Microsoft Windows.

The PC software architecture consists of drivers, a Windows service, APIs and two applications:

- Wireless Manager (WM) to manage the Mobile Broadband connection.
- SMS utility, used to send and receive text messages.





### 5.1 Installation Procedure

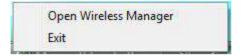
Installation follows normal Windows procedures. Microsoft .NET $^{\text{TM}}$  3.5 SP1 or later needs to be installed on the machine. If missing, a prompt will inform the user during the installation process to install the .NET Framework.

The installation can be done both in interactive and silent mode to enable installation without user interaction.

### 5.2 Wireless Manager

The Wireless Manager is accessed from the Windows Desktop or via **Start** | **Programs**| **Wireless Manager**. Preferences can be set to automatically switch the transmitter on and connect to a network.

When Wireless Manager is running, an icon is placed in the Windows system tray at the bottom right of the screen.



To open the Wireless Manager, right-click the Wireless Manager icon to access a menu and select "Open Wireless Manager". Select "Exit" to guit the Wireless Manager.

The Windows NDIS icon indicates an active connection and data flow. The transmit and receive byte counts and the total connection time are also shown in the Wireless Manager.



#### 5.2.1 Status Display

The main window of the Wireless Manager provides network and connection information.



Wireless Manager can be customized to show logotypes of operators or device manufacturers in the main window. Connection duration, connection mode, volume of data and an indication of the signal strength are provided in the Wireless Manager window while connection is active. The figures provide an approximate checkpoint of the data volumes. Please note that the information shown here is not guaranteed to match the billing information of the mobile network operator.

#### 5.2.2 Settings

Settings are presented in logical groups. Connection settings are automatically updated each time the F3307 starts up and detects that a new SIM card has been inserted in to the SIM card holder. The Wireless Manager contains a list of many operator settings. The home operator on the SIM is matched with this list and a default connection profile is automatically created.

The settings may be viewed and edited. Alternative settings can be manually entered or selected from a database covering many mobile network operators.

#### 5.2.2.1 Connection Configuration

When a new SIM card is detected by F3307, the Wireless Manager identifies the SIM card network and automatically creates a connection profile from a pre-loaded list of operator settings. This becomes the default profile and is available immediately. Usually all the user needs to do to establish a connection is to click on the Connect button.



If the operator settings are not available or a personalized (company-specific) APN is to be used, the information may be entered manually. Any number of profiles, including settings for Access Point Name, Username and Password may be defined. Quality of Service parameters are set to "network default".

#### 5.2.2.2 Connection Operation

No user interaction is required to set the speed of the connection. It will be automatically set by the network depending on available network resources and the user's subscription.

F3307 will automatically use a UMTS network by preference and automatically switch over to GPRS/EDGE where the operator has an integrated UMTS/GSM network if UMTS coverage is not available. When UMTS coverage returns, the connection will return to the UMTS network. However, in some networks, data flow must be paused. In this case, the F3307 needs to return to an idle state before a return to UMTS can take place. This is network-specific.

Similarly, if HSPA is available in the UMTS network, the higher download speeds will be automatically available. In some networks, it is not possible to detect that HSPA is available until a connection is made. The screen will read a slower technology than available until the module tries to connect, after which it will connect to the faster. This is due to settings in the network making it impossible to detect the presence of HSPA capability in the cell prior to connection.

#### 5.2.2.3 IP Number Allocation

F3307 enables you to work within your corporate or ISP-assigned IP numbering scheme. It supports dynamic IP allocation. Dynamic IP allocation is normally used by both ISPs and corporate networks.

#### 5.2.3 Help

The Wireless Manager has a built-in help function. The help window is started by clicking on help in the main window, or by pressing function key F1.



### 5.3 SMS Utility

Text messages can be sent and received with the SMS Utility. Concatenation is supported, so messages longer than 160 (dependent on character coding) characters can be sent and received. The phonebook is an integrated part of the application and messages can be sent using a phonebook contact.



### 5.4 SDK

In addition to the AT-command interface, an Application Programming Interface (API) for F3307 is provided as part of the Software Development Kit (SDK) package. The API library is written in C++ and will provide third-party developers with a simplified interface to access device functionality.

The API is delivered as a Dynamic Link Library (DLL), which exposes all necessary functionality to third party applications. The SDK package includes a detailed developer's guide, which covers all the exposed API functions with their descriptions, arguments, return values and code examples (where needed).



# 6 Related Information and references

Web Site	Information
http://www.ericsson.com/ mobilebroadbandmodules	Product information and information about mobile network infrastructure
http://www.gsmworld.com/	General information on GSM, GPRS and EDGE
http://www.umts-forum.org	General information on UMTS
http://www.pcisig.com/home	The PCI Express Mini Card Standard

[1] PCI EXPRESS MINI CARD ELECTROMECHANICAL SPECIFICATION, REV 1.2



# 7 Technical Specifications

### 7.1 General

Information	Band I and VIII Variant	Band II and V Variant	Single Band Variant (Band I)		
Product name	F3307	F3307			
Card type	PCI Express Full-M	lini Card type F2			
System	GSM 850	GSM 850	GSM 850		
	E-GSM 900	E-GSM 900	E-GSM 900		
	GSM 1800	GSM 1800	GSM 1800		
	GSM 1900	GSM 1900	GSM 1900		
	UMTS 900	UMTS 850	UMTS 2100		
	UMTS 2100	UMTS 1900			
Services supported	GSM: Packet-Switch	ched data GPRS/ED	GE, SMS,		
	UMTS: Packet-Swi	tched data, HSPA, S	SMS		
SIM Card	USIM, GPRS-aware and Regular (non-GPRS-aware) supported 3 V and 1.8 V type				
Certification and	CE	CE	CE		
Type Approval	R&TTE	R&TTE	R&TTE		
	FCC	FCC	FCC		
	Microsoft WHQL	Microsoft WHQL	Microsoft WHQL		
	GCF	GCF	GCF		
	PTCRB	PTCRB	PTCRB		
		IC			
Speech services	Speech services are not supported				
Type Number (Generic variants)	KRD 131 16/02	KRD 131 16/01	KRD 131 16/G0		
Modes	PDP type IP				
IP Allocation	Dynamic				
FCC ID	VV7-MBMF33072	VV7-MBMF33071	VV7-MBMF3307S		
IC		287AG- MBMF33071			



# 7.2 Exterior Description

Attribute	Data	
Size	PCI Express Full Mini Card type F2	
Weight	<10 g	
Antenna connector	U.FL connectors	
	Main: Main TX/RX GSM/UMTS antenna connector	
	Aux (not available on the single band variant): UMTS RX diversity antenna connector	

### 7.3 Environment

Attribute	Data
Ambient Temperature: Operating	-10°C to 65°C
Ambient Temperature: Storage	-30°C to 85°C
Directives	Waste Electrical and Electronic Equipment Directive (WEEE)
	Restriction of use of certain Hazardous Substances (RoHS)

### 7.4 Electrical Characteristics

Attribute	Data
Supported Voltage Range	3.0 V – 3.6 V (3.3 V ± 9%)
Nominal Operating Voltage	3.3 V
Average Standby Power (Radio off)	< 20 mW
Average Idle Power (Attached to network)	< 20 mW
Data Transfer Peak Average Power	< 2.8 W

# 7.5 Operating System Support

Attribute	Data
Supported Operating Systems	Microsoft Windows® XP Compatible (SP2)



Attribute	Data
	(32-bit and 64-bit)
	Microsoft Windows Vista <sup>™</sup> (SP1)(32-bit and 64-bit)
	Microsoft Windows 7 (32-bit and 64-bit)
	Linux (32-bit and 64-bit)
Minimum Notebook Specification	CPU & Memory as recommended by Microsoft for Windows®
	PCI Express Mini Card compatible slot (USB) with GSM/UMTS two-port antenna system
	UICC reader

### 7.6 UMTS Technical Data

Power Class	Class 3			
Frequency bands	Band V (850)	Band VIII (900)	Band II (1900)	Band I (2100)
Frequency Range (MHz)	TX: 824-849 RX: 869-894	TX: 880 - 915 RX: 925 - 960	TX: 1850-1910 RX: 1930-1990	TX: 1920-1980 RX: 2110-2170
Duplex spacing	45 MHz	45 MHz	80 MHz	190 MHz
Advanced Receiver	Type I, Type III			
Maximum Downlink speed	384 kbps (Packet-Switched)			
Maximum Uplink speed	384 kbps (Packet-Switched)			
Features	Inter-Mode Handover (UMTS/EDGE/GPRS) Inter-Mode Reselection (UMTS/EDGE/GPRS)			
Quality Of Service	UMTS classes supported via AT Command (Wireless Manager selects default)			

### 7.7 HSPA Technical Data

Attribute	R1 variants	R2 variants
Maximum Downlink Speed	7.2	Mbps



Attribute	R1 variants	R2 variants
Maximum Uplink Speed	2.0 Mbps	5.76 Mbps
HSDPA Categories	Categories up to 7.2 Mbps (Category 1-8)	
HSUPA Categories	Categories up to 2.0 Mbps (Category 1, 3, 5)	Categories up to 5.76 Mbps (Category 1-6)

# 7.8 GSM Performance and Technical Characteristics

Parameter	GSM 850	E-GSM 900	GSM 1800	GSM 1900	
Frequency range (MHz	TX: 824 – 849 RX: 869 – 894	TX: 880 – 914 RX: 925 – 959	TX: 1710 – 1785 RX: 1805 – 1880	TX: 1850 – 1910 RX: 1930 – 1990	
Duplex spacing	45 MHz	45 MHz	95 MHz	80 MHz	
Channel Spacing	200kHz	200kHz	200kHz	200kHz	
Number of channels	123 Carriers x 8 (TDMA)	175 Carriers x 8 (TDMA)			
Modulation	GMSK 8- PSK	GMSK 8-PSK	GMSK 8-PSK	GMSK 8-PSK	
Power Class GSM/GPRS; EGPRS MCS1-4 (GMSK)	Class 4 2 W 33 dBm	Class 4 2 W 33 dBm	Class 1 1 W 30 dBm	Class 1 1 W 30 dBm	
Power Class EGPRS MCS5-9 (8-PSK)	Class E2 0.5 W 27 dBm	Class E2 0.5 W 27 dBm	Class E2 0.4 W 26 dBm	Class E2 0.4 W 26 dBm	

# 7.9 Supported GSM Features

Attribute	Data
SIM Personalization Locks	Network
	Network Subset
	Service Provider
	Corporate
SIM Application Toolkit	Supported by AT commands (Release 99)
USIM Application Toolkit	Supported by AT commands (Release 6)



Attribute	Data		
Speech Coding	Not applicable (F3307 does not support speech services)		
SMS	Mobile Originated and Mobile Terminated		
Data Rates	Multislot class 10 supported (see table below) GPRS Coding Schemes: CS-1, CS-2, CS-3, CS-4		
Mode of Operation	Class B (attaches to both GSM and GPRS at the same time		

### 7.10 GPRS Maximum Data Rates

Coding Scheme	Data Rate	4	+ 1	3 + 2		
	per slot	Rx	Tx	Rx	Tx	
CS-1	9.05	36.2	9.05	27.15	18.1	
CS-2	13.4	53.6	13.4	40.2	26.8	
CS-3	15.6	62.4	15.6	46.8	31.2	
CS-4	21.4	85.6	21.4	64.2	42.8	

Speed achieved depends on the Coding Scheme supported by the GSM Network. Data rate is the payload per slot, headers plus data.

### 7.11 EDGE Technical Data

Attribute	Data			
Device Class	EDGE Class Multislot 10			
	(4 slot uplink, 2 slot downlink, maximum 5 concurrent)			
Modulation Coding Schemes	MCS-1 to MCS-9			
EDGE features	Link Adaptation			
	Incremental Redundancy			
	Extended Uplink TBF			
	Network Assisted Cell Change (NACC)			



### 7.12 EDGE Maximum Data Rates

Coding Type of		Data Rate	4 + 1		3 + 2	
Scheme	coding	per slot	Rx	Tx	Rx	Tx
MCS-1	GMSK	10.60	42.40	10.60	31.80	21.20
MCS-2	GMSK	13.00	52.00	13.00	39.00	26.00
MCS-3	GMSK	16.60	66.40	16.60	49.80	33.20
MCS-4	GMSK	19.40	77.60	19.40	58.20	38.80
MCS-5	8-PSK	24.05	96.20	24.05	72.15	48.10
MCS-6	8-PSK	31.25	125.00	31.25	93.75	62.50
MCS-7	8-PSK	47.45	189.80	47.45	142.35	94.90
MCS-8	8-PSK	57.05	228.20	57.05	171.15	114.10
MCS-9	8-PSK	61.85	247.40	61.85	185.55	123.70

Speed achieved depends on the Coding Schemes supported by the GSM/EDGE Network. Data rate is the payload per slot (headers plus data).

### 7.13 Smartcard Authentication

Attribute	Data
Methods	EAP-SIM
Interface	Smart card interface

### 7.14 SMS Technical Data

Attribute	Data			
Concatenated SMS	Yes, up to 10 messages			
Character set	7-bit, 8-bit, Unicode			
SMS Cell Broadcast	Supported by AT Command			
SMS Immediate Display	Supported in Wireless Manager and by AT Command			



7.15 Supported Languages

Product	Languages
Wireless Manager and SMS Utility	Arabic
	Brazilian Portuguese
	Chinese Traditional
	Chinese Simplified
	Croatian
	Czech
	Danish
	Dutch
	English (US)
	Finnish
	French
	German
	Greece
	Hebrew
	Hungarian
	Italian
	Japanese
	Korean
	Norwegian
	Polish
	Portuguese
	Rumanian
	Russian
	Slovakian
	Slovenian
	Spanish
	Swedish
	Thai
	Turkish

# 8 F3307 Variants & Specifics

There are two main revisions of the F3307, the R1 and the R2. The R2 revision includes the Single Band Variant.



### 8.1 F3307 R1

F3307 R1 variants have a maximum uplink speed of 2 Mbps. There are two subvariants, the Bands I and VIII variant and the bands II and V variant.

### 8.2 F3307 R2

F3307 R2 variants have a maximum uplink speed of 5.76 Mbps. There are three sub-variants, the band I and VIII variant, the band II and band V variant and the band I single band variant, the specifics of the last one are dealt with in greater detail in the sub-chapter below.

#### 8.2.1 F3307 S R2

The F3307 S R2 is the single band (UMTS band I) variant of R2.



# 9 Operational and Regulatory information

Please read this information before using your Wireless Mobile Broadband Module.

### 9.1 Operational Information

#### 9.1.1 Wireless Interoperability

The Wireless Mobile Broadband Module is designed to be interoperable with the specific wireless service providers and their roaming partners.

#### **9.1.2** Safety

The Mobile Broadband Module, like other radio devices, emits radio frequency electromagnetic energy. The level of energy emitted by this device, however, is less than the electromagnetic energy emitted by other wireless devices such as mobile phones. The Mobile Broadband Module operates within the guidelines found in radio frequency safety and recommendations. These standards and recommendations reflect the consensus of the scientific community and result from deliberations of panels and committees of scientists who continually review and interpret the extensive research literature. In some situations or environments, the use of the Mobile Broadband module may be restricted by the proprietor of the building or responsible representatives of the applicable organization.

Examples of such situations include the following:

- Using the Mobile Broadband equipment on board airplanes, or
- Using the Mobile Broadband equipment in any other environment where the risk of interference with other devices or services is perceived or identified as being harmful.

If you are uncertain of the policy that applies to the use of wireless devices in a specific organization or environment (an airport, for example), you are encouraged to ask for authorization to use the Mobile Broadband device before you turn it on.

WARNING: Explosive Device Proximity Warning – Do not operate a portable transmitter (such as a wireless network device) near unshielded blasting caps or in an explosive environment unless the device has been modified to be qualified for such use.

CAUTION: Use on Aircraft – Regulations of the FCC and FAA prohibit airborne operation of radio-frequency wireless devices because their signals could interfere with critical aircraft instruments.



#### 9.1.3 Recommendations

- Always treat your product with care and keep it in a clean and dust-free place.
- Do not expose your product to liquid, moisture or humidity.
- Do not expose your product to extreme high or low temperatures.
- Do not expose your product to open flames or lit tobacco products.
- Do not drop, throw or try to bend your product.
- Do not paint your product.
- Do not use your product near medical equipment without requesting permission from your treating physician or authorized medical staff.
- Do not use your product when in or around aircraft or in areas displaying a "turn off two-way radio" sign.
- Do not use your product in an area where a potentially explosive atmosphere exists.
- Do not place your product or install wireless equipment in the area above your car's airbag.
- Do not attempt to disassemble your product. Only authorized personnel should perform service.

#### 9.1.4 Children

Do not allow children to play with your Module Broadband Module. They could hurt themselves or others, or could accidentally damage the Mobile Broadband Module. Your Mobile Broadband Module may contain small parts that could be detached and create a choking hazard.

#### 9.1.5 Disposal of old electrical & electronic equipment

All electrical and electronic equipment included should not be treated as household waste. It should instead be left at the appropriate collection point for the recycling of electrical and electronic equipment. By ensuring this product is disposed of correctly, you will help prevent potential negative consequences for the environment and human health, which could otherwise be caused by inappropriate waste handling of this product. The recycling of materials will help to conserve natural resources. For more detailed information about the recycling of this product, please contact your local city office, your household waste disposal service or the store where you purchased your Mobile Broadband Module.



#### 9.1.6 Emergency calls

The F3307 does not support voice calls or serviced, nor emergency calls and should not be relied upon for essential communications.

### 9.2 Regulatory Information

The Mobile Broadband module must be installed and used in strict accordance with the manufacturer's instructions as described in the user documentation that comes with the product The device manufacturer is not responsible for any radio or television interference caused by unauthorized modification of the devices included with the Mobile Broadband, or the substitution or attachment of connecting cables and equipment other than that specified by the device manufacturer. The correction of interference caused by such unauthorized modification, substitution or attachment is the responsibility of the user. The device manufacturer and its authorized resellers or distributors are not liable for any damage or violation of government regulations that may arise from the user failing to comply with these guidelines.

#### 9.2.1 United States, FCC Notices

FCC Radiation Exposure Statement:

CAUTION: The radiated output power of the Wireless Mobile Broadband module is far below the FCC radio frequency exposure limits. Nevertheless, the Wireless Mobile Broadband module should be used in such a manner that the potential for human contact during normal operation is minimized. Details of the authorized configurations can be found at

https://fjallfoss.fcc.gov/oetcf/eas/reports/GenericSearch.cfm by entering the FCC ID number on the device.

CAUTION: This device has been evaluated for and shown compliant with the FCC RF exposure limits under portable exposure conditions (antennas are within 20 cm of a person's body) when installed in certain specific OEM configurations. This device has also been evaluated and shown compliant with the FCC RF Exposure limits under mobile exposure conditions (antennas are greater than 20cm from a person's body). Details of the authorized configurations can be found at <a href="https://fjallfoss.fcc.gov/oetcf/eas/reports/GenericSearch.cfm">https://fjallfoss.fcc.gov/oetcf/eas/reports/GenericSearch.cfm</a> by entering the FCC ID number on the device.Interference Statement:

This device complies with Part 15 of the Federal Communications Commission (FCC) Rules. Operation is subject to the following two conditions: (1) This device may not cause harmful interference, and (2) This device must accept any interference received, including interference that may cause undesired operation.



This equipment has been tested to, and found to be within the acceptable limits for a Class B digital device, pursuant to part 15 of the FCC Rules. These limits are designed to provide reasonable protection against harmful interference when the equipment is operated in a residential environment. This equipment generates radio frequency energy and is designed for use in accordance with the manufacturer's user manual. However, there is no guarantee that interference will not occur in any particular installation. If this equipment causes harmful interference to radio or television reception, which can be determined by turning the equipment off and on, you are encouraged to try to correct the interference by one or more of the following measures:

Reorient or relocate the receiving antenna

Increase the separation between the equipment and the receiver

Connect the equipment into an outlet on a circuit different from that to which the receiver is connected

Consult the dealer or an experienced radio/television technician for help

Note: This Mobile Broadband device must be installed and used in strict accordance with the manufacturer's instructions as described in the user documentation that comes with the product. Any other installation or use will violate FCC Part 15 regulations. Modifications not expressly approved by the device manufacturer could void your authority to operate the equipment.

#### 9.2.2 European Union, EU Declaration of Conformity

European Union, R&TTE Compliance Statement

Hereby, the device manufacturer declares that this Mobile Broadband device is in compliance with the essential requirements and other relevant provisions of Directive 1999/5/EC.



### 10 Environmental Declaration

Ericsson has a responsibility to the community to provide products which are safe to use and which have minimal impact upon the environment. Ericsson's Design for Environment program is designed to meet legislative and market requirements in the countries where Ericsson sell F3307.

Ericsson's Design for Environment program lists chemical substances that are banned or restricted for use in Ericsson's products and manufacturing operations. Ericsson works with its suppliers to eliminate such substances in procured material.

Restrictions on the use of substances in Ericsson products are divided into two categories; banned substances and restricted substances.

Banned substances are prohibited for use in specified applications in Ericsson products in accordance with relevant legislation.

Restricted substances may only be used where no technically and/or economically acceptable alternatives exist and will be replaced as soon as possible.

The ban or restriction does not apply where the presence of a substance is unintentional and in the form very small concentrations derived from natural impurities.

Note: Legislation regulating the use of banned substances includes exemptions allowing limited use where no technically acceptable alternatives exist. Ericsson makes use of some of these exemptions in order to maintain product quality.



#### **Material Declaration** 11

Laboratory reports indicate the following content of substances on Ericsson's banned and restricted list in the F3307 product.

#### 11.1 **Banned Substances**

Substance	Allowed F3307	
Cadmium	Not present	
Mercury	Not present	
Chromium (VI) compounds	Not present	
Lead	0.00143g*	
Halogenated hydrocarbons PBB/PBDE	Not present	
Organo-tin compounds	Not present	

<sup>\*</sup>This product is lead-free soldered but makes use of RoHS exemptions 5 & 7a



#### 11.2 **Restricted Substances**

Substance	Allowed F3307
Antimony	0.000097g
Beryllium	Not present
Bismuth	0.00018g
Phthalates	Not present
Chlorinated polymers	Not present
Halogenated hydrocarbons (TBBE and other non-prohibited BFR's)	Not present

F3307 is RoHS (Restrictions on Hazardous Substances) compliant. A full report on RoHS compliance can be obtained from Ericsson upon request.

#### 11.3 Disposal

F3307 is compliant with WEEE (Waste Electrical and Electronic Equipment Directive). F3307 fulfills the directives of EFUP (Environment Friendly Use Period).





85件名称 Part Name	fB Lead (Pb)	禾 Mercury (Hg)	Cadmium (Cd)	六祭幅 Hexavalent Chromium (Cr (M))	多溴联苯 Polybrominated biphenyls (PBB)	多漢二苯醛 Polybromin ated diphenyl ethers (PBDE)
全属部件 Metal Parts	×	0	0	0	0	0
塑料和聚合物部件 Plastic and Polymeric Parts	0	0	0	0	0	0
电缆及电缆组件 Cable and Cable Assemblies	0	o	0	0	0	0
机电部件 Electromechanical Parts	×	О	0	0	0	0
印刷电路板 Printed Board Assemblies	×	0	0	0	0	0
说明 Notes	O. 表示该有毒有害物质在该部件所有均质材料中的含量均在SWT11363—2006 标准规定的限量要求以下。 Indicates that this toxic or hazardous substance contained in all of the homogeneous materials for this part is below the limit requirement in SWT11363-2006.  Xx 表示该有毒有害物质至少在该部件的某一均质材料中的含量超出SWT11363—2006 标准规定的积量要求。 Indicates that this toxic or hazardous substance contained in at least one of the homogeneous materials used for this part is above the limit requirement in SWT11363-2006.  上图表明产品中哪些部件中含有所列的物质。所售产品中可能不含有所有所列的部件。 The table shows in what parts of the product the listed substances can be found. Note that some of the parts listed above may not be included in this product.					



# 12 Terminology

**2G** Generic term for the second generation of cellular networks,

when digital technology was used. GSM is a 2G network.

**3G** Generic term for the third generation of cellular

networks such as UMTS.

**API** Application Programming Interface.

**APN** Access Point Name. Used in GPRS to define services to

which the terminal can connect, for example, Internet, WAP,

MyCompany.

**bps** Bits per second – rate of data flow.

CS Circuit Switched. Connection from A to B which has a fixed

bandwidth and is maintained over a period of time, for

example a voice telephone call.

**CS-1 to CS-4** Coding Scheme. Determines the data rate per timeslot in

GPRS.

**DLL** Dynamic link library, a shared library.

E-GPRS Enhanced GPRS. A GPRS network enhanced with EDGE

technology to provide greater speed and capacity.

**e-GSM** Extended GSM. New frequencies specified by the European

Radio Communications Committee (ERC) for GSM use when additional spectrum is needed (Network-dependent). It allows operators to transmit and receive just outside the GSM core 900 frequency band. This extension gives increased network

capability.

**EAP** Extensible Authentication Protocol.

**EDGE** Enhanced Data Rates for Global Evolution.

Technology which improves the throughput of a GPRS

network by a factor of 3.

**GMSK** Gaussian Minimum Shift Keying. A method of modulating

data, used in GPRS and EDGE.

**GPRS** General Packet Radio Services.

**GSM** Global System for Mobile Communications. GSM is the

world's most widely-used digital mobile phone system. At the end of Jan 2004 there were over one billion GSM subscribers

across more than 205 countries.



**GSM850** GSM network operating in the 850MHz band. Used in the

USA.

**GSM 900** GSM network operating in the 900MHz band. Used mainly in

Europe, Australia and South Africa.

**GSM 1800** Also known as DCS 1800 or PCN. A GSM network operating

in the 1800 MHz band. Used in Europe and Asia-Pacific.

**GSM 1900** Also known as PCS. A GSM network operating in the

1900MHz band. Used in the USA and Canada.

**GUI** Graphical User Interface.

**HSPA** High Speed Packet Access.

**HSDPA** High Speed Downlink Packet Access.

**HSUPA** High Speed Uplink Packet Access.

ISDN Integrated Services Digital Network. Can provide circuit-

switched data connections in multiples of 64 kbps.

**ISP** Internet Service Provider.

**kbps** Kilobits per second – rate of data flow.

LAN Local Area Network.

MCS Modulation Coding Scheme. MCS-1 to MCS-9 are used in

EDGE.

NACC Network Assisted Cell Change. Feature which reduces the

time taken to perform a cell reselection.

NDIS Network Driver Interface Specification. A Windows Device

Driver specification, used for Ethernet cards, ISDN Adaptors

and GPRS WAN adaptors.

PC Personal Computer.

PCS Personal Communications Services, often used to describe

GSM1900 networks.

**PDF** Portable Document Format. A common format for the

electronic distribution of documents.

PDP Packet Data Protocol.

**Phone book** A memory in the SIM card where phone numbers can be

stored and accessed by name or position.

R1 Revision 1 of the F3307. Revision includes F3307 R1 variant.



Revision 2 of the F3307. Revision includes F3307 R2 and

F3307 Single Band Variants.

**RoHS** Restriction of use of certain Hazardous Substances.

Rx Receive.

**SDK** Software Developer's Kit.

**Service Provider** A company that provides services and subscriptions to mobile

services (phones, mobile broadband, etc.).

SIM card Subscriber Identity Module card – a card that must be

inserted in any GSM-based mobile terminal. It contains subscriber details, security information and memory for a personal directory of numbers. The card can be a small plugin type or credit card-sized, but both types have the same

functions.

SMS Short Message Service. Allows messages of up to 160

characters to be sent and received via the network operator's

message center to a mobile phone.

**TBF** Temporary Block Flow.

TCP/IP Transmission Control Protocol/Internet Protocol.

TCP/IPv4 TCP/IP Version 4. Most widely implemented form of TCP/IP

today having a 4 byte address format such as

212.161.127.136.

TE Terminal Equipment. Generic term for GSM terminals such as

phones and Mobile Broadband Modules.

**TLS** Transport Layer Security. Used, for example, by Web

browsers

Tx Transmit.

**UICC** Universal Integrated Circuit Card.

**UMTS** Universal Mobile Telecommunications System. 3G network

technology using WCDMA methods.

**USIM** Universal SIM.

**VPN** Virtual Private Network.

WCDMA Wideband Code Division Multiple Access. A modulation

technique using a wide bandwidth. All terminals transmit in

the entire bandwidth and the signals from each are

differentiated via the use of unique codes assigned to each

transmission.



**WEEE** 

Waste Electrical and Electronic Equipment Directive.

**WHQL** 

Windows Hardware Quality Labs. A Microsoft test and approval process. The Device Drivers for Ericsson Mobile Broadband Modules are signed by WHQL so that the Windows operating system does not warn the user of unknown or untested software.