

## PHOTOGRAPHS OF THE TEST CONFIGURATION

CONDUCTED EMISSION TEST

**MODE A**





### MODE B



# RADIATED EMISSION TEST

## MODE A

<Frequency Range 30MHz ~ 1GHz>





<Frequency Range above 1GHz>



## RADIATED EMISSION TEST

### MODE B

<Frequency Range 30MHz ~ 1GHz>



<Frequency Range above 1GHz>

