9. PHOTOGRAPHS

9.1. Photos of Conducted Disturbance Measurement




FRONT VIEW OF CONDUCTED MEASUREMENT




BACK VIEW OF CONDUCTED MEASUREMENT

9.2. Photos of Radiated Measurement at Semi-Anechoic Chamber

9.2.1. Frequency Below 1GHz



FRONT VIEW OF RADIATED MEASUREMENT



BACK VIEW OF RADIATED MEASUREMENT

9.2.2. Frequency Above 1GHz




FRONT VIEW OF RADIATED MEASUREMENT



BACK VIEW OF RADIATED MEASUREMENT

9.3. Photo of Section RF Conducted Measurement



9.4. Photo of Maximum Peak Output Measurement

For 802.11b/802.11g/802.11n-HT20 Only

