
10.PHOTOGRAPHS

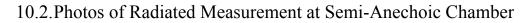
10.1.Photos of Conducted Disturbance Measurement



FRONT VIEW OF CONDUCTED MEASUREMENT



BACK VIEW OF CONDUCTED MEASUREMENT




10.2.1. Frequency Below 1GHz



10.2.2. Frequency Above 1GHz





10.3.Photo of Section RF Conducted Measurement

10.4.Photo of Maximum Peak Output Measurement

For 802.11b/802.11g/802.11n-HT20 Only

