


# Test setup photos

- Module 1
- **-** 9 kHz **~** 30 MHz



- 30 MHz ~ 1 GHz





### - Conducted Emission




- Module 2
- 9 kHz ~ 30 MHz






### - 30 MHz ~ 1 GHz



### - Conducted Emission





- Module 1+2
- **-** 9 kHz **~** 30 MHz



### - 30 MHz ~ 1 GHz





## - Conducted Emission

