## **Appendix A. Test Photos**

Page No. : A1 of A7 FCC ID : VRSR61B200

## 1 Photographs of Conducted Emissions Test Configuration



**FRONT VIEW** 



**REAR VIEW** 

Page No. : A2 of A7 FCC ID : VRSR61B200




**SIDE VIEW** 


Page No. : A3 of A7 FCC ID : VRSR61B200

## 2 Photographs of Radiated Emissions Test Configuration

For radiated emissions 9kHz~30MHz



**FRONT VIEW** 




**REAR VIEW** 


Page No. : A4 of A7 FCC ID : VRSR61B200

For radiated emissions 30MHz~1GHz

Mode 1




**FRONT VIEW** 




**REAR VIEW** 

Page No. : A5 of A7 FCC ID : VRSR61B200

Mode 2




**FRONT VIEW** 




**REAR VIEW** 

Page No. : A6 of A7 FCC ID : VRSR61B200

For radiated emissions above 1GHz



**FRONT VIEW** 



**REAR VIEW** 

Page No. : A7 of A7 FCC ID : VRSR61B200